# CRYSTAL LAKE PARK DISTRICT BOARD OF COMMISSIONERS EXPLORE | PLAY | EXPERIENCE

#### PUBLIC MEETING NOTICE

Decennial Committee on Local Government Efficiency Meeting February 1, 2024 | 5:30 pm Administrative Office

1 E. Crystal Lake Avenue, Crystal Lake, IL

#### **AGENDA - REVISED**

- Call to Order
- II. Roll Call
- III. Pledge of Allegiance
- IV. Approval of Agenda
- V. Approval of September 7, 2023 Decennial Committee Meeting Minutes
- VI. Matters from the Public
- VII. Review of the Report Draft to Date
- VIII. Public Feedback from those in attendance
- IX. Next Meeting June 6, 2024 to review/approve Final Report
- X. Adjourn

\*The public comment portion of the meeting occurs at the time set forth on the meeting agenda. The public comment period is intended to provide an opportunity for individuals to comment on matters related to the Park District. Speakers are limited to three (3) minutes per person during the public comment portion of the meeting, unless extended by the Board at its discretion. The total amount of time allocated for public comments at a particular meeting is 30 minutes unless determined otherwise by the Presiding Officer.

ADA: In compliance with the Americans with Disabilities Act this and all other meetings of the Crystal Lake District are located in facilities that are physically accessible to those who have disabilities. If additional reasonable accommodations are needed for persons who qualify under the Act as having a "disability", please contact the Park District during normal business hours at 815-459-0680 at least 48 hours prior to any meeting so that such accommodations can be provided.



#### Decennial Committee on Local Government Efficiency Meeting Minutes 09.07.23

Commissioner Anderson called the meeting to order at 6:00pm

Present: Commissioners Cathy Cagle, Micheal Jacobson, Sarah Michehl, Executive Director Jason Herbster, Attorney Scott Puman, Recording Secretary, Anne Sandor, Committee Member John Pletz

Absent: Commissioners Jason Heisler, Karen Johnson, Linda Matthias, Committee Member Debbie Gallagher

Matters from the Public: None.

Commissioner Anderson explained that the duties of the Decennial Committee is to study government's unit statutes, ordinances, park district codes, and intergovernmental agreements. The Committee will conduct three public meetings and prepare a report for the County with recommendations of increased accountability and efficiency. The IAPD has provided a template for the Park District's report. He stated that the District could prepare a report without using this template.

John Pletz noted he has been in contact with all of the townships. He stated that the Algonquin Township may have space for the District to utilize and that the other townships and the YMCA may also have something to offer the Park District.

Mr. Pletz suggested the District use the IAPD format and add an executive summary with bullet points. He asked if the district had intergovernmental agreements. Herbster noted the District has IGA's with the Crystal Lake School Districts and the City of Crystal Lake. Mr. Pletz's additional suggestions included working with the State Legislators to keep costs down on background checks, and with the newspaper on publication costs. Mr. Pletz said he did have a list of suggestions for the board to consider but did not bring it to the meeting. Commissioner Anderson requested that John Pletz forward his suggestions to staff.

Commissioner Cagle suggested the use of townships and other agencies for emergency shelters.

Commissioner Anderson asked if the Park District should be consolidating with other agencies, and if it would be more efficient to consolidate with the Village or Township. Commissioner Cagle suggested contacting the Village of Lakewood and the townships in regard to programming space. Commissioner Anderson questioned how this would provide more efficiency. Commissioner Cagle answered that the use of other agency's space could provide more activities and programs for the community without building a center.

Executive Director Herbster suggested there may be space to utilize at the township garages for Park Maintenance use. Attorney Puma noted there is additional open space at the Algonquin Township. The Park Board was interested in general agreements and shared space.

Commissioner Anderson questioned consolidating with the Villages and Cities and dissolving the Park District. Executive Director Jason Herbster noted that it is common where the Village and City have recreation departments.

Commissioner Anderson noted that is possible to streamline the administration for all agencies. Executive Director Herbster added that there are potentially more budget cuts to a Recreation Department and Natural Resources if they are part of a City or Village.

Commissioner Michehl stated that it is important to address the consolidation, but we all do realize the importance of a Park District. Executive Director Herbster noted that Park District system in Illinois is unique. Commissioner Jacobson noted a possibility of consolidating the Park Police with the City Police. Executive Director Herbster noted that if the Park Police Department was disbanded, the City would consider the Park District as another customer. The Committee discussed consolidating with the conservation district.

Commissioner Michehl requested addressing the consolidation and the Board express there thoughts at the next meeting.

A draft report using the IAPD template will be prepared and reviewed at the next Decennial Committee meeting scheduled on February 1, 2024, at 5:30pm

Commissioner Anderson adjourned the meeting at 6:32pm.

Approved:	President	Attest:	Secretary	



#### **MEMORANDUM**

DATE:

January 22, 2024

TO:

**Decennial Committee on Local Government Efficiency** 

FROM:

Jason Herbster – Executive Director

SUBJECT:

Report Draft

Attached is a draft of the efficiency report to be submitted to the County to comply with the Decennial Committees on Local Government Efficiency Act. Please review for discussion at the February 1, 2024, meeting. If you have additional thoughts and ideas to be considered for inclusion in the report, please bring those to the meeting as well.

Serving the Residents of Crystal Lake and Lakewood

## EFFICIENCY REPORT FOR THE CRYSTAL LAKE PARK DISTRICT



#### I. Purpose

The Crystal Lake Park District ("Park District") formed its Committee on Local Government Efficiency (the "Committee") on May 18, 2023, to study efficiencies and report recommendations regarding those efficiencies and increased accountability pursuant to 50 ILCS 70/1, et seq.

#### II. Committee Membership

The Committee consisted of the following individuals:

Eric Anderson, Committee Chair

Cathy Cagle, Commissioner

Jason Heisler, Commissioner

Sarah Michehl, Commissioner

Michael Jacobson, Commissioner

Karen Johnson, Commissioner

Linda Matthias, Commissioner

Debbie Gallagher, Resident Member

John Pletz, Resident Member

Jason Herbster, Executive Director

#### III. Committee Meetings

The Committee met as follows:

Meeting Date	Meeting Time and Place
September 7, 2023	6:00pm 1 E. Crystal Lake Avenue, Crystal Lake
February 1, 2024	6:00pm 1 E. Crystal Lake Avenue, Crystal Lake
June 6, 2024	6:00pm 1 E. Crystal Lake Avenue, Crystal Lake
August 1, 2024	6:00pm 1 E. Crystal Lake Avenue, Crystal Lake

Minutes of these meetings are available on the Park District's website or upon request at the Park District's administrative office.

### IV.General Overview of Governing Statutes, Ordinances, Rules, Procedures, Powers, Jurisdiction

The Park District was established by a referendum initiated and approved by the voters of the Park District in 1921. All Illinois Park Districts, including the Crystal Lake Park District, are governed by the Park District Code, 70 ILCS 1205/1 et seq.

Having a separate and distinct taxing body for parks, recreation, and conservation within the local community, which operates apart from general purpose governments, is extremely beneficial to the community for many reasons, as detailed further in this report.

- **Elected, non-partisan, non-compensated board**. The Park District is governed by a board of seven commissioners. Commissioners must reside within the boundaries of the Park District and are elected at the Consolidated Election in odd-numbered years. Pursuant to state law, commissioners are non-partisan and serve without compensation.
- Accessible and focused representation. Having a dedicated board to
  oversee these essential facilities, programs, and services provides the
  community with increased access to their elected representatives and allows
  those elected representatives to remain focused solely on those facilities,
  programs, and services. This is contrasted with general purpose governments
  where elected representatives are responsible for broad oversight on a wide
  range of issues. This special purpose benefit is particularly advantageous
  when it comes to budget and finance oversight.
- Increased transparency. Having a dedicated unit of local government to provide park and recreation services also improves the relationship between the Park District and its residents because of the transparency and openness related to the board and Park District operations. Having detailed agenda and action items allows taxpayers to be better informed about the inner workings of their local government. When individual units of government are responsible for providing specified services like Park Districts, transparency is increased because action items and budget procedures are more detailed. Additionally, these items and budgetary decisions are subject to more scrutiny by locally elected officials than is the case with larger, multi-purpose governments with a multitude of departments.
- Protection of revenues. Because the Park District is a separate unit of local government, the revenues it generates can only be used for Park District

purposes. This assurance is contrasted with general purpose governments like cities, villages, and counties that provide a multitude of services such as fire, police, public works, economic development, etc., where revenues that are generated specifically for parks and recreation can be expended on these other services with limited, if any, input from voters.

- Protection of assets. Public parks and other real property owned by the Park
  District is held in trust for the residents of the Park District, and, subject to very
  limited exceptions, can only be sold or transferred if residents approve of the
  sale or transfer by a referendum. This is contrasted with general purpose units
  of government, which have authority to sell or dispose of property by a vote
  of the governing board.
- Providing the Community More with Less. The Park District does more with much fewer funding options. Unlike other units of local government that receive direct state funding, and income, sales, use, hotel/motel, motor fuel and other numerous taxes, the Park District's only tax revenues come from a modest portion of a resident's overall property tax bill. In fact, despite its limited funding options, the Park District share is only 5% of the local tax bill.

As part of good governance and implementing best practices in the management of day-to-day operations, the Park District has also adopted the following ordinances, rules, policies, and procedures:

- Park District Policy Manual
- Park Board General Practices Manual
- Park District Ordinance Manual
- Employee Policy Manual
- Safety Manual
- Strategic Plan 2017-2022
- Comprehensive Master Plan 2023-2028
- Popular Annual Financial Report
- ADA Transition Plan
- Urban Forest Management Plan 2020
- District Wide Tree Inventory

#### V. List of Shared Services and Partnerships

The Park District works diligently to provide the best possible programs, services, and facilities to our community at the least possible cost. One of the many ways the Park District achieves this goal is by partnering with neighboring Park Districts, school districts, other units of local government within or near the community, the State, non-profit organizations, and for-profit corporations. Below is a comprehensive list of the current partnerships, agreements, and other relationships that assist the Park District's mission of delivering the best possible services at the least possible cost to our community.

#### 1. Membership in SRA

The Park District is part of the Northern Illinois Special Recreation Association ("NISRA"). Special recreation associations are a form of intergovernmental cooperation among units of local government that are authorized under the Illinois Constitution, the Intergovernmental Cooperation Act, the Park District Code, and the Municipal Code. Their formation is rooted in a fundamental belief and recognition that "Recreation is for Everyone." They are shining examples of local government efficiency.

By partnering together, local communities are able to effectively and efficiently deliver more successful program opportunities to community members who have special needs. Furthermore, by participating in the NISRA, the Park District networks with twelve other local governments to provide many more program opportunities for our community members who have special needs and offers a choice between participating in the NISRA's programs or in programs that are provided by the Park District.

The Park District and the NISRA also achieve efficiency by utilizing existing facilities that are owned and operated by the SRA's members, including the Park District. Utilizing these existing facilities allows the NISRA to deliver services to its member communities at a lower cost. Currently, the Park District provides the NISRA access to the following facilities for their program offerings:

- Main Beach
- West Beach
- Oakwood's Lodge
- Grand Oaks Recreation Center
- Woodscreek Building

- Rotary Building
- Lippold Park
- Spoerl Park Building

The NISRA also provides the support needed for participants with special needs who choose to register for the Park District programs or inclusive programming. When asked to, the NISRA collects information on the registered participant and determines what support is needed for that participant to be successful in this inclusive setting or the Park District program. This could include additional training of the supervisory staff, additional support staff, the use of adaptive equipment, behavior management, and/or other measures that will assist in the successful participation of this individual in the Park District program. Although success may not look the same for everyone, the NISRA works with the Park District's staff to ensure the best possible results for all the participants in the program. The Park District's cost of providing these services would be much greater without its participation and partnership in the NISRA.

In 2022, the NISRA successfully served 202 individual residents resulting in 1343 registrations. The NISRA also helped support 73 participants in inclusive programs that were provided by the Crystal Lake Park District.

The Park District is immensely proud of the ongoing collaboration with NISRA. By working cooperatively with other local governments, not only are we better able to collectively serve all citizens within our communities, including persons with disabilities, but we are able to do so in the most efficient and effective manner possible.

### 2. Other intergovernmental agreements with other Park Districts, forest preserve districts, conservation districts, or municipal recreation agencies

- Intergovernmental agreement for Joint Use of Facilities By and Between the Crystal Lake Park District and Village of Lake in The Hills
- Senior/Active Adult Programming intergovernmental agreements with Cary Park District, Lake in the Hills, Barrington Park District, City of McHenry

#### 3. Intergovernmental agreements with other units of local government

- School District 47 Facility/Park Intergovernmental Use Agreement
- High School District 155 Facility/Park Intergovernmental Use Agreement
- City of Crystal Lake Police / Crystal Lake Park District Park Police Mutual Aid Intergovernmental Agreement

- McHenry County Sheriff's Department / Crystal Lake Park District Park Police Mutual Aid Intergovernmental Agreement
- Village of Lakewood / Crystal Lake Park District Park Police Mutual Aid Intergovernmental Agreement
- Village of Cary / Crystal Lake Park District Park Police Mutual Aid Intergovernmental Agreement
- City of Crystal Lake Wavier of City Permit Fees for the Crystal Lake Park District Intergovernmental Agreement
- School District 47 Before and After School Extended Time (ET) Program

#### 4. Intergovernmental agreements with the State of Illinois

- Sourcewell Joint Purchase
- Illinois State Vehicle Bid

### 5. Partnerships or agreements with athletic or similar affiliate organizations that operate sports or other leagues

- Crystal Lake Soccer Federation
- Crystal Lake Little League Baseball
- Crystal Lake Baseball
- Crystal Lake Babe Ruth Baseball
- Phenom Illinois Travel Baseball
- McHenry County Youth Sports Association
- Crystal Lake Girls Fast Pitch Softball
- Crush Tidal Waves Competitive Fast Pitch Softball
- Crystal Lake Raiders Football
- Crystal Lake Rowing Club
- Crystal Lake Water Ski Association
- Crystal Lake Blackhawks Youth Lacrosse

- Crystal Lake Community Band
- Voices in Harmony

#### 6. Partnerships or other interrelationships with non-profits

- The Crystal Lake Park District has relationships with many non-profits who
  have fundraisers or events on Park District grounds, but the Park District
  only receives the rental fee from them and not any of the fundraising
  dollars.
- Boy Scouts of America
- Girl Scouts USA
- Crystal Lake Historical Society
- Green Gate Garden Club
- University of Illinois Extension Master Gardener Program

#### 7. Partnerships with for profit organizations

- Sponsorship agreements with numerous local businesses
- Stryker has led an afternoon of STEM experiments with our summer camp participants

### 8. Informal cooperation with other units of local government which save taxpayer dollars by eliminating redundancy

- Use of City of Crystal Lake fueling station by Crystal Lake Park District and NISRA
- City of Crystal Lake shared snow salt with Crystal Lake Park District
- City of Crystal Lake and Crystal Lake Park District share unique equipment to eliminate both agencies having to own or rent
- Cooperative Senior Holiday Party with Village of Lake in the Hills and Cary Park District
- Joint youth programming with Dundee Township Park District, Huntley Park District, and Village of Lake in the Hills
- Crystyal Lake Park District / Crystal Lake Library free concert program

- Cooperative environmental efforts with the Mayors Monarch Pledge and the Environmental Defenders of McHenry County
- Hosting Northern Illinois Food Bank free summer lunch program
- NAMI has provided training to summertime cap staff
- Representatives from the library and fire department have participated in education at Barlina preschool

#### VI. Other Examples of Efficient Operations

**Use of volunteers.** One way in which the Park District reduces the burden on taxpayers is through the use of volunteers. Last year, 534 individuals volunteered 1200 hours of service to the Park District.

**Youth employment.** The Park District is a major employer of youth in the community. Last year, the Park District employed over 275 youth. Not only is this an efficient way to deliver services, but youth employment serves as a valuable training tool for the future workforce.

**Joint purchasing** (if not listed above). The Park District participates in joint purchasing cooperatives pursuant to the Governmental Joint Purchasing Act (30 ILCS 525/0.01 et seq.) thereby saving taxpayer dollars through economies of scale. These include:

- Sourcewell Joint Purchase
- Omni

**Crystal Lake Parks Initiative Foundation**. Last year, the Foundation raised \$27,693.16 in private donations, which helped alleviate the burden on taxpayers. The Foundation fundraising efforts are intended to help subsidize projects and provide scholarships for some program participants.

- Generating funds to support the installation of an outdoor ball hockey rink
- Generating funds to support the Park District scholarship program

**Collaboration with other Park Districts on best practices.** Because Park Districts are not in competition with one another, they are more willing than the private sector to share best practices. These best practices help to avoid unnecessary costs and deliver services more effectively and efficiently.

Reliance on Non-Tax Revenue. Unlike most local governments that rely on a wide range of sales, use, and income taxes, the Park District is not permitted to assess these types of taxes. Additionally, although the Park District is an economic engine for the community and generates much revenue for the state and our community in the form of hotel/motel, sales, and motor fuel taxes, our Park District does not receive any of these revenues. Also, unlike Illinois cities, villages, counties, and school districts that received billions of dollars in direct financial assistance from the Coronavirus Aid, Relief, and Economic Security (CARES) Act and the American Rescue Plan Act (ARPA), our Park District did not receive any such direct federal aid. Our Park District also does not receive state funding under the Local Government Distributive Fund (LGDF) or General State

Aid (GSA) that these same cities, villages, counties, and school districts receive through the State budget.

Instead, the Park District provides all of the programs, facilities, and services to the community with a very modest amount of property taxes and from **non-tax sources** such as memberships, program registrations, and other user fees as well as private donations and grants.

#### VII. Transparency to the Community

The following information about the Park District may be obtained by citizens in the location listed.

#### **Document**

#### Location(s) Available

(website, administrative offices, county clerk, state website, etc.)

				orare measure, eren,
•	Annual tax levy	Website, Administ	ration	Office, County Clerk
•	Annual budget and app	oropriation ordinan	се	Website, Admin Office
•	Agenda and minutes		Webs	site, Administration Office
•	Board Meeting Packets		Web:	site, Administration Office
•	Popular annual finance	report (PAFR)		Administration Office
•	Annual audit		Web	site, Administration Office
•	Statement of Receipts of	and Disbursements	Adm	inistration Office
•	Comprehensive Master	Plan	Web	site, Administration Office
•	Capital improvement p	lan		Administrative Office
•	ADA transition plan		Web	site, Administration Office
•	Newsletters		Web	site, Administration Office
•	Seasonal Activity Guide	es	Web	site, Administration Office
•	Project Updates		Web	site, Administration Office

The Park District offers residents many opportunities to provide feedback. These include:

- The board of commissioners meets twice each month. Residents may provide public comment at every meeting.
- The Park District's annual Budget and Appropriation Ordinance is available in tentative form at least 30 days prior to its adoption at an open meeting of the Park District board. Additionally, at least one public

hearing is held prior to final action, and notice of the hearing is published in the newspaper at least one week prior to the hearing.

- The Park District's annual property tax levy is approved at an open meeting of the Park District board in accordance with the Open Meetings Act. The Park District follows all public notice and hearing requirements under the Truth in Taxation Law prior to the adoption of this annual tax levy. The Park District's annual levy is also subject to the limitations of the Property Tax Extension Limitation Law.
- Residents may contact or request information from the Park District by phone at (815) 459-0680 or email at https://www.crystallakeparks.org/contact-us
- Statistically Valid Community Survey 2022
- On-line/Social Media surveys to obtain feedback on playground replacements
- Seasonal Program Surveys
- Playground replacement community input meetings
  - o Kamajima Park
  - Brighton Oaks Park
  - o Lapins Park
  - Della Street Park
- Haligus Park Development Input meetings
- Barling Barn Demolition/Plans Community Input Meetings

#### VII. District Awards and Recognition

The District's achievements have been recognized in numerous ways.

- 2022 Environmental Defenders of McHenry County Government Award
- Government Finance Officers Association of the United States and Canada (GFOA) Certificate of Achievement for Excellence in Financial Reporting
- Crystal Lake Chamber of Commerce Pride in Crystal Lake Award recipient
- Commissioner Debbie Gallagher Community Women of Distinction Award
- Park Board Boot Camp Orientation Program
- McHenry County Best of the Best Recognition Trails, Parks, Beaches
- Crystal Lake Park District Board Self Evaluation Training

#### VIII. Benefits and Services

The Park District serves the entire community from the youngest child to the oldest adult and all ages in between. It does so in a variety of ways.

#### 1. Facilities

The Park District offered the following facilities to the community last year:

- Grand Oaks Recreation Center
- Barlina House Preschool
- The Racket Club
- Woodscreek Activity Building
- Lippold Park Family Golf Center
- Main Beach Boat House
- Main Beach Pavilion
- Nature Center
- Oakwoods Lodge
- Rotary Building
- Spoerl Park Building
- West Beach Building
- Active Adult Facility at Grand Oaks
- Main Beach Boat Launch
- West Beach Boat Launch
- Acorn Alley Splash Pad
- Woodscreek Splash Pad
- Hill Farm Garden Plots
- Della Street Park

- Asbury Park
- Brighton Oaks Park
- Canterbury Park
- Hampton Park
- Kamijima Park
- Knaack Park
- Ladd Park
- Lapins Park
- Johns Park
- Seminary Park
- Sterling Meadows Park
- Woodland Estates Park
- Wyndwood Park
- Feinberg Park
- Fetzner Park
- Four Colonies Park
- Indian Prairie Park
- Bird Park
- Main Beach Park
- Spoerl Park
- Lippold Park
- Veteran Acres Park
- Woodscreek Park
- Butternut Preserve

- Cress Creek
- Oak Hollow Park
- Prairie Ridge Conservation Area
- Shamrock Hills
- Sterne's Woods
- Willows Edge Park
- Winding Creek Park
- Wingate Prairie Nature Preserve
- Haligus Park
- Sunset Meadows Park
- Veteran Acres Trails
- Sterne's Woods Trails
- Lippold Park Trails
- Fetzner Park Trails
- Colonel Palmer House

#### 2. Programs

The Park District offered the following programs last year. Registration numbers are also provided.

See addendum 1

#### 3. Additional Services

The Park District provided the following additional services to the community.

- Family Special Events (Touch a Truck, Luminaria Walk, Flannel Fest, Puzzle Palooza, Snow What Let's Putt)
- Adult Special Events (Friday the 13th Event, Caddyshack Event, Galentine's Day Brunch, Snow Bord Softball Tournament)

 Firewood Sale, Free Mulch, Seaweed Harvesting, Christmas Tree Recycling, Holiday Light Recycling

#### 4. Other Benefits

While the Park District is a special purpose district, its impact on the community is multi-faceted and far reaching. For example, the Park District's parks, recreational programming, and other opportunities improve the community's overall physical and mental health and wellness, thereby reducing health care costs. Before and after school and summer programs offer safe, convenient, and affordable childcare options for working families during critical times when school is not in session. These opportunities also help reduce juvenile crime. The Park District's open space and trees help improve air and water quality and mitigate flooding. The Park District is a core part of the community infrastructure that creates a sense of community by bringing people together in numerous ways.

## IX. Recommendations for Increased Accountability and Efficiency

#### 1. Intergovernmental Fees and Charges

One opportunity for efficiency would be the elimination of fees and charges assessed by other units of government. By way of example, below are amounts that other units of local government charge the Park District even though the Park District's taxpayers are also taxpayers of these other units of local government. Such fees and charges, and the bureaucracy that accompanies them, inhibit the Park District's ability to deliver programs, facilities, and services at the least possible cost.

- Annual State and Local Liquor Licenses \$1,487
- Elevator inspection fees \$612
- Water tap on fees -varies
- Illinois State Police Background Checks \$2,500 Annually
- IDNR State Boat Licenses for rental boats \$100

Other units of local government should recognize that intergovernmental fees often lead to inefficiency in the expenditure of taxpayer dollars through extra bureaucracy and administrative costs. In many cases, the unit of government assessing the fee ultimately benefits from the project or event, meaning it can recoup its costs through the extra sales tax or other revenue that will be generated. Where such fees are absolutely necessary, general purpose units of government should offset the fee by crediting the Park District for all benefits they will receive from a project, event, or property. For example, open space that is protected and maintained by the Park District helps mitigate stormwater management costs, so assessing stormwater management fees on the Park District not only leads to inefficiency, but it is also shortsighted.

Governmental units should be discouraged or prohibited from charging more than their out-of-pocket costs associated with the activities covered by a fee that is assessed to another unit of local government with the same taxpayers. Put another way, one unit of local government should not profit by taxing another. Eliminating local permit fees is a way to reduce administrative costs without impacting overall public revenue. Local government best serves the people when it cooperates and works together. Some communities recognize this and do not charge fees to other units. All communities should be

encouraged to follow that model to receive the best results for local taxpayers and to promote governmental efficiency.

#### 2. Inefficiency of Other Governments

The Park District is also negatively impacted by the inefficiency of the state and other units of local government.

- As the recipient of an OSLAD grant, the executed agreement was delayed in being returned to the Crystal Lake Park District as a result of an archaeological survey needing to be completed prior to the project beginning. The IDNR did not communicate that this was to take place prior to the executed agreement being returned. This resulted in the start of the project being pushed back, potentially not allowing the project to be completed on time and the forfeiture of the grant funds.
- As the recipient of a Museum Grant, the executed agreement was never sent back to the Crystal Lake Park District, delaying the start of the project. Because of the paperwork delay, the risk of not meeting the completion deadline was a concern that would result in the loss of a 100% grant. The result of this situation was that the delay was an oversight of the document sitting in someone's outbox. New staff and processes were to blame.

#### 3. Unfunded Mandates

Unfunded state mandates are another cost driver. While the Park District recognizes that there are benefits to some of these mandates, modifications could help alleviate some of the burden to the park district.

- a) Non-resident FOIA Requests. Last year, the Park District spent considerable staff time and legal fees to fulfill FOIA requests. Often the individuals/businesses submitting the FOIA requests are from outside of the Park District boundaries, and they appear to be serving a specific agenda, rather than assuring better local government.
  - Mowing Bid Results
  - All current employee/staff contact information
  - Sealcoat and Stripe Project Bid Results
  - Nature Center Interior Exhibits Project Contract
  - Roofing Project Bid Results

- Salary Range Information for Full and Part Time Staff
- Annual Payroll Request
- Costs of challenges to the release of public records
   All settlement agreements resolving any Freedom of Information Act (FOIA) lawsuits.
  - -All judgments or other court orders requiring you to pay attorney fees, costs, and/or civil penalties in any FOIA lawsuits.
  - -All invoices from law firms for work on any FOIA lawsuits or Public Access Counselor reviews, where the lawsuit or the PAC review was ultimately decided in favor of the requestor.
  - -All invoices from law firms for work on any FOIA lawsuits or Public --- Access Counselor reviews, where the lawsuit or the PAC review was ultimately decided in favor of the District.
  - -All claims made to an insurance company for coverage involving a FOIA action.
  - -All studies, reports, or other records calculating or referencing the cost of FOIA lawsuits or PAC reviews on an annual or other time-period basis.
- Electricity Contracts
- Electricity Bills
- Main Deck Replacement Project Bid Results
- Enterprise Resource Planning System, Third Party Community Development Provider, Payment Processing System
- Police/incident report for all arrests between 12/01/2023 and 12/31/2023 where the suspect was charged with resisting arrest, and/or assault on police officer.

Under current law, resident taxpayers end up footing the bill for these non-resident or commercial requests. In order to help alleviate the burden for these non-resident requests the law could be amended to: (1) add a requirement that non-residents identify/explain the purpose of the request for information; (2) add a time limit on how far back a non-resident can request information; (3) staff time and costs could be included in the amount that is reimbursable for non-resident and commercial requests; (4) move back the deadline for non-resident requests 10 business days so that the Park District does not have to delay services to its residents in order to comply with a non-resident request.

Sunshine laws are supposed to protect taxpayers by allowing them to shed light on any issue that is not exempt from FOIA. However, local government can be burdened by having to drop everything to rearrange priorities to meet FOIA deadlines, particularly if it has limited resources. Since local residents ultimately bear the expense of complying with FOIA, treating resident and non-resident requests differently would be justified.

b) Criminal Background Checks. All Park Districts are statutorily required to conduct criminal background checks on all employees pursuant to Section 8-23 of the Park District Code. The background checks must be done through the Illinois State Police (ISP). Last year, the Park District spent approximately \$2,500 for criminal background checks. The Park District does not recommend eliminating this mandate because it is necessary to ensure the safety and well-being of children and other Park District patrons. However, the State should explore ways in which it could improve the current system and make it less costly for Park Districts to comply with the law.

The mandate also raises the fundamental question as to why one layer of government is forced to charge its taxpayers to comply with a State mandate when the State made the determination to impose the mandate. Put another way, if the State has determined that criminal background checks are necessary for public safety, the State should assist with compliance.

The Park District recommends studying whether there can be a more efficient background check process implemented through the ISP to reduce the time and expense it takes for background checks. Another suggestion is for ISP to waive the fee for checks on minors or waive all fees for name checks. If there is a "hit" from a name check, the fee could be charged for the more costly fingerprint check. Since it is a state mandate, perhaps the fee structure for Park Districts should also be reviewed to determine whether the fee being charged exceeds the actual cost of doing the check and, if so, perhaps the ISP could consider reducing its cost to local governments.

c) Prevailing Wage. One way to reduce the burden on local government staff is to limit the prevailing wage requirement to larger capital contracts. This would free up tracking of the paperwork on small repairs and projects. One reason for creating a threshold requirement is the cost of the administrative burden relative to the cost of the actual project. For example, eliminating prevailing wage on smaller projects, e.g., those less than \$50,000, will result in more local bids and decrease the overall cost for these smaller public works projects.

d) Newspaper Publication. The newspaper is no longer the most effective way to provide notice. Websites are cheaper and reach more people. Permitting the Park District to post the information on its website in lieu of newspaper publications would reduce costs.

#### 4. Opportunities for Increased Transparency

As illustrated above, the Park District is very transparent in its operations. The following are opportunities for increased transparency:

- Pop up events in neighborhood parks that provide access to the Board and staff
- Board and staff availability at special events
- Board meetings televised via ZOOM
- Social media posts promoting meeting dates and times along with Board meeting packets
- State of the Community Booklet available at the annual State of the Community Luncheon event

Dated:	_[INSERT DATE FINAL REPORT APPROVED BY EFFICIENCY COMMITTEE]
Signed:	[CHAIR'S SIGNATURE]

#### **ADDENDUM 1**

## Admin Users

# 22-23 Bottom Line Report - Detail

Activity Bottom Line Report



Activity	Description	Year	Max Count	Enrolled	W'List	Total Fees	Discount	Amount Paid	Misc Amt	Inst Pay	Profit/Loss	Refunds
110405_01 110405_02	Trinity Parent and Tot Trinity Parent and Tot	2022	5 2 7	1 6 7	-0	148.00 888.00 <b>1,036.00</b>	0.00	148.00 888.00 1,036.00	0.00	0.00	148.00 888.00 1,036.00	0.00 148.00 <b>148.00</b>
110410_01 110410_02	CLGTC Tot Movemen CLGTC Tot Movemen	2022	5 2	909	<b>7</b> 00 <b>7</b>	914.00 0.00	0.00	914.00 0.00 <b>914.00</b>	0.00	0.00	914.00 0.00 <b>914.00</b>	0.00
110411_01 110411_02 110411_03	Hot Shots Sports Adul Hot Shots Sports Adul Hot Shots Sports Adul	2022 2022 2022	15 15 14	13 28	0000	730.00 965.00 365.00 <b>2,060.00</b>	0.00	730.00 965.00 365.00 <b>2,060.00</b>	0.00 0.00 0.00 0.00	0.00	730.00 965.00 365.00 <b>2,060.00</b>	130.00 0.00 130.00 <b>260.00</b>
110412_01 110412_02	Hot Shots Sports Adul Hot Shots Sports Adul	2022 2022	15 20 <b>35</b>	25 12 25 2	000	840.00 673.50 <b>1,513.50</b>	0.00	840.00 673.50 1,513.50	0.00	0.00	840.00 673.50 <b>1,513.50</b>	0.00 113.00 <b>113.00</b>
110413_01 110413_02	Hot Shots Sports Adul Hot Shots Sports Adul	2022	15 30	0 2 0	000	0.00 325.00 <b>325.00</b>	0.00	0.00 325.00 <b>325.00</b>	0.00	0.00	0.00 325.00 <b>325.00</b>	195.00 0.00 <b>195.00</b>
110414_01	Hot Shots Sports Adul	2022	15 15	9	0	397.50 <b>397.50</b>	0.00	397.50 <b>397.50</b>	0.00	0.00	397.50 <b>397.50</b>	32.50 <b>32.50</b>
110415_01 110415_02 110415_03 110415_04 110415_05	Hot Shots Sports Adul Hot Shots Sports Adul Hot Shots Sports Adul Hot Shots Sports Adul Hot Shots Sports Adul	2022 2022 2022 2022 2022 2022	20 15 15 15 15 15	15 8 8 8 9 9 9 9 9 9 9 9 9 9 9 9 9 9 9 9 9	000000	1,115.00 560.00 130.00 970.00 428.50 235.00 3,438.50	0.00	1,115.00 560.00 130.00 970.00 235.00 3,438.50	000000000000000000000000000000000000000	000000000000000000000000000000000000000	1,115.00 560.00 130.00 970.00 428.50 235.00 3,438.50	340.00 0.00 0.00 43.00 383.00
110705_01	Dance Mix	2022	12	12	<b>2</b>	848.00 848.00	0.00	848.00 <b>848.00</b>	0.00	0.00	848.00 <b>848.00</b>	208.00
110706_01 110706_02	Dance Divas Dance Divas	2022 2022	12 <b>24</b>	404	000	273.60 0.00 <b>273.60</b>	0.00	273.60 0.00 273.60	0.00	0.00	273.60 0.00 <b>273.60</b>	232.80 276.00 <b>508.80</b>
110708_01	Pre Ballet	2022	12 12	13		1,030.50 1,030.50	0.00	1,030.50	0.00	0.00	1,030.50	169.00 <b>169.00</b>
110711_01 110711_02	AcroDance Kids AcroDance Kids	2022	272	00	00	0.00	0.00	0.00	0.00	0.00	0.00	0.00

Refunds

0.00

576.00 **576.00** 

532.00 64.00 **596.00** 

0.00 235.00 **235.00** 

2,170.00 0.00 **2,170.00** 

1,570.00 160.00 1,730.00

0.0

0.00 22.00 132.00 0.00 154.00

66.00 0.00 233.00 0.00 299.00

## Admin Users

CRYSTAL LAKE PARK DISTRICT

# 22-23 Bottom Line Report - Detail

Activity Bottom Line Report

Profit/I ose	0.00	0.00	979.00 794.00 <b>1,773.00</b>	745.00 0.00 745.00	0.00	0.00	400.00	558.00 110.00 411.00 264.00	396.00 294.00 857.00 345.00
Inst Pav	0.00	0.00	0.00	0.00	0.00	0.00	0.00	0.00	0.00 0.00 0.00 0.00
Misc Amt	0.00	0.00	0.00	0.00	0.00	0.00	0.00	0.00	0.00
Amount Paid	0.00	0.00	979.00 794.00 <b>1,773.00</b>	745.00 0.00 <b>745.00</b>	0.00	0.00	400.00	558.00 110.00 411.00 264.00 1,343.00	396.00 294.00 857.00 345.00 1,892.00
Discount	0.00	0.00	0.00	0.00	0.00	0.00	0.00	0.00	0.00
Total Fees	0.00	0.00	979.00 794.00 <b>1,773.00</b>	745.00 0.00 <b>745.00</b>	0.00	0.00	400.00	558.00 110.00 411.00 264.00 1,343.00	396.00 294.00 857.00 345.00 1,892.00
W'List	0	0	7 0 7	000	т O <b>т</b>	000	0	00000	00000
Enrolled	0	0	10 23 23	၈ ဝ <b>ြ</b>	000	000	5 <b>2</b>	88 7 8 9 9 9 9 9 9 9 9 9 9 9 9 9 9 9 9 9	6 4 72 27
Max Count	24	12 12	10 20	10 10 20	12 12 <b>24</b>	12 12 <b>24</b>	12	2 2 2 2 <b>8</b>	24 27 2 8
Year		2022	2022	2022	2022	2022	2022	2022 2022 2022 2022	2022 2022 2022 2022
Description		Tap/Jazz	Itty Bitty Ballerina Itty Bitty Ballerina	Dance With Me (Pare Dance With Me (Pare	Pre Ballet∕Tap Pre Ballet∕Tap	Ballet/Tap Ballet/Tap	Ballet	Tot Rock Tot Rock Tot Rock Tot Rock	Kid Rock Kid Rock Kid Rock
Activity		110713_01	110721_01 110721_02	110725_01 110725_02	110740_01 110740_02	110741_01 110741_02	110742_01	110871_01 110871_02 110871_03 110871_04	110872_01 110872_02 110872_03 110872_04

0.00 132.00 **132.00** 

132.00 0.00 **132.00** 

0.00

0.00

132.00 0.00 **132.00** 

0.00

132.00 0.00 132.00

000

222

2022

Kid Rock III with pare Kid Rock III with pare

110874\_01 110874\_02

0.0 1.00 1.00 1.00

213.00 0.00 **213.00** 

000

0.00

213.00 0.00 **213.00** 

0.00

213.00 0.00 **213.00** 

000

m 0 m

222

2022 2022

Kid Rock II without pa Kid Rock II without pa

110873\_01 110873\_02

## Admin Users

# 22-23 Bottom Line Report - Detail

Activity Bottom Line Report

Refunds	48.00 <b>48.00</b>	48.00 64.00 24.00 <b>136.00</b>	24.00 96.00 32.00 32.00 184.00	0.00 100.00 50.00 0.00	55.00 110.00 0.00 0.00 55.00 110.00 55.00 55.00 440.00	0.00 856.00 0.00 <b>856.00</b>	462.00 0.00 55.00 55.00 0.00 275.00 55.00
<b>Profit/Loss</b>	0.00	0.00 0.00 64.00 <b>64.00</b>	68.00 0.00 12.00 0.00 <b>80.00</b>	410.00 265.00 260.00 390.00 1,325.00	308.00 110.00 649.00 913.00 143.00 946.00 836.00 88.00 495.00	1,353.00 1,714.00 1,764.00 <b>4,831.00</b>	2,002.00 550.00 561.00 1,045.00 148.00 1,232.00 880.00
Inst Pay	0.00	0.00	0.00	0.00	000000000000000000000000000000000000000	0.00	0.00
Misc Amt	0.00	0.00	0.00	0.00	0.0000000000000000000000000000000000000	0.00	0.0000000000000000000000000000000000000
Amount Paid	0.00	0.00 0.00 64.00	68.00 0.00 12.00 0.00 <b>80.00</b>	410.00 265.00 260.00 390.00 1,325.00	308.00 110.00 649.00 913.00 143.00 946.00 836.00 88.00 495.00	1,353.00 1,714.00 1,764.00 <b>4,831.00</b>	2,002.00 550.00 561.00 1,045.00 11,032.00 1,232.00 880.00
Discount	0.00	0.00	0.00	0.00	00.00	0.00	000000000000000000000000000000000000000
Total Fees	0.00	0.00 0.00 64.00 <b>64.00</b>	68.00 0.00 12.00 0.00	410.00 265.00 260.00 390.00 <b>1,325.00</b>	308.00 110.00 649.00 913.00 143.00 946.00 836.00 88.00 495.00	1,353.00 1,714.00 1,764.00 4,831.00	2,002.00 550.00 561.00 1,045.00 110.00 748.00 1,232.00 880.00
W'List	00	0000	0000	- 0 0 - <mark>2</mark>	00000000	-00-	0000000
Enrolled	0	0044	20 - 0 0 <b>9</b>	15 10 15 <b>50</b>	≈ + r ∞ + r 0 4	15 12 <b>4</b>	18 10 10 10 10
Max Count	15	15 15 <b>8</b>	15 15 15 00	15 15 15 60	e + r α α + r α θ	15 15 <b>5</b>	18 5 10 10 7
Year	2022	2022 2022 2022	2022 2022 2022 2022 2022	2022 2022 2022 2022	2022 2022 2022 2022 2022 2022 2022 202	2022 2022 2022	2022 2022 2022 2022 2022 2022 2022 202
Description	Acorn Painting	Summer Sensory Fun Summer Sensory Fun Summer Sensory Fun	Fall Sensory Fun! Fall Sensory Fun! Fall Sensory Fun! Fall Sensory Fun!	Paint Nite: Beginner S Paint Nite: Beginner Paint Nite: Beginner Paint Nite: Beginner	West Girls Basketball South Girls Basketball North Girls Basketball Husmann Girls Baske Canterbury Girls Bask Woods Creek Girls B Indian Prairie Girls Ba Glacier Ridge Girls B Coventry Girls Basket	Hot Shots Total Sport Hot Shots Total Sport Hot Shots Total Sport	West Girls Basketball South Girls Basketball North Girls Basketball Husmann Girls Baske Canterbury Girls Bask Woods Creek Girls B Indian Prairie Girls Ba Glacier Ridge Girls B
Activity	112308_01	112309_01 112309_02 112309_03	112310_01 112310_02 112310_03 112310_04	120313_01 120313_02 120313_03 120313_04	120326_01 120326_02 120326_03 120326_04 120326_05 120326_06 120326_07 120326_07	120400_01 120400_02 120400_03	120401 01 120401 03 120401 03 120401 04 120401 05 120401 06 120401 07



## Admin Users

CRYSTAL LAKE PARK DISTRICT

# 22-23 Bottom Line Report - Detail

Activity Bottom Line Report

Activity	Description	Year	Max Count	Furolled	W'l ist	Total Face	Discount	Amount Baid	Mine A	4 1		
						2001	Discoult	AIIIOUIII FAIG	MISC AILL	inst Pay	Profit/Loss	Ketunds
	Coventry Girls Basket	2022	6	6	0	1,023.00	0.00	1.023.00	00.00	00.0	1 023 00	0
120401_10	4th-6th Grade Girls B	2022	9	0	0	0.00	0.00	0.00	00.0	000	00.0	286.00
			78	72	0	8,151.00	0.00	8,151.00	0.00	0.00	8,151.00	1,188.00
120404 01	EVP Volleyhall Skills	2002	<b>V</b> C	u	c	10.000	d					
120404_02	EVP Volleyball Skills	2022	<b>†</b> 7 c	o	0	208.72	0.00	569.25	0.00	0.00	569.25	247.50
120404 02	EVE Volleyball Okills	2022	4 6	2 ₹	<b>)</b>	1,080.00	0.00	1,080.00	0.00	0.00	1,080.00	0.00
120404 03	LAYALLA HALL SKILLS	2022	24	4	0	426.00	0.00	426.00	0.00	0.00	426.00	99.00
120404 04	Jr Volleyball Skills &	7077	24	2	0	495.00	0.00	495.00	0.00	0.00	495.00	0.00
120404 05	Jr Volleyball Skills &	2022	24	თ	0	713.75	00.0	713.75	00.00	0.00	713.75	870.50
120404_06	Jr Volleyball Skills &	2022	24	18	0	1,847.25	0.00	1.847.25	00.0	000	1 847 25	169.50
			144	52	0	5,131.25	00.00	5,131.25	00.0	0.00	5,131.25	1,386.50
120408 01	EVP Winter Volleyball	2022	24	c	c		0	o o	0	(		
120408_02	EVP Winter Velleybell	2022	1 7	1 C	<b>O</b>	0.00	0.00	0.00	0.00	0.00	0.00	99.00
120400 02	EVE Willer Volleyball	7707	47.0	_ 1	0 (	783.00	0.00	783.00	0.00	0.00	783.00	0.00
120400	EVE Willier Volleyball	2022	24	_ (	0	753.00	0.00	753.00	0.00	0.00	753.00	456.00
120400 04	EVP WINTER VOILEYDAIL	7077	24	9	0	624.00	0.00	624.00	0.00	0.00	624.00	198.00
			96	20	0	2,160.00	00.00	2,160.00	00.0	0.00	2,160.00	753.00
120409 01	Wot Shots Ir Ninia W	2002	4	,	c	000	0			,	9 9	
120409_02	Hot Shote Ir Ninja W	2022	5 4	= '	<b>)</b>	913.00	0.00	913.00	0.00	0.00	913.00	0.00
20-604021	not strots of. Infliga W	7707	2	ດ		419.00	0.00	419.00	0.00	0.00	419.00	150.00
			30	16	0	1,332.00	0.00	1,332.00	0.00	0.00	1,332.00	150.00
100410 04	Lot Oboto Sold toll		,	,	,	1						
120412 01	Hot Shots Sports Pee	7707	16	. 18	-	1,302.00	0.00	1,302.00	0.00	0.00	1,302.00	00.00
120412 02	Hot Shots Sports Pee	7077	16	<del>-</del> :	0	917.00	0.00	917.00	0.00	0.00	917.00	00.0
120412 03	Shots Sports	2022	16	14	0	980.00	0.00	980.00	0.00	0.00	980.00	42.00
120412 04	Hot Shots Sports Pee	2022	20	14	0	1,001.00	00.0	1,001.00	00.00	00.0	1 001 00	000
120412_05	Hot Shots Sports Pee	2022	20	0	0	00.0	0.00	0.00	000	000	00.0	
120412_06	Shots Sports	2022	20	10	0	763.00	00.00	763.00	000	000	763.00	0.00
120412_07	Hot Shots Sports Pee	2022	20	5	0	392.00	00.00	392.00	000	00.0	392.00	9
			128	72	-	5,355.00	00.0	5,355.00	0.00	0.00	5,355.00	133.00
120413 01	Hot Shots Sports Soc	2022	16	77	c	1 001 00	0	007	0			9
120413 02	Hot Shots Sports Soc	2022	16	<u>-</u>	o c	750.00	0.00	00.190,1	0.00	0.00	1,091.00	20.00
120413 03	Hot Shots Sports Soc	2023	9	4	o c	280.00	00.0	280.00	0.00	0.00	750.00	10.00
I			48	28		2,121.00	0.00	2,121.00	0.00	0.00	2.121.00	230.00
120414 01	Hot Shot Sports Pee	2022	15	c	C	0	0	o o	o o	0	(	
ı			15			00.0	00.00	0.00	0.00	0.00	00:00	210.00
			2	>	>	0.00	0.00	0.00	0.00	0.00	0.00	210.00
120415_01	Hot Shot Sports Jr. Fl	2022	15	16	0	1,231.50	0.00	1,231.50	0.00	00.0	1 231 50	0
			15	16	0	1,231.50	0.00	1,231.50	0.00	0.00	1,231.50	0.00
120416 01	Hot Shot Sports Gam	2022	15	σ	c	744.00	0	277	0	(	1	
1		1	2 :			/41.UU	0.00	/41.00	0.00	0.00	741.00	0.00

0.00

741.00

0.00

0.00

741.00 **741.00** 

0.00

741.00 **741.00** 

00

o o

15 7

### Report - Detail

22-23 Bottom Line Re	Activity Bottom Lin
PARK DISTRICT	

Activity	Description	Year	Max Count	Enrolled	W'List	Total Fees	Discount	Amount Paid	Misc Amt	Inst Pay	Profit/Loss	Refunds
120418_01 120418_02	Hot Shot Sports Mini Hot Shot Sports Mini	2022	15 20 <b>35</b>	11 11	000	483.00 772.50 <b>1,255.50</b>	0.00	483.00 772.50 <b>1,255.50</b>	0.00	0.00	483.00 772.50 <b>1,255.50</b>	0.00 583.00 <b>583.00</b>
120420_01 120420_02 120420_03 120420_04 120420_05 120420_06	Hot Shots Sports T-B Hot Shots Sports T-B Hot Shots Sports T-B Hot Shots Sports T-B Hot Shots Sports T-B	2022 2022 2022 2022 2022 2022	15 15 20 20 20	0 10 3 7	00000	0.00 359.00 751.00 350.00 210.00 490.00	0.00	0.00 359.00 751.00 350.00 210.00 490.00	00.000000000000000000000000000000000000	0.00	0.00 359.00 751.00 350.00 210.00 490.00	234.00 0.00 91.00 0.00 0.00 83.00
120421_01 120421_02	Hot Shots Sports Lil D Hot Shots Sports Lil D	2022	20 20 40	30 20 34 34	• • •	2,160.00 942.50 1,505.00 2,447.50	00.0 00.0 00.0	2,160.00 942.50 1,505.00 2,447.50	0.00	0.00 0.00 0.00	2,160.00 942.50 1,505.00 2,447.50	<b>408.00</b> 117.00 140.00 <b>257.00</b>
120422_01 120422_02	Hot Shots Sports Lil D Hot Shots Sports Lil D	2022	20 <b>6</b>	16 3 <b>5</b>	000	1,280.00 1,504.00 2,784.00	0.00	1,280.00 1,504.00 2,784.00	0.00	0.00	1,280.00 1,504.00 2,784.00	37.00 122.00 <b>159.00</b>
120424_01	Hot Shots Sports Tota	2022	15	<b>9</b>	00	472.00 <b>472.00</b>	00.00	472.00 <b>472.00</b>	0.00	0.00	472.00 472.00	216.00 <b>216.00</b>
120425_01	Hot Shots Sports and	2022	15	16	0	1,012.00 1,012.00	00.00	1,012.00 1,012.00	0.00	0.00	1,012.00	175.00 <b>175.00</b>
120426_01 120426_02	Trinity Jump Start Gy Trinity Jump Start Gy	2022 2022	0 2 4	7 7	000	1,469.00 1,123.00 2,592.00	0.00	1,469.00 1,123.00 2,592.00	00.00	0.00	1,469.00 1,123.00 2,592.00	0.00
120427_01 120427_02 120427_03 120427_04	Trinity Little Stars Trinity Little Stars Trinity Little Stars Trinity Little Stars	2022 2022 2022 2022 2022	⊕ ± ± ± ± ± ± ± ± ± ± ± ± ± ± ± ± ± ± ±	4 w w 4 <b>4</b>	00	592.00 446.00 532.00 636.00 <b>2,206.00</b>	0.00	592.00 446.00 532.00 636.00 <b>2,206.00</b>	0.00	0.00 0.00 0.00 0.00	592.00 446.00 532.00 636.00 <b>2,206.00</b>	0.00 0.00 0.00 0.00
120428_01 120428_02 120428_03 120428_04	Trinity Beginners Gy Trinity Beginners Gy Trinity Beginners Gy Trinity Beginners Gy	2022 2022 2022 2022	88 25 <b>18</b>	2 2 3 8 <b>3 5</b>	0+0+4	1,236.00 576.00 320.00 320.00 2,452.00	00000	1,236.00 576.00 320.00 320.00 2,452.00	0.00	0.00	1,236.00 576.00 320.00 320.00 <b>2,452.00</b>	280.00 0.00 0.00 192.00 <b>472.00</b>
120429_01 120429_02	Trinity Gymnastics Pa Trinity Gymnastics Pa	2022	လ လ	ന വ	00	522.00 922.00	0.00	522.00 922.00	0.00	0.00	522.00 922.00	0.00

# 22-23 Bottom Line Report - Detail



Activity	Description	Year	Max Count	Enrolled	W'List	Total Fees	Discount	Amount Paid	Misc Amt	Inst Pay	Profit/Loss	Refunds
120429_03 120429_04	Trinity Gymnastics Pa Trinity Gymnastics Pa	2022	5 20	7 5 20	0 0 0	1,218.00 1,026.00 <b>3,688.00</b>	0.00	1,218.00 1,026.00 3,688.00	0.00	0.00	1,218.00 1,026.00 3,688.00	0.00 0.00 <b>0.00</b>
120430_01 120430_02	Trinity Tumbling Trinity Tumbling	2022	5 2 10	4 4 🕸	000	696.00 696.00 <b>1,392.00</b>	0.00	696.00 696.00 <b>1,392.00</b>	0.00	0.00	696.00 696.00 <b>1,392.00</b>	0.00 348.00 <b>348.00</b>
120431_01 120431_02	Trinity Little Warriors Trinity Little Warriors	2022	2 9 7	7 22	000	340.00 828.00 <b>1,168.00</b>	0.00	340.00 828.00 <b>1,168.00</b>	0.00	0.00	340.00 828.00 <b>1,168.00</b>	592.00 0.00 <b>592.00</b>
120436_01	CLGTC Kindergym	2022	<b>က</b>	<b>2</b>	0	769.00	29.00	740.00	00.0	00.00	740.00	0.00
120604_02	iCook	2022	15 15	0	0	0.00	0.00	0.00	0.00	0.00	0.00	716.00 <b>716.00</b>
120702_01 120702_02	First Dance Ballroom First Dance Ballroom	2022	10 10 20	000	000	0.00	0.00	0.00	0.00	0.00	0.00	0.00
120704_01	Hip Hop II	2022	12	12	0	981.20 <b>981.20</b>	0.00	981.20 <b>981.20</b>	0.00	0.00	981.20	357.60 <b>357.60</b>
120705_01	Pre Pointe	2022	12	00	0	0.00	0.00	0.00	00.00	0.00	0.00	0.00
120707_01 120707_02 120707_03	AcroDance I AcroDance I AcroDance II	2022 2022 2022	<b>38</b>	0000	0000	0.00	0.00	0.00	0.00	0.00	0.00	0.00 0.00 0.00
120711_01	Ballet∕Tap	2022	12 12	0	0	0.00	0.00	0.00	0.00	0.00	0.00	0.00
120717_01	Broadway Kids	2022	12	0	00	0.00	0.00	0.00	0.00	0.00	0.00	0.00
120720_01	Pom Skill & Techniqu	2022	12	0	0	0.00	0.00	0.00	0.00	0.00	0.00	0.00
120722_01	Jazzy Hip Hop	2022	12 12	0	0	0.00	0.00	0.00	0.00	0.00	0.00	0.00

# 22-23 Bottom Line Report - Detail




Activity	Description	Year	Max Count	Enrolled	W'List	Total Fees	Discount	<b>Amount Paid</b>	Misc Amt	Inst Pay	Profit/Loss	Refunds
120727_01	Ballet/Lyrical	2022	12 12	0	0	0.00	0.00	0.00	0.00	0.00	0.00	0.00
120750_01	Performance Compan	2022	15 15	0	0	0.00	0.00	0.00	0.00	0.00	0.00	0.00
121001_01	Kids Yoga	2022	12 12	<b>2</b>	0	426.00 <b>426.00</b>	0.00	426.00 <b>426.00</b>	0.00	0.00	426.00 <b>426.00</b>	144.00 <b>144.00</b>
121230_01	Aladdin Jr.	2022	20 <b>20</b>	19	0	9,750.00	100.00	9,650.00	0.00	0.00	9,650.00	0.00
121701_03 121701_04	Chess Scholars Chess Scholars	2023 2023	6 <b>7</b>	6 12 18	-0-	612.00 1,224.00 1,836.00	0.00	612.00 1,224.00 1,836.00	0.00	0.00	612.00 1,224.00 <b>1,836.00</b>	0.00 1,224.00 <b>1,224.00</b>
121704_01	E-Sport Gaming Leag	2022		- -		13.00	0.00	13.00	0.00	0.00	13.00	0.00
121706_01 121706_02	Magic Class Magic Class	2023 2023	25 30 <b>55</b>	16 28 <b>44</b>	000	338.00 590.00 <b>928.00</b>	0.00	312.00 590.00 <b>902.00</b>	0.00	0.00	312.00 590.00 <b>902.00</b>	80.00 120.00 <b>200.00</b>
121707_01	Glitzy Girtz: Get Pam	2022	4 <b>1</b>	4 4	0	420.00 <b>420.00</b>	0.00	420.00 <b>420.00</b>	0.00	0.00	420.00 <b>420.00</b>	30.00 <b>30.00</b>
121713_01	Glitzy Girtz: Annual	2022	15 15	<b>10</b>	0	330.00	0.00	330.00 330.00	0.00	0.00	330.00	0.00
121714_01	Chess Scholar School	2022	12	0	0	0.00	0.00	0.00	0.00	0.00	0.00	2,054.00 <b>2,054.00</b>
121715_01 121715_02 121715_02	STEAM STEAM STEAM	2022 2022 2023	10 10 <b>88</b>	800 <b>8</b>	0000	946.00 0.00 0.00 946.00	0.00	946.00 0.00 0.00 946.00	0.00	0.00 0.00 0.00	946.00 0.00 0.00 946.00	330.00 330.00 0.00 330.00
121716_01 121716_02 121716_02	Little Veterinarian Sch Little Veterinarian Sch Little Veterinarian Sch	2023 2023 2024	25 25 38	0000	0000	0.00	0.00	0.00	0.00	0.00	0.00	0.00
121717_01	Little Doctor School	2023	12	0	0 0	0.00	0.00	0.00	0.00	0.00	0.00	0.00

0.00

### Admin Users

## 22-23 Bottom Line Report - Detail

Activity Bottom Line Report



0.00

0.0

0.00

0.0

0.00

0.00



## 22-23 Bottom Line Report - Detail

CRYSTAL LAKE PARK DISTRICT Activity Bottom Line Report

Activity	Description	Year	Max Count	Enrolled	W'List	Total Fees	Discount	Amount Paid	Misc Amt	Inst Pay	<b>Profit/Loss</b>	Refunds
122372_01	Myth Hunters	2022	15 15	0	00	0.00	0.00	0.00	00.00	0.00	0.00	16.00 <b>16.00</b>
122373_01	Winter Stars	2022	15 15	0	0	0.00	0.00	0.00	0.00	0.00	0.00	96.00 9 <b>6.0</b> 0
122374_01	Prehistoric Life	2022	15 15	7	0	95.00 <b>95.00</b>	0.00	95.00	0.00	0.00	95.00	0.00
122375_01	Woodcarving Worksh	2022	15 15	4 <b>4</b>	0	483.00 483.00	0.00	483.00 <b>483.00</b>	0.00	0.00	483.00 <b>483.00</b>	78.00
122376_01	Holiday Ornament Pr	2022	20	7	0	84.00 <b>84.00</b>	0.00	84.00 <b>84.00</b>	0.00	0.00	84.00 <b>84.00</b>	24.00
130110_05 130110_05 130110_06 130110_07 130110_07 130110_08 130110_09	Watercolor Painting	2023 2024 2023 2024 2023 2022 2022 2023 2023	თ თ თ თ დ დ თ თ თ თ <b>დ</b>	7 0 0 0 0 0 0 0 0 0 0		438.00 0.00 576.00 0.00 0.00 360.00 360.00 360.00 1,734.00	0.00 0.00 0.00 0.00 0.00 0.00 0.00 0.0	438.00 0.00 576.00 0.00 0.00 360.00 360.00 360.00 1,734.00	00.00 00.00 00.00 00.00 00.00 00.00 00.00	0.00 0.00 0.00 0.00 0.00 0.00 0.00 0.0	438.00 0.00 576.00 0.00 0.00 360.00 360.00 360.00 0.00	0.00 120.00 0.00 0.00 0.00 60.00 0.00 0.00 180.00
130115_01 130115_01 130115_02	Mah Jongg-American Mah Jongg-American Mah Jongg-Chinese	2022 2023 2022	0 0 <b>2</b>	000	000	0.00	0.00	0.00	0.00	0.00	0.00	0.00
130119_01	Holiday Brunch and E	2023	40 <b>40</b>	40	0	1,455.00	0.00	1,455.00 1,455.00	0.00	0.00	1,455.00	68.00 <b>68.00</b>
130121_01 130121_01 130121_02 130121_02 130121_03 130121_03	Photography-Photo 1 Photography-Photo 1 Photography-Fall Col Photography-Fall Col Photography-Get Rea Photography-Get Rea	2022 2023 2022 2023 2023 2023	2 2 2 2 2 2 2 2 2 2 2 2 2 2 2 2 2 2 2	000000	000000	0.00	0.00 0.00 0.00 0.00 0.00 0.00	0.00	00.00	0.00 0.00 0.00 0.00 0.00 0.00	00.00	0.00 0.00 196.00 0.00 0.00 0.00

96.6

0.00

0.00

0.00

0.00

0.00

0.00

0

25

2022

Tea and Chat

130122\_01

CRYSTAL LAKE PARK DISTRICT

# 22-23 Bottom Line Report - Detail

y Profit/Loss Refunds	0.00	25.00 0.00 25.00 0.00	1,325.00 40 1,325.00 40	0.00 0.	0.00	00.000000000000000000000000000000000000	0.00 0.00 0.00 0.00 0.00 796.00 2	0.00 0.00 0.00 0.00 0.00 0.00 0.00 0.0	0.00 0.00 0.00 0.00 0.00 796.00 22 796.00 0.00 64 144.00	0.00 0.00 0.00 0.00 0.00 0.00 796.00 26.00 0.00 0.00 0.00 0.00 0.00 0.00	0.00 0.00 0.00 0.00 0.00 796.00 26.00 144.00 144.00 265.00 265.00 5,360.00 1,010 5,260.00 1,010 5,260.00 1,010	0.00 0.00 0.00 0.00 0.00 0.00 796.00 26.00 265.00 265.00 265.00 1,100.00 1,100.00 5,900.00 6,000 1,100.00 6,000 1,100.00 6,000 1,100.00 6,000 1,100.00 6,000 6,000 1,100.00 6,000 6,000 1,100.00 6,000
nt Inst Pay		0.00		0.00								
aid Misc Amt	0.00	0.00	0.00		0.00							
t Amount Paid	0.00	25.00	1,325.00	0.00	0.00	0.00	0.00 0.00 0.00 796.00	0.00 0.00 0.00 796.00 00.0	0.00 0.00 796.00 796.00 0.00 0.00 144.00	0.00 0.00 796.00 796.00 0.00 0.00 144.00 144.00	0.00 0.00 796.00 796.00 0.00 0.00 0.00 144.00 144.00 144.00 265.00 265.00 5,360.00 5,260.00 10,620.00	796.00 796.00 796.00 796.00 0.00 0.00 144.00 144.00 265.00 265.00 5,360.00 1,800.00 1,100.00 3,000.00 5,900.00
Discount	0.00	0.00	0.00	000000	0.00 0.00 0.00	0.00	0.00	0.00 0.00 0.00 0.00 0.00 0.00	0.00 0.00 0.00 0.00 0.00 0.00 0.00	00.0 00.0 00.0 00.0 00.0 00.0	00.0 00.0 00.0 00.0 00.0 00.0 00.0 00.	00.0 00.0 00.0 00.0 00.0 00.0 00.0 00.
Total Fees	00.00	25.00 <b>25.00</b>	1,325.00	000000	00.00	0.00	0.00 0.00 796.00	0.00 796.00 0.00 0.00	0.00 796.00 796.00 0.00 0.00 144.00	0.00 796.00 796.00 0.00 0.00 144.00 265.00	0.00 796.00 796.00 0.00 0.00 144.00 144.00 144.00 265.00 265.00 5,360.00 5,260.00 10,620.00	796.00 796.00 796.00 0.00 0.00 0.00 144.00 144.00 265.00 265.00 265.00 265.00 1,100.00 1,100.00 3,000.00 5,900.00
W.List	0	0	00	00000	00	7	0 0 0	00000	0000000		0 0 0 0 0 0 0 0 0	000000000000000000000000000000000000000
t Enrolled	0		15	00000	N — CV +	10	10 16 16	10 10 0	10 0 0 0 0 0 0 0 0 0 0 0 0 0 0 0 0 0 0	16 16 0 0 0 0 3 3 3 3 7 7 7 7 7 7 7 7 7 7 7 7	16 16 16 0 0 0 3 3 3 7 7 7 7 7 7 7 7 7 7 7 7 7 7	16 16 16 17 7 7 7 7 7 7 7 7 7 7 7 7 7 7
Max Count	25	ග <b>ේ</b>	16	00000	N 00 00	18	25 25	25 25 25 10 10	25 25 25 10 10 25 25 25	25 25 25 10 10 25 25 25 25	25 25 25 25 25 25 25 25 25 25 25 25 25 2	25 25 25 25 25 25 25 25 25 25 25 25 25 2
Year		. 2022	2023	2022 2022 2022 2022 2022	2022	7707						
Description		Beginning Watercolor	Babysitter Training Cl	Trail Rides for Senior Trail Rides for Senior Trail Rides for Senior Trail Rides for Senior Trail Rides for Senior	Trail Rides for Senior Trail Rides for Senior Trail Rides for Senior		Paint Nite: Charcuteri	Paint Nite: Charcuteri	Paint Nite: Charcuteri Paint Nite: Family Pro	Paint Nite: Charcuteri Paint Nite: Family Pro Paint Nite: Bar Canva Paint Nite: Holiday Yo	Paint Nite: Charcuteri Paint Nite: Family Pro Paint Nite: Bar Canva Paint Nite: Holiday Yo Co-Rec Volleyball Women's Volleyball	Paint Nite: Charcuteri Paint Nite: Family Pro Paint Nite: Bar Canva Paint Nite: Holiday Yo Co-Rec Volleyball Women's Volleyball Fall Men's Tuesday S Fall Men's Tuesday S Fall Men's Tuesday S
Activity		130134_01	130140_01	130162_01 130162_02 130162_03 130162_04 130162_05	130162_19 130162_20 130162_21		130304_01	130304_01	130304_01 130320_01 130330_01	130304_01 130320_01 130330_01	130304_01 130320_01 130330_01 13040_01	130304_01 130320_01 130330_01 130401_01 130401_02 130402_01 130402_02 130402_03

### 22-23 Bottom Line Report - Detail

CRYSTAL LAKE PARK DISTRICT Activity Bottom Line Report

	Refunds	1,100.00	00.009	100.00	1,800.00	0.00	0.00	0.00	0.00	0.00	200.00	200.00	0.00	0.00	0.00	0.00	0.00	0.00
	Profit/Loss	1,850.00	3,000.00	2,900.00	18,630.00	1,600.00	1,600.00	4,000.00	7,200.00	260.00	200.00	460.00	1,416.00	0.00	0.00	1,416.00	806.40	806.40
	Inst Pay	0.00	0.00	0.00	0.00	0.00	0.00	0.00	0.00	0.00	0.00	0.00	0.00	0.00	0.00	0.00	0.00	00.0
	Misc Amt	0.00	00.0	0.0	00.0	0.00	0.00	0.00	0.00	0.00	0.00	0.00	0.00	0.00	0.00	0.00	0.00	0.00
	<b>Amount Paid</b>	1,850.00	3,000.00	2,900.00	18,630.00	1,600.00	1,600.00	4,000.00	7,200.00	260.00	200.00	460.00	1,416.00	0.00	0.00	1,416.00	806.40	806.40
<b>.</b>	Discount	0.00	0.00	0.00	0.00	0.00	0.00	0.00	0.00	0.00	0.00	0.00	00.0	0.00	0.00	0.00	89.60	89.60
	Total Fees	1,850.00	3,000.00	2,900.00	18,630.00	1,600.00	1,600.00	4,000.00	7,200.00	260.00	200.00	460.00	1,416.00	0.00	0.00	1,416.00	896.00	896.00
	W'List	00	00	00	0	0	0	0	0	0	0	0	0	0	0	0	0	0
	Enrolled	4 (	2 2	9 6	35	4	4	9	<b>9</b>	5	4	6	12	0	0	12	7	7
	Max Count	e (	5 5	9 01	34	4	4	9	<del>2</del>	20	20	40	25	20	25	100	10	10
	Year	2022	2022	2021		2022	2022	2022		2022	2022		2022	2022	2022		2022	
	Description	Fall Men's Thursday	Fall Men's Thursday	Fall men's Thursday		Fall Co-Rec Friday So	Fall Co-Rec Friday So	Fall Co-Rec Friday So		Social Ballroom	Social Ballroom		Fit at 55 and Up	Fit at 55 and Up Punc	Fit at 55 and Up		Restorative Yoga	
	Activity	130404_01	130404 02	130404_03 130404_03		130405_01	130405_02	130405_03		130717_01	130717 02		131000_02	131000_02-1	131000_03		131005_01	ı

User: kreckamp Run Date/Time: 01/12/2024 @ 12:31 pm

0.00

340.50 278.20 **618.70** 

0.00

0.00

340.50 278.20 **618.70** 

7.50 56.50 **64.00** 

348.00 339.00 **687.00** 

000

0 8

5 5 5

2022 2022

Move It, Shake It, Lift Move It, Shake It, Lift

131018\_02 131018\_03 0.00

230.00

0.00

0.00

230.00

0.0

230.00

00

20

20 20

2022

All Inclusive Punch P

131020\_01

0.00 153.00 1**53.00** 

0.00 178.50 **178.50** 

00.00

0.00

0.00 178.50 178.50

0.00 25.50 **25.50** 

0.00 204.00 **204.00** 

000

000

15 25 25

2022 2022

Plyo-Flow Plyo-Flow

131023\_01 131023\_02 0.00

0.00

0.00

0.00

0.00

0.00

00.00

000

000

299

2022 2023

Yoga Yoga

131024\_01 131024\_01 30.00

75.00 **75.00** 

0.00

0.00

75.00

0.00

75.00

00

2

88

2022

Healthier Knees, Heal

131025\_01

80.00

0.00

0.00

0.00

175.00 0.00

0.00

175.00

00

50

202

2022 2023

Chakra Workshop Chakra Workshop

131026\_01 131026\_01

CRYSTAL LAKE PARK DISTRICT

## 22-23 Bottom Line Report - Detail

Activity	Description	Year	Max Count	Enrolled	W'List	Total Fees	Discount	Amount Paid	Misc Amt	Inst Pav	Profit/Loss	Refunds
			40	11	0	175.00	0.00	175.00	0.00	0.00	175.00	80.00
131029_02	Adult Fitness Punch P	2022	90 20	5 2	0	594.00 <b>594.00</b>	00.00	594.00 <b>594.00</b>	0.00	0.00	594.00 <b>594.00</b>	0.00
131030_01 131030_02	Bodypower Bodypower	2022	15 15 30	4 2 <b>9</b>	000	444.00 238.00 <b>682.00</b>	27.75 29.75 <b>57.50</b>	416.25 208.25 <b>624.50</b>	0.00 0.00 0.00	0.00	416.25 208.25 <b>624.50</b>	0.00
131035_01 131035_02	Zumba Gold Zumba Gold	2022	15 10 <b>25</b>	8 4 2	000	1,103.00 512.00 <b>1,615.00</b>	0.00	1,103.00 512.00 <b>1,615.00</b>	0.00	0.00	1,103.00 512.00 <b>1,615.00</b>	0.00 39.00 <b>39.00</b>
131036_02	Halloween Zumba Da	2022	<b>9</b>	17	0	295.00 <b>295.00</b>	15.00	280.00	0.00	00.00	280.00	100.00
131038_02 131038_03 131038_08 131038_08	Zumba Zumba Zumba Zumba	2022 2022 2022 2022 2023	12 12 14 15 15 15 15 15 15 15 15 15 15 15 15 15	0 0 0 0 <b>2</b>	00000	378.00 786.00 322.00 0.00 1,486.00	0.00 119.00 55.00 0.00 174.00	378.00 667.00 267.00 0.00 1,312.00	0.00	0.00	378.00 667.00 267.00 0.00 1,312.00	0.00
131039_01 131039_04 131039_04	Zumba-Zumba Tonin Zumba-Zumba Tonin Zumba-Zumba Tonin	2022 2022 2023	<b>36</b>	<b>n</b>	0000	303.00 0.00 0.00 303.00	12.75 0.00 0.00 12.75	290.25 0.00 0.00 290.25	0.00	0.00	290.25 0.00 0.00 290.25	0.00 177.00 0.00 177.00
131040_01 131040_01 131040_02 131040_03 131040_05	Yoga Yoga Yoga Yoga Yoga	2022 2023 2022 2022 2022 2022	00000000000000000000000000000000000000	00 00 8 4 4 7 7 5 7 5 7 5 7 5 7 5 7 5 7 5 7 5 7	000000	567.00 0.00 1,215.00 1,980.00 387.00 4,640.00	51.75 0.00 101.25 67.50 111.50 22.50 354.50	515.25 0.00 1,113.75 1,012.50 1,279.50 364.50 4,285.50	0.0000000000000000000000000000000000000	0.0000000000000000000000000000000000000	515.25 0.00 1,113.75 1,012.50 1,279.50 364.50 4,285.50	0.00 0.00 82.00 0.00 200.50 0.00 282.50
131042_03	Kundalini Yoga	2022	100	<b>5</b>	0	525.00 <b>525.00</b>	81.75	443.25	00.00	0.00	443.25	0.00
131050_01	Stretch Yoga with Rel	2022	15	5 2	0	630.00	63.00	567.00 <b>567.00</b>	0.00	0.00	567.00 <b>567.00</b>	0.00 0.00
131060_01 131060_01 131060_02	Pilates on the Mat Pilates on the Mat Pilates on the Mat	2022 2023 2022	000	000	000	0.00	0.00	0.00	0.00	0.00	0.00	0.00

# 22-23 Bottom Line Report - Detail

CRYSTAL LAKE PARK DISTRICT

Activity	Description	Year	Max Count	Enrolled	W'List	Total Fees	Discount	Amount Paid	Misc Amt	Inst Pay	<b>Profit/Loss</b>	Refunds
131060_02	Pilates on the Mat	2023	40	0	0	0.00	0.00	0.00	0.00	0.00	0.00	0.00
131066_01 131066_02	Sit, Stand and Swing Sit, Stand and Swing	2022	15	£ 8 3	000	204.00 490.00 <b>694.00</b>	13.60 12.00 <b>25.60</b>	190.40 478.00 <b>668.40</b>	0.00	0.00	190.40 478.00 <b>668.40</b>	0.00
131067_01	Beginning Yoga	2022	15	<b>2</b>	0	504.00 <b>504.00</b>	45.00 <b>45.00</b>	459.00 <b>459.00</b>	0.00	0.00	459.00 459.00	48.00 <b>48.00</b>
131068_01 131068_02 131068_02	POUND POUND POUND	2022 2022 2023	15 12 <b>39</b>	000	000	0.00	0.00	0.00	0.00	0.00	0.00	0.00 57.75 0.00 <b>57.75</b>
131086_01	Barre Fitness	2022	12 12	<b>5</b>	0	204.00 <b>204.00</b>	0.00	204.00 <b>204.00</b>	0.00	0.00	204.00 <b>204.00</b>	0.00
131087_01 131087_01 131087_02 131087_02 131087_03 131087_04 131087_04	Fightilates Fightilates Fightilates Fightilates Fightilates Fightilates	2022 2023 2023 2022 2023 2023 2023 2023	<b>8</b>	400000004	0000000	478.00 0.00 0.00 0.00 0.00 0.00 0.00 478.00	27.75 0.00 0.00 0.00 0.00 0.00 0.00 27.75	450.25 0.00 0.00 0.00 0.00 0.00 0.00 450.25	00000000000000000000000000000000000000	0.00	450.25 0.00 0.00 0.00 0.00 0.00 0.00	0.00 0.00 0.00 0.00 0.00 0.00 0.00 0.0
131514_01 131514_01	Four C Notes-Jacob Four C Notes-Jacob	2022 2023	9 0 0	± 0 <b>=</b>	404	951.00 0.00 <b>951.00</b>	0.00	951.00 0.00 <b>951.00</b>	0.00	0.00	951.00 0.00 <b>951.00</b>	848.00 0.00 <b>848.00</b>
131515_01 131515_01	Trains, Pies and Chic Trains, Pies and Chic	2022 2023	14 14 28	£ 0 <b>£</b>	17 0 17	720.00 0.00 720.00	0.00	720.00 0.00 720.00	0.00	0.00	720.00	460.00 0.00 <b>460.00</b>
131516_01 131516_01	A Day at Hawthorne A Day at Hawthorne	2022 2023	8 8 9	000	000	0.00	0.00	0.00	0.00	0.00	0.00	0.00
131517_01 131517_01	White Christmas at T White Christmas at T	2022 2023	13 26	£ 0 <b>£</b>	<b>n</b>	1,322.00 0.00 1,322.00	0.00	1,322.00 0.00 <b>1,322.00</b>	0.00	0.00	1,322.00 0.00 <b>1,322.00</b>	208.00 0.00 <b>208.00</b>

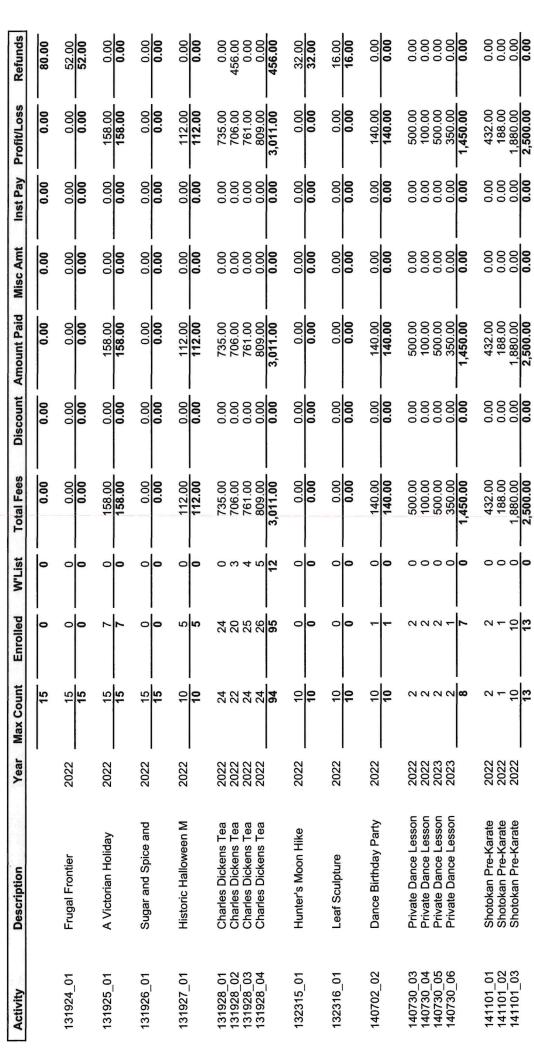
# 22-23 Bottom Line Report - Detail

Activity	Description	Year	Max Count	Enrolled	W'List	Total Fees	Discount	Discount Amount Paid	Misc Amt	Inst Pay	Profit/Loss	Refunds
131518_01 131518_01	Stockholm Inn and Ro Stockholm Inn and Ro	2022	41 14 28	16 0	е 0 <b>е</b>	722.00 0.00 <b>722.00</b>	0.00	722.00 0.00 722.00	0.00	0.00 0.00 0.00	722.00 0.00 <b>722.00</b>	26.00 0.00 <b>26.00</b>
131519_01 131519_01	Dream Girls and Lunc Dream Girls and Lunc	2022 2023	12 12 <b>24</b>	13	000	1,151.00 0.00 1,151.00	0.00	1,151.00 0.00 1,151.00	0.00	0.00	1,151.00 0.00 <b>1,151.00</b>	0.00 0.00 0.00
131521_01 131521_01	Sound of Music and L Sound of Music and L	2022 2023	12 12 <b>24</b>	50 <b>5</b>	000	1,280.00 0.00 1,280.00	0.00	1,280.00 0.00 1,280.00	0.00	0.00	1,280.00 0.00 <b>1,280.00</b>	50.00 0.00 <b>50.00</b>
131523_01	A Day at Hawthorne	2022	<b>∞</b>	0	0	0.00	0.00	0.00	0.00	0.00	00.00	0.00
131524_01	Supernatural Explorat	2022	∞ ∞	6 <b>6</b>	0	1,315.00	0.00	1,315.00	00.00	0.00	1,315.00	0.00
131525_01 131525_01	Sanfilippo Collections Sanfilippo Collections	2022	7 41	0 0 0	000	1,305.00 0.00 1,305.00	0.00	1,305.00 0.00 <b>1,305.00</b>	0.00	0.00	1,305.00 0.00 <b>1,305.00</b>	825.00 0.00 <b>825.00</b>
131526_01 131526_01	Broadway's Lion King Broadway's Lion King	2023	8 8 9	808	ග <b>ග</b>	1,642.00 0.00 <b>1,642.00</b>	0.00	1,642.00 0.00 <b>1,642.00</b>	0.00	0.00	1,642.00 0.00 <b>1,642.00</b>	0.00
131527_01 131527_01	Out And About For Lu Out And About For Lu	2023	0 0 <b>%</b>	000	000	0.00	0.00	00.00	0.00	0.00	0.00	0.00
131528_01 131528_01	Sand Bluff Bird Obser Sand Bluff Bird Obser	2023	27 <b>28</b>	000	000	0.00	0.00	0.00	0.00	00:0	0.00	0.00
131920_01	Garden Savour, Sip a	2022	12	0	0	0.00	0.00	0.00	0.00	0.00	00:00	0.00
131921_01	Wine Cork Extravaga	2022	12 12	4 4	0	98.00	0.00	98.00 <b>98.00</b>	0.00	00.00	98.00	0.00
131922_01	Parlor Royalties	2022	10	7	00	228.00 <b>228.00</b>	0.00	228.00 <b>228.00</b>	0.00	00:00	228.00 <b>228.00</b>	120.00 <b>120.00</b>
131923_01	Apples and Buttons	2022	15	0	0	00.00	0.00	00.00	0.00	0.00	0.00	80.00

### 22-23 Bottom Line Report - Detail

CRYSTAL LAKE
PARK DISTRICT

Activity Bottom Line Report



118.00 113.50 0.00 **231.50** 

969.00 978.00 519.00 **2,466.00** 

00.00

0000

969.00 978.00 519.00 **2,466.00** 

0000

969.00 978.00 519.00 **,466.00** 

0000

2 5 5 8

2 4 t 8

2022 2022 2022

Hapkido Hapkido Hapkido

141103\_01 141103\_02 141103\_03

# 22-23 Bottom Line Report - Detail

Activity	Description	Year	Max Count	Enrolled	W'List	Total Fees	Discount	Amount Paid	Misc Amt	Inst Pay	Profit/Loss	Refunds
141104_01 141104_02 141104_03 141104_04 141104_05	Shotokan Karate Begi Shotokan Karate Novi Shotokan Karate Adv Shotokan Karate Inter Shotokan Karate Begi Shotokan Karate Adv	2022 2022 2022 2022 2022 2022	2 2 0 0 8 8 8 8	30 30 30 30	000000	996.00 376.00 0.00 1,992.00 1,244.00 1,237.00 <b>6,045.00</b>	0.00 0.00 0.00 0.00 35.20 0.00 35.20	996.00 376.00 0.00 1,992.00 1,408.80 1,237.00 <b>6,009.80</b>	00.00 00.00 00.00 00.00 00.00	00.00	996.00 376.00 0.00 1,992.00 1,408.80 1,237.00 <b>6,009.80</b>	0.0000000000000000000000000000000000000
141701_01 141701_02 210408_01	Baton I Baton II Trinity Little Warriors	2022 2022 2023	8 8 7	07 - <b>6</b> -	000 -	220.00 110.00 <b>330.00</b> 148.00	0.00	220.00 110.00 330.00	0.00	0.00 0.00 0.00	220.00 110.00 <b>330.00</b>	0.00 220.00 <b>220.00</b> 0.00
210408_02	Trinity Little Warriors	2023	9 E	9	7	1,150.00	0.00	1,002.00	0.00	0.00	1,002.00	0.00
210409_01 210409_02 210409_03 210409_04	Trinity Little Stars Trinity Little Stars Trinity Little Stars Trinity Little Stars	2023 2023 2023 2023	7 7 7 7 7 7 8 8 8 9 9 9 9 9 9 9 9 9 9 9	m m d −   <b>6</b>	0000	488.00 444.00 340.00 167.00	0.00	488.00 444.00 340.00 167.00	00.00	0.00	488.00 444.00 340.00 167.00	0.00 0.00 384.00 0.00 384.00
210410_01 210410_02 210410_03	Trinity Parent & Tot G Trinity Parent & Tot G Trinity Parent & Tot G	2023 2023 2022	-	4 4 0 4	0000	636.00 668.00 910.00 <b>2,214.00</b>	00.00	636.00 668.00 910.00 <b>2,214.00</b>	0.00	0.00	636.00 668.00 910.00 <b>2,214.00</b>	0.00 0.00 0.00 0.00
210411_01 210411_02 210411_03 210411_04 210411_05	Hot Shots Sports Adul Hot Shots Sports Adul	2023 2023 2023 2023 2023 2023	20 2 1 2 2 2 2 2 2 2 2 2 2 2 2 2 2 2 2 2	11 16 10 20 17 102	00-00-0	925.00 795.00 1,073.00 710.00 1,460.00 1,128.50 7,186.50	000000000000000000000000000000000000000	925.00 795.00 1,073.00 710.00 1,460.00 1,128.50 7,186.50	0.00	0.00	925.00 795.00 1,073.00 710.00 1,095.00 1,128.50 7,186.50	0.00 0.00 36.00 0.00 0.00 113.00 149.00
210413_01 210413_02 210413_02 210413_03	CLGTC Tot Movemen CLGTC Tot Movemen CLGTC Tot Movemen CLGTC Tot Movemen	2023 2022 2023 2023	2 7 2 5	4 2 3 0 11	00N	580.00 380.00 813.00 0.00 1,773.00	0.00	580.00 380.00 813.00 0.00 1,773.00	0.00	0.00	580.00 380.00 813.00 0.00 1,773.00	88.00 0.00 0.00 0.00 <b>88.00</b>
210414_01 210414_02	Hot Shot Sports Adult Hot Shot Sports Adult	2023 2023	45	6 9	00	925.00 645.00	0.00	925.00 645.00	0.00	0.00	925.00 645.00	0.00

# 22-23 Bottom Line Report - Detail



Activity	Description	Year	Max Count	Enrolled	W'List	Total Fees	Discount	Amount Paid	Misc Amt	Inst Pay	Profit/Loss	Refunds
210414_03 210414_03	Hot Shot Sports Adult Hot Shot Sports Adult	2022 2023	15 16	11 15 48	000	732.00 1,135.00 3,437.00	0.00	732.00 1,135.00 3,437.00	0.00	0.00	732.00 1,135.00 <b>3,437.00</b>	0.00
210420_01 210420_02 210420_03 210420_03	Hot Shots Sports Adul Hot Shots Sports Adul Hot Shots Sports Adul Hot Shots Sports Adul	2023 2023 2022 2023	15 15 20 <b>65</b>	7 4 4 6 5 2 2 5 7 8	0000	300.00 515.00 300.00 450.00 1,565.00	0.00	300.00 515.00 300.00 450.00 1,565.00	0.00	0.00	300.00 515.00 300.00 450.00 1,565.00	0.00 130.00 156.00 0.00 <b>286.00</b>
210421_01 210421_02 210421_03	Hot Shots Sports Adul Hot Shots Sports Adul Hot Shots Sports Adul	2023 2023 2023	15 15 20 <b>50</b>	<b>0</b> 000	0000	365.00 235.00 0.00 <b>600.00</b>	0.00	365.00 235.00 0.00 <b>600.00</b>	0.00	0.00	365.00 235.00 0.00 <b>600.00</b>	0.00 0.00 235.00 <b>235.00</b>
210423_01 210423_03	Hot Shots Sports Adul Hot Shots Sports Adul	2023 2022	20 20 <b>6</b>	20 17 <b>37</b>	ო O <b>ო</b>	1,400.00 1,056.00 <b>2,456.00</b>	0.00	1,400.00 1,056.00 2,456.00	0.00	0.00	1,400.00 1,056.00 <b>2,456.00</b>	150.00 0.00 150.00
210702_01 210702_02 210702_02 210702_04	Dance With Me (Pare Dance With Me (Pare Dance With Me (Pare Dance With Me (Pare	2023 2022 2023 2022	5 5 5 <b>6</b>	9 0 4 8 <b>23</b>	0000	472.00 860.00 225.00 225.00 1,782.00	0.00	472.00 860.00 225.00 225.00 1,782.00	00.00	0.00	472.00 860.00 225.00 225.00 1,782.00	0.00 22.00 300.00 394.00 <b>716.00</b>
210703_01 210703_01 210703_02	Dance Mix Dance Mix Dance Mix	2022 2023 2023	10 13 <b>35</b>	5 10 13 <b>28</b>	044	1,335.50 2,502.00 3,139.00 <b>6,976.50</b>	0.00	1,335.50 2,502.00 3,139.00 <b>6,976.50</b>	0.00	0.00 0.00 0.00 0.00	1,335.50 2,502.00 3,139.00 <b>6,976.50</b>	115.00 472.00 71.00 <b>658.00</b>
210705_01 210705_01 210705_02	Pre Ballet I Pre Ballet Pre Ballet I	2022 2023 2022	38 10 23 38 10 10 10 10 10 10 10 10 10 10 10 10 10	13 te	- 20 <b>%</b>	3,045.00 3,352.00 1,487.00 <b>7,884.00</b>	45.00 0.00 45.00 <b>90.00</b>	3,000.00 3,352.00 1,442.00 7,794.00	0.00	0.00	3,000.00 3,352.00 1,442.00 7,794.00	12.00 0.00 0.00 12.00
210708_01 210708_01	Hip Hop Kidz Hip Hop Kidz	2022 2023	10 12 <b>22</b>	0 0 0	000	2,644.00 0.00 <b>2,644.00</b>	77.20 0.00 <b>77.20</b>	2,413.30 0.00 <b>2,413.30</b>	0.00	0.00	2,413.30 0.00 <b>2,413.30</b>	0.00
210710_01 210710_01 210710_01	Pre Ballet II Pre Ballet II Pre Ballet II	2022 2023 2024	30 30	4004	0000	1,157.00 0.00 0.00 1,157.00	60.00 0.00 0.00 <b>60.00</b>	1,097.00 0.00 0.00 1,097.00	0.00	0.00	1,097.00 0.00 0.00 1,097.00	0.00



# 22-23 Bottom Line Report - Detail

Activity Bottom Line Report

Activity	Description	Year	Max Count	Enrolled	W'List	Total Fees	Discount	Amount Paid	Misc Amt	Inst Pay	Profit/Loss	Refunds
	AcroDance Kids	2022	10	10	•	2.431.00	45.00	2.386.00	000	000	2 386 00	000
210711 01	AcroDance Kids	2023	10	С	C	000	000	000	000		00.00	9 6
	AcroDance Kids	2024	2 +	o C	o C	00.0	000	9 6	9.0	9 6	0.0	0.0
210711 02	AcroDance Kide	2022	5 5	> <	0 0	0.00	20.0	0.00	0.00	0.00	00.0	0.00
	AcroDance Kids	2022	2 5	<b>1</b> C	0	00.000,1	13.00	00.1 /0,1	0.00	0.00	1,071.00	0.00
	A COUNTY OF THE STATE OF THE ST	2023	2 5	<b>O</b>	<b>&gt;</b> (	0.00	0.00	0.00	0.00	0.00	0.00	0.00
70_11/017	AcroDance Kids	2024	10			0.00	0.00	0.00	0.00	0.00	0.00	00.0
			09	14	-	3,517.00	00.09	3,457.00	0.00	0.00	3,457.00	00.0
210740 01	Pee Wee Poms	2022	10	C	C	000	0	000	0	000	0	0
210740 01	Poms	2023	12	ယ	) C	1 416 00	00.0	1416.00	00.0	900	1 1 1 6 00	00.0
TI.			22	٥		1 446.00		4 446 00	80.0	00.0	1,410.00	0.00
			77	Þ	•	7,10.00	0.00	1,416.00	0.00	0.00	1,416.00	0.00
210741_01	Pre Ballet/Tap I	2022	10	10	0	2,558.25	45.00	2.513.25	00.00	000	2 513 25	000
210741 01	Pre Ballet/Tap	2023	12	12	0	3,045.00	0.00	2,738,00	000	00.0	2,218,50	99.0
210741 02	Pre Ballet/Tap I	2022	10	0	0	2,235,30	15.00	2,220.30	00.0	00.0	2 220 30	38.40
210741_02	Pre Ballet/Tap	2023	12	9	0	1,432.13	0.00	1,432.13	00.00	0.00	1,432.13	416.74
			44	37	0	9,270.68	00.09	8,903.68	0.00	0.00	8,903.68	455.14
210742 01	Pre Ballet/Tap II	2022	10	12	2	2.959.25	90.00	2.869.25	00 0	000	2 869 25	103 00
210742 01	Pre Ballet/Tap II	2023	10	C	C	000	000	000	00.0	00.0		00.00
210742 01	Pre Ballet/Tap II	2024	10	0	0	0.00	0.00	00.0	0.00	00.0	0.0	00.0
			30	12	2	2,959.25	90.00	2,869.25	0.00	00.0	2,869.25	103.00
210751 01	H, Bitt, Ballozina	2000	,	,	c	200	0					
	Itty Bitty Ballering	2023	5 5	2 5	.D 4	/31.50	0.00	/31.50	0.00	0.00	731.50	169.00
210751_02	Itty Bitty Ballerina	2022	2 5	2 0	<b>4</b> C	816.00	15.00	801.00	0.00	0.00	801.00	0.00
210751_02	It's Ditty Dallering	2023	2 5	n (	<b>o</b> (	741.00	0.00	741.00	0.00	0.00	741.00	225.00
210751_03	Itty Bitty Ballerina	2023	2 5	5 5	NC	012.00	0.00	772.00	0.00	0.00	772.00	194.00
10.01		2020				00.010	0.00	816.00	0.00	0.00		12.50
			00	49	ത	3,876.50	15.00	3,861.50	0.00	0.00	3,861.50	600.50
210833_05	Tot Rock	2022	5	က	0	265.00	00.0	265.00	00.00	0.00	265.00	0.00
210833_06	Tot Rock	2022	12	10	0	890.00	0.00	890.00	0.00	00.00	890.00	0.00
			17	13	0	1,155.00	0.00	1,155.00	0.00	0.00	1,155.00	0.00
210834_05	Kid Rock 1	2022	က	က	2	260.00	0.00	260.00	0.00	0.00	260.00	00 0
210834_06	Kid Rock 1	2022	12	11	0	945.00	0.00	945.00	0.00	00.00	945.00	0.00
			15	14	2	1,205.00	0.00	1,205.00	00.00	0.00	1,205.00	0.00
210835_03	Kid Rock II without pa	2022	2	2	0	138.00	0.00	138 00	00 0	000	138 00	110 00
			2	2	0	138.00	00.00	138.00	0.00	0.00	138.00	110.00
040064	i de la companya de l	000	1	1	,		,					
210861_01	Tot Rock	2023	~ u	~ 9	<del>-</del> -	385.00	0.00	385.00	0.00	0.00	385.00	0.00
210861 03	Tot Rock	2023	, <del>L</del>	. 5	- c	545.00 625.00	00.0	625.00	0.00	0.00	285.00	0.00
				•)	>	2	2	00.040	5	5	00.020	0.00

User: kreckamp Run Date/Time: 01/12/2024 @ 12:31 pm



# 22-23 Bottom Line Report - Detail

Activity	Description	Year	Max Count	Enrolled	W'List	Total Fees	Discount	Amount Paid	Misc Amt	Inst Pay	Profit/Loss	Refunds
210861_04 210861_05 210861_06	Tot Rock Tot Rock Tot Rock	2023 2023 2023	12 12 52	12 10 4 <b>50</b>	0000	680.00 800.00 317.00 3,152.00	0.00	680.00 800.00 317.00 <b>3,092.00</b>	0.00	0.00	680.00 800.00 317.00 3,092.00	0.00 0.00 0.00
210862_01 210862_02 210862_03 210862_04 210862_05 210862_06	Kid Rock 1 Kid Rock 1 Kid Rock 1 Kid Rock 1 Kid Rock 1	2023 2023 2023 2023 2023 2023	25 2 2 2 2 2 2 2 2 2 2 2 2 2 2 2 2 2 2	50 113 113 20 20 20 20 20 20 20 20 20 20 20 20 20	0 10 0 0 0 - 4	280.00 345.00 730.00 680.00 244.00 890.00 3,169.00	00.00	280.00 345.00 730.00 680.00 244.00 890.00	0.00	00000000	280.00 345.00 730.00 680.00 244.00 890.00 3,169.00	0.00 0.00 0.00 0.00 112.00
210863_01 210863_02 210863_03	Kid Rock III with pare Kid Rock III with pare Kid Rock III with pare	2023 2023 2023	12 - 12 <b>25</b>	4 0 10 <b>0</b>	0000	220.00 0.00 395.00 <b>615.00</b>	0.00	220.00 0.00 395.00 <b>615.00</b>	0.00	0.00	220.00 0.00 395.00 <b>615.00</b>	110.00 110.00 0.00 <b>220.00</b>
210864_01 210864_02 210864_03	Kid Rock II without pa Kid Rock II without pa Kid Rock II without pa	2023 2023 2023	5 2 2 4 7 1 1 2 1 2 1 2 1 2 1 2 1 2 1 2 1 2 1 2	0 2 7 8	0000	0.00 120.00 78.00	0.00	0.00 120.00 78.00 <b>198.00</b>	0.00	0.00	0.00 120.00 78.00	0.00 0.00 56.00 <b>56.00</b>
2112373_01	Burrowship	2023	15 15	0	0	0.00	0.00	0.00	0.00	0.00	0.00	0.00
212321_01	Yarn Web Art	2023	15	0	0	0.00	0.00	0.00	0.00	0.00	0.00	0.00
212322_01 212322_01	Bear Draws Bear Draws	2023 2024	15 15 30	0 0	000	0.00	0.00	0.00	0.00	0.00	0.00	32.00 0.00 <b>32.00</b>
212323_01 212323_01	l am Bunny I am Bunny	2023 2024	15 15 30	000	000	0.00	0.00	0.00	0.00	0.00	0.00	24.00 0.00 <b>24.00</b>
212324_01 212324_01	Quiet as a Mouse Quiet as a Mouse	2023 2024	15 15 30	7 0 7	000	88.00 0.00 <b>88.00</b>	0.00	88.00 0.00 <b>88.00</b>	0.00	0.00	88.00 0.00 <b>88.00</b>	0.00
212325_01 212325_01	Snow Day Snow Day	2023 2024	15 15 30	000	000	0.00	0.00	0.00	0.00	0.00	0.00	56.00 0.00 <b>56.00</b>

# 22-23 Bottom Line Report - Detail

Activity	Description	Year	Max Count	Enrolled	W'List	Total Fees	Discount	Amount Paid	Misc Amt	Inst Pay	Profit/Loss	Refunds
212326_01 212326_01	Hello Spring! Hello Spring!	2023	15 15 30	404	000	52.00 0.00 <b>52.00</b>	0.00	52.00 0.00 <b>52.00</b>	0.00	0.00	52.00 0.00 <b>52.00</b>	0.00
212327_01 212327_01	Where Land Meets W Where Land Meets W	2023	15 15 30	404	000	56.00 0.00 <b>56.00</b>	0.00	56.00 0.00 <b>56.00</b>	0.00	0.00	56.00 0.00 <b>56.00</b>	0.00
212368_01 212368_01	Woodworking Elves a Woodworking Elves a	2023	15 15 30	0 0 0	000	220.00 0.00 220.00	0.00	220.00 0.00 <b>220.00</b>	0.00	0.00	220.00 0.00 220.00	0.00
212369_01 212369_01	Fairy Garden Fun Fairy Garden Fun	2023	12 12 <b>24</b>	12 0 <b>2</b>	000	295.00 0.00 295.00	0.00	295.00 0.00 <b>295.00</b>	0.00	0.00	295.00 0.00 <b>295.00</b>	48.00 0.00 <b>48.00</b>
212370_01 212370_01	Subterranean Fairies Subterranean Fairies	2023	15 15 30	ග <b>ර</b>	000	171.00 0.00 171.00	0.00	171.00 0.00 171.00	0.00	00.00	171.00 0.00 171.00	0.00
212371_01 212371_01	Kokedema for Kids! Kokedema for Kids!	2023	15 15 30	50 <b>5</b>	000	260.00 0.00 260.00	0.00	260.00 0.00 <b>260.00</b>	0.00	0.00	260.00 0.00 <b>260.00</b>	0.00
212372_01 212372_01	Flower Art Flower Art	2023	15 15 30	909	000	144.00 0.00 144.00	0.00	144.00 0.00 144.00	0.00	0.00	144.00 0.00 144.00	0.00
212373_01 212373_01	Burrowship Burrowship	2023	15 15 30	404	000	70.00 0.00 <b>70.00</b>	0.00	70.00	0.00	0.00	70.00	0.00
212374_01 212374_01	River Critters River Critters	2023	15 15 30	000	000	0.00	0.00	0.00	0.00	0.00	0.00	108.00 0.00 <b>108.00</b>
212375_01 212375_01	The Frozen Forest The Frozen Forest	2023	15 15 30	000	000	0.00	0.00	0.00	0.00	0.00	0.00	84.00 0.00 <b>84.00</b>
212376_01 212376_01	Fishing Workshop Fishing Workshop	2023	15 15 30	7	000	196.00 0.00 196.00	0.00	196.00 0.00 <b>196.00</b>	0.00	0.00	196.00 0.00 196.00	56.00 0.00 <b>56.00</b>

# 22-23 Bottom Line Report - Detail

CRYSTAL LAKE PARK DISTRICT

Activity	Description	Year	Max Count	Enrolled	W'List	<b>Total Fees</b>	Discount	<b>Amount Paid</b>	Misc Amt	Inst Pay	Profit/Loss	Refunds
212377 01	Nature Workshop	2023	15	0	0	0.00	0.00	0.00	0.00	0.00	0.00	40.00
212377 01	Nature Workshop	2024	15	0	0	0.00	0.00	0.00	0.00	0.00	0.00	00.00
l			30		•	000	000	000	000	000	000	40.00

Activity	Description	Year	Max Count	Enrolled	W'List	Total Fees	Discount	<b>Amount Paid</b>	Misc Amt	Inst Pay	<b>Profit/Loss</b>	Refunds
242377 04	Nature Workshop	2003	τ,	c	c	0	0	0	0	000	0	70.00
212377 01	Nature Workshop	2022	5 45	0 0	00	00.0	00.0	00.0	00.0	00.0	00.0	00.0
			30	0	0	0.00	0.00	0.00	0.00	0.00	0.00	40.00
200000			ų,	3	c	000	0	000	o o	Č	000	0
220303_01	Paint Nite Easy Level	2023	<u>υ</u> 4	5 4	0	350.00	0.00	350.00	0.00	0.00	350.00	20.00
220303_02	Daint Nite Easy Level:	2023	<u>5</u> 4	<u>o</u> w	0	150.00	9.0	150.00	0.0	900	150.00	00.00
220303_03	Kide Daint Art Attack-	2023	5 4	ט ע	۳ د	135.00	0.0	135.00	0.0	900	135.00	550.00
220303_04	Paint Nite Easy I eyel:	202	5 7	. <u>4</u>	0 0	365.00	00.0	365.00	00.0	00.0	365.00	00.00
220303 05	Kids Paint Art Attack-	2021	5 5	<u> </u>	ာက	375.00	0.00	375.00	00.00	00.00	375.00	125.00
			06	99	9	1,835.00	00.0	1,835.00	0.00	0.00	1,835.00	775.00
220401 01	West 2nd/3rd Grade	2023	10	6	0	1,200.00	0.00	1,200.00	0.00	0.00	1,200.00	720.00
	South 2nd/3rd Grade	2023	10	10	0	1,425.00	0.00	1,425.00	00.00	00.0	1,425.00	75.00
	North 2nd/3rd Grade	2023	က	က	0	450.00	0.00	450.00	0.00	00.0	450.00	180.00
- 1	Husmann 2nd/3rd Gr	2023	18	18	0	2,550.00	0.00	2,550.00	0.00	0.00	2,550.00	375.00
	Canterbury 2nd/3rd G	2023	თ ;	က	0 (	450.00	0.00	450.00	0.00	0.00	450.00	90.00
	Woods Creek 2nd/3rd	2023	17	12	0 (	1,596.00	75.00	1,521.00	0.00	0.00	1,521.00	353.00
220401_07	Indian Prairie Znd/3rd	2023	100	9 7	<b>&gt;</b> C	2,625.00	0.00	2,625.00	0.00	0.00	2,625.00	705.00
220401_08	Covertry 2nd/3rd Gra	2023	2 6	0 2		925.00	0.00	825.00	00.0	900	825.00	225.00
220401 10	2nd/3rd Grade Bovs	2023	0	- 0	00	0.00	00.0	0.00	00.0	00.00	0.00	300.00
			91	91	0	12,546.00	75.00	12,471.00	0.00	0.00	12,471.00	3,368.00
220402 04	West 4th/5th Grade B	2023	7,	13	c	1875.00	000	187500	000	000	1875.00	345 00
220402 01	South 4th/5th Grade	2023	5 5	5 2	0 0	1 725 00	00.0	1,725.00	00.0	00.0	1 725 00	255.00
220402 03	North 4th/5th Grade B	2023	1 5	1.5	0 0	1,650,00	000	1,650.00	00.0	00.0	1,650.00	330.00
220402 04	Husmann 4th/5th Gra	2023	12	12	0	1,800.00	0.00	1,800.00	0.00	0.00	1,800.00	300.00
220402 05	Canterbury 4th/5th Gr	2023	4	4	0	00.009	0.00	00.009	0.00	0.00	00.009	435.00
220402_06	Woods Creek 4th/5th	2023	15	15	0	2,100.00	00.00	2,100.00	00.0	0.00	2,100.00	330.00
220402_07	Indian Prairie 4th/5th	2023	16	16	0	2,250.00	00.00	2,250.00	0.00	0.00	2,250.00	330.00
220402_08	Glacier Ridge 4th/5th	2023	17	17	0	2,400.00	0.00	2,400.00	0.00	0.00	2,400.00	780.00
220402_09	Coventry 4th/5th Grad	2023	12	12	0 (	1,650.00	0.00	1,650.00	0.00	0.00	1,650.00	150.00
220402_10	4th/5th Grade Boys B	2023	113	113	0	16,050.00	0.00	16,050.00	0.00	00.0	16,050.00	4,755.00
220403_01	Hot Shots Sports Bas	2023	20 <b>20</b>	17	0	1,385.00 1,385.00	0.00	1,385.00	0.00	0.00	1,385.00 1,385.00	688.00 <b>688.00</b>
220404_01	Hot Shots Sports Pee	2023	20	12	0	924.00 <b>924.00</b>	0.00	924.00 <b>924.00</b>	0.00	0.00	924.00 <b>924.00</b>	140.00
220405_01 220405_02	Hot Shots Sports Jr. Hot Shots Sports Jr.	2023 2023	15	9 0	00	387.50 0.00	0.00	387.50 0.00	0.00	0.00	387.50 0.00	94.50
i												

### CRYSTAL LAKE PARK DISTRICT

### Admin Users

# 22-23 Bottom Line Report - Detail

Activity	Description	Year	Max Count	Enrolled	W'l ict	Total Eggs						
220405 02	0 1 10 1 1					0101	Discount	Amount Paid	Misc Amt	Inst Pay	Profit/Loss	Refunds
20-00-027	not shots sports Jr.	2023	15	4	0	322.00	00.00	322.00	0.00	000	322 00	
			45	10	0	709.50	0.00	709.50	00.0	0.00	709.50	94.50
220407_01	Hot Shots Sports Mini	2023	15	16	C	1 187 75		4 407 75	0	,		
220407_02	Hot Shots Sports Mini	2023	15	7	0	490.00	00.0	1,107.73	0.00	0.00	1,187.75	58.25
220407_03	Hot Shots Sports Mini	2023	15	1	0	833.00	00.0	490.00	0.00	0.00	490.00	0.00
220407_05	Hot Shots Sports Mini	2022	15	15	0	1 085 00	00.0	1 005.00	0.00	0.00	833.00	0.00
220407_06	Hot Shots Sports Juni	2022	15	0	0	0.00	00.0	00.0	00.0	0.00	1,085.00	480.00
			75	49	0	3,595.75	0.00	3,595.75	0.00	00.0	3.595.75	835.05
220408_01	Hot Shots Sports Spri	2023	20	6	C	2 840 00	o o	0				27.000
220408_02	Hot Shots Sports Spri	2023	8	0	0	0.00	00.0	2,840.00	0.00	0.00	2,840.00	1,348.00
			28	19	0	2,840.00	0.00	2,840.00	0.0	000	2.840.00	0.00
220409_01	Hot Shots Sports Jr FI	2023	20	თ	С	630 00	000	00 000	o o			
220409_02	Youth Flag Football	2023	20	0	0	0.00	00.00	00.00	00.0	0.00	630.00	86.00
			40	6	0	630.00	0.00	630.00	0.00	0.0	630.00	332.00
220410_01	Shots	2023	15	16	C	1 183 00	0	7	,			
220410_02	Shots Sports-	2023	15	15	0	1,133.00	0.0	1,183.00	0.00	0.00	1,183.00	0.00
220410_03	Shots Sports-	2023	15	15	က	1,092.00	00.0	1,072.00	0.00	0.00	1,072.00	0.00
220410 04	Shots Sports-	2023	15	12	0	944.00	00.0	944 00	0.00	0.00	1,092.00	0.00
220410_03	Hot Shots Sports- Lill	2022	15	17	0	1,174.00	0.00	1.174.00	00.0	000	1 174 00	0.00
220410_06	Shots Sports	2023	20	<del>,</del>	0	896.00	00.0	896.00	00.00	00.0	896.00	0.00
220410 06	Shots Sports-	2022	S C	<del>Σ</del> τ	0 0	1,290.50	0.00	1,290.50	0.00	0.00	1,290,50	00.0
220410_07	Shots Sports-	2023	15	ō u	<b>&gt;</b> C	994.00	0.00	994.00	0.00	00.0	994.00	0.00
			145	119	     	8,855.50	0.00	210.00 8.855.50	80.0	0.00	210.00	0.00
220411 01	Trinity Tumbling	2023	^	ч	c				9	9.0	0,655.50	0.00
220411 02	Trinity Tumbling	2023	- 1	n u	<b>&gt;</b> c	870.00	0.00	870.00	0.00	0.00	870.00	000
220411_03	Trinity Tumbling	2022	2 -	0 0	<b>&gt;</b> C	320.00	0.00	1,039.00	0.00	0.00	1,039.00	0.00
		•	16	12		2,229.00	0.00	2.229.00	00.00	00.0	320.00	0.00
220412_01	Hot Shots Sports Ga	2023	20	2	C	375 00	0	275 00			6,523.00	0.0
220412_05	Trinity Little Stars	2022	2	0	0 C	276.00	000	375.00	0.00	0.00	375.00	172.00
220412_06	Trinity Little Stars	2022	4	14	0	634.00	0.0	634.00	0.00	0.00	276.00	0.00
			26	11	0	1,285.00	00.0	1,285.00	0.00	00.00	1 285 00	0.00
220413_01 220413_02	Trinity Beginners Gy	2023	_ 1	7	0	320.00	0.00	320.00	0.00	00 0	320 00	
220413_03	Trinity Beginners Gy	2023	~ ~	N 1~	0 0	368.00	0.00	368.00	0.00	00.0	368.00	00:0
220413_04	Beginners	2023	7	- ~	0	240.00	0.0	1,422.00	0.00	0.00	1,422.00	0.00
220413_03	I rinity Beginners Gy	2022	4	4	0	680.00	0.00	680.00	0.00	0.00	240.00 680.00	240.00 0.00

# 22-23 Bottom Line Report - Detail



Activity	Description	Year	Max Count	Enrolled	W'List	Total Fees	Discount	Amount Paid	Misc Amt	Inst Pay	Profit/Loss	Refunds
220413_06	Trinity Beginners Gy	2022	33	171	0	148.00 3,178.00	0.00	148.00 3,178.00	0.00	0.00	148.00 3,178.00	0.00
220414_03	Trinity Little Warriors	2022	<b>9</b>	<b>က</b>	0	772.00	0.00	772.00	0.00	0.00	772.00	358.00 <b>358.00</b>
220415_01 220415_02 220415_03 220415_04 220415_05	Trinity Parkour Trinity Parkour Trinity Parkour Trinity Parkour Trinity Parkour	2023 2023 2023 2023 2022 2022	7 7 7 7 7 7 8 8 8	4 8 8 8 8 9 4	000000	696.00 574.00 706.00 392.00 848.00 0.00 3,216.00	0.00	696.00 574.00 706.00 392.00 848.00 0.00 3,216.00	0.00 0.00 0.00 0.00 0.00 0.00	000000000000000000000000000000000000000	696.00 574.00 706.00 392.00 848.00 0.00 3,216.00	0000
220416_01 220416_02 220416_02 220416_03	CLGTC Kindergym CLGTC Kindergym CLGTC Kindergym CLGTC Kindergym	2023 2022 2023 2023	7 6 7 7 <b>24</b>	2 6 7	00	290.00 891.00 958.00 234.00 <b>2,373.00</b>	0.00	290.00 891.00 958.00 234.00 <b>2,373.00</b>	0.00	0.00	290.00 891.00 958.00 234.00 <b>2,373.00</b>	0.00 242.00 290.00 0.00 532.00
220417_01 220417_02 220417_03	Trinity Jump Start Gy Trinity Jump Start Gy Trinity Jump Start Gy	2023 2023 2022	12 23 5	12 6 30	m	1,864.00 2,085.50 957.00 <b>4,906.50</b>	0.00	1,864.00 2,085.50 957.00 <b>4,906.50</b>	0.00	0.00	1,864.00 2,085.50 957.00 <b>4,906.50</b>	24.00 0.00 180.00 <b>204.00</b>
220418_01 220418_02 220418_03 220418_04 220418_09	Volleyball Skills & Drill Volleyball Skills & Drill Volleyball Skills & Drill Volleyball Skills & Drill EVP Volleyball Skills EVP Jr. Volleyball Skil	2023 2023 2023 2023 2022 2022	4 4 4 4 4 4 4 4 4 4 4 4 4 4 4 4 4 4 4 4	8 9 8 7 4 8 8 1 1 1 1 1 1 1 1 1 1 1 1 1 1 1 1 1	000000	297.00 468.00 327.00 783.00 486.00 882.00	0.00	297.00 468.00 327.00 783.00 486.00 882.00	0.00	0.00 0.00 0.00 0.00 0.00 0.00	297.00 468.00 327.00 783.00 486.00 882.00 3,243.00	0.00 180.75 0.00 0.00 0.00 0.00
220419_01 220419_02	Spring Break Volleyb Spring Break Volleyb	2023 2023	14 14 28	11 2	000	1,329.00 475.50 <b>1,804.50</b>	0.00	1,329.00 475.50 <b>1,804.50</b>	0.00	0.00	1,329.00 475.50 <b>1,804.50</b>	258.00 99.00 <b>357.00</b>
220421_01 220421_02 220421_03 220421_03	Hot Shots Sports Tota Hot Shots Sports Tota Hot Shots Sports Tota Hot Shots Sports Tota	2023 2023 2022 2023	15 15 20 20 <b>70</b>	8 7 21 4 4	0000	602.00 532.00 1,532.00 322.00 <b>2,988.00</b>	0.00	602.00 532.00 1,532.00 322.00 2,988.00	0.00	0.00	602.00 532.00 1,532.00 322.00 <b>2,988.00</b>	0.00 0.00 336.00 0.00 336.00
220422_01	Hot Shots Sports Pee	2023	15	6	0	618.50	0.00	618.50	0.00	0.00	618.50	93.00

CRYSTAL LAKE PARK DISTRICT

# 22-23 Bottom Line Report - Detail

0         520.50         0.00         770.00         0.00         770.00           1         770.00         0.00         770.00         0.00         770.00           2         1,270.00         0.00         1,270.00         0.00         1,270.00           3         1,270.00         0.00         1,270.00         0.00         1,385.00           1         1,134.00         0.00         1,134.00         0.00         1,344.00           1         1,134.00         0.00         1,134.00         0.00         1,134.00           1         1,134.00         0.00         1,134.00         0.00         1,134.00           1         1,134.00         0.00         0.00         0.00         1,134.00           1         1,134.00         0.00         0.00         0.00         1,134.00           1         1,134.00         0.00         0.00         0.00         1,134.00           1         1,134.00         0.00         0.00         0.00         1,134.00           1         1,134.00         0.00         0.00         0.00         0.00         1,134.00           1         1,134.00         0.00         0.00         0.00         0	Activity	Description	Year	Max Count	Enrolled	W'List	Total Fees	Discount	Amount Paid	Misc Amt	Inet Day	Drofit/I occ	Defined
Hell Shorts Sports Pee 2023 15 1 0 753.00 0.00 7770.00 0.00 7770.00 0.00 7770.00 0.00 7770.00 0.00 7770.00 0.00 7770.00 0.00 7770.00 0.00 7770.00 0.00 0.00 7770.00 0.00 0.00 7770.00 0.00 0.00 7770.00 0.00 0.00 7770.00 0.00 0.00 7770.00 0.00 0.00 1.520.00 1.520.00 1.520.00 0.00 0.00 1.520.00 1.520.00 1.520.00 0.00 0.00 1.520.00 1.520.00 1.520.00 0.00 0.00 1.520.00 1.520.00 0.00 0.00 1.520.00 1.520.00 1.520.00 0.00 0.00 1.520.00 1.520.00 0.00 0.00 0.00 0.00 0.00 0.00 0.	;	7								THE COUNTY	III Stray	LIGHTEON	Kerunas
Hot Shorts Sports Pee 2022 15 11 0 7730,0 0.00 773100 0.00 1753 00 0.00 1270 0.00 1270 0.00 1401 Shorts Sports Pee 2022 15 18 12 1735 0.00 0.00 1588 0.00 0.00 1270 0.00 1270 0.00 1401 Shorts Sports Pee 2022 20 15 18 0 1.134 0.00 0.00 1.132 0.00 0.00 0.00 1.134 0.00 0.00 0.00 1.134 0.00 0.00 0.00 1.134 0.00 0.00 0.00 1.134 0.00 0.00 0.00 0.132 0.00 0.00 0.00 0.132 0.00 0.00 0.00 0.132 0.00 0.00 0.00 0.132 0.00 0.00 0.00 0.132 0.00 0.00 0.00 0.00 0.132 0.00 0.00 0.00 0.132 0.00 0.00 0.00 0.00 0.132 0.00 0.00 0.00 0.00 0.132 0.00 0.00 0.00 0.00 0.132 0.00 0.00 0.00 0.00 0.00 0.00 0.132 0.00 0.00 0.00 0.00 0.00 0.00 0.00 0.	05	Shots Sports	2023	15	7	0	520.50	000	520 50	0	0	02002	Ċ
Hot Shots Sports Pee 2022 15 10 1730 0 00 1770 0 00 1770 0	03	Hot Shots Sports Pee	2023	15	11	· C	770.00	00.0	720.00	00.0	0.00	520.50	0.00
Hot Shots Sports Pee 2022 15 1 1 1 1 1 1 1 1 1 1 1 1 1 1 1 1 1	040	Hot Shots Sports Pee	2023	, <del>(</del>		o c	762.00	0.00	700.00	0.00	0.00	770.00	0.00
Het Shate Sports Pee 2022 20 15 158500 000 127000 135800 000 127000 135800 000 127000 135800 000 127000 135800 000 127000 135800 000 127000 135800 000 135800 000 135800 000 135800 000 1358000 000 135800 000 000 135800 000 000 000 135800 000 000 000 135800 000 000 000 135800 000 000 000 135800 000 000 000 135800 000 000 000 135800 000 000 000 135800 000 000 000 135800 000 000 000 135800 000 000 000 000 135800 000 000 000 000 135800 000 000 000 135800 000 000 000 000 135800 000 000 000 000 000 000 000 000 000	05	Hot Shots Sports Pee	2022	5 t	5 6	o (	00.00	0.00	763.00	0.00	0.00	763.00	0.00
Het Shores Sports Pee 2022 2.0 19 1935 00 000 1568 00	7.5	Shote Sports	2022	2 6	0 6	7 (	1,270.00	0.00	1,270.00	0.00	0.00	1,270.00	170.00
Het Shots Sports Fee 2022 20 19 13350 0.00 13220 0.00 13350 0.00 1	8,8	Chots Sports	2023	07	07	<b>O</b>	1,568.00	0.00	1,568.00	0.00	0.00	1.568.00	000
Hot Shorts Sports Pee 2022 20 16 1732.00 0.00 11434.00 0.00 1732.00 0.00 1732.00 0.00 1732.00 0.00 1732.00 0.00 0.00 1732.00 0.00 0.00 1732.00 0.00 0.00 0.00 1732.00 0.00 0.00 0.00 0.00 0.00 0.00 0.00	8,6	Shots sports	2022	70	19	0	1,335.00	0.00	1,335.00	0.00	00.0	133500	170.00
Hot Shots Sports yr. S. 2022 15 15 10 0.00 0.00 9,301.00 0.00 0.00 9,301.00 0.00 0.00 0.00 0.00 0.00 0.00 0.0	9,0	Hot Shots Sports Pee	2023	20	15	0	1,134.00	0.00	1.134.00	00.0	000	1 134 00	
Het Shots Sports Jr. S	\ o_	Hot Shots Sports Pee	2022	20	18	-	1,322.00	00.00	1,322,00	00.0	00.0	1,322,00	730.00
Hot Shots Sports Jr. S				155	127	က	9,301.00	0.00	9,301.00	0.00	0.00	9.301.00	863.00
Here Shorts Sports Jr. S. 2023 15 19 19 19 19 19 19 19 19 19 19 19 19 19		Sports Ir	0000		C	(							
Hot Shots Sports Jr.S. 2023 15 6 9 37100 0.00 37100 0.00 372100 0.00 4010 0.00 37100 0.00 0.00 37100 0.00 0.00 0.00 37100 0.00 0.00 0.00 0.00 0.00 0.00 0.00	5,6	Shorts of	2023	ဌ	9	0	385.00	0.00	385.00	0.00	0.00	385.00	35.00
Hot Shorts Sports 1-6 2023 15 5 0 0 371,00 0.00 0.00 0.00 0.00 0.00 0.00 0.00	7,0	Shots Sports Jr	2023	15	10	0	721.00	0.00	721.00	000	000	721 00	00.00
Hot Shots Sports J. S. 2022 15 8 6 2020 0 00 662.00 0 0 0 62.00 0 0 0 62.00 0 0 0 62.00 0 0 0 62.00 0 0 0 62.00 0 0 0 62.00 0 0 0 62.00 0 0 0 62.00 0 0 0 62.00 0 0 0 62.00 0 0 0 62.00 0 0 0 62.00 0 0 0 62.00 0 0 0 62.00 0 0 0 62.00 0 0 0 62.00 0 0 0 0 62.00 0 0 0 0 62.00 0 0 0 0 62.00 0 0 0 0 62.00 0 0 0 0 62.00 0 0 0 0 62.00 0 0 0 0 62.00 0 0 0 0 62.00 0 0 0 0 0 62.00 0 0 0 0 0 0 0 0 0 0 0 0 0 0 0 0 0 0		Sports Jr	2023	15	5	0	371.00	000	371.00	00.0	00.0	271.00	0.00
Hot Shots Sports Jr S 2022 11 13 1 955 00 000 000 000 000 000 000 000 000	40	Sports Jr	2023	15	œ	· C	602.00	9 0	00.00	0.00	0.00	371.00	0.00
Hot Shots Sports Jr. S. 2022 20 10 10 10 10 10 10 10 10 10 10 10 10 10	05	Sports Jr	2022		. 4	· •	002.00	0.0	002.00	0.00	0.00	602.00	0.00
Hot Shorts Sports Jr. S. 2022	0.5	Sports Ir	2002	- 6	5 5	- (	30.00	0.00	950.00	0.00	0.00	920.00	00.00
Hot Shots Sports T-B 2023	90	Choto Cporto L	2000	0 00	2 (	<b>O</b>	/84.00	0.00	784.00	0.00	0.00	784.00	00.0
True Shorts Sports Tries   Sports Tries   Sports Sports Tries   Sports Tries   True Shorts Tries   True Shorts Sports Tries   True Shorts Shorts Tries   True Shorts Shorts Tries   True Shorts Shorts Tries   True Shorts Shorts Tries   True Shorts Tries   True Shorts Shorts Tries   True Shorts Shorts Tries   True Shorts Shorts Tries   True Shorts Tries	8,8	Shots Sports of	2022	07	23	0	1,580.50	0.00	1,580.50	0.00	0.00	1.580.50	326.00
J. Volleyball Skills & 2023         14         87         1         6,317.50         0.00         6,317.50         0.00         6,317.50         0.00         6,317.50         0.00         6,317.50         0.00         0.00         0.00         6,317.50         0.00         0.00         0.00         0.00         6,317.50         0.00 <th< td=""><td>0,</td><td>anots aports un</td><td>2023</td><td>20</td><td>12</td><td>0</td><td>924.00</td><td>0.00</td><td>924.00</td><td>00.00</td><td>000</td><td>924 00</td><td>00.07</td></th<>	0,	anots aports un	2023	20	12	0	924.00	0.00	924.00	00.00	000	924 00	00.07
Jr. Volleyball Skills & 2023         14         10         1,085.25         0.00         1,085.25         0.00         1,085.25         0.00         1,085.25         0.00         1,085.25         0.00         1,085.25         0.00         1,085.25         0.00         1,085.25         0.00         1,085.25         0.00         1,085.25         0.00         1,085.25         0.00         1,085.25         0.00         1,085.25         0.00         1,085.25         0.00         1,085.25         0.00         1,085.25         0.00         1,085.25         0.00         1,085.25         0.00         1,085.25         0.00         1,085.05         0.00         0.00         0.00         0.00         1,085.05         0.00         0.00         0.00         1,285.05         0.00         1,285.05         0.00         1,285.05         0.00         1,285.05         0.00         1,285.05         0.00         1,285.05         0.00         1,285.05         0.00         1,285.05         0.00         1,285.05         0.00         1,285.05         0.00         1,287.00         0.00         1,287.00         0.00         1,287.00         0.00         1,287.00         0.00         1,287.00         0.00         1,287.00         0.00         1,287.00         0.00         0.0				131	87	-	6,317.50	0.00	6,317.50	00.0	0.00	6,317.50	361.00
Jr. Volleyball Skills & 2023         14         10         10000000         1000000         1000000         100000         1000000         100000	01	Jr. Volleyball Skills &	2023	14	10	C	1 085 25	Ċ	700	0		1	
Jr. Volleyball skills & 2023         15 15 15 15 15 15 15 15 15 15 15 15 15 1	02	Jr. Volleyball Skills &	2023	14	÷	o c	040.40	0.00	1,005.25	0.00	0.00	1,085.25	49.50
J. Volleyball Skills         2023         14         13         0         1,350,30         0.00         1,550,50         0.00         1,550,50           Jr. Volleyball Skills         2023         14         13         0         1,347,00         0.00         4,792,75         0.00         1,550,50         0.00         1,550,50           Hot Shots Sports T-B         2023         15         0	03	Ir Volleyhall Skills &	2023	<u> </u>	- <del>1</del>	<b>o</b> c	00.000	0.00	810.00	0.00	0.00	810.00	319.50
Hot Shots Sports T-B 2023 15 0 0 0 0 0 0 0 0 0 0 0 0 0 0 0 0 0 0	0.40	Ir Volleyball Skills &	2023	5 2	<u>.</u> 5	<b>&gt;</b> (	1,550.50	0.00	1,550.50	0.00	0.00	1,550.50	258.00
Hot Shots Sports T-B 2023 15 0 0 0 0 0 0 0 0 0 0 0 0 0 0 0 0 0 0		or concypan online &	5050	±  [	2		1,347.00	0.00	1,347.00	0.00	0.00	1,347.00	0.00
Hot Shorts Sports T-B				/c	84	0	4,792.75	0.00	4,792.75	0.00	00.0	4,792.75	627.00
Hot Shots Sports T-B	01	Hot Shots Sports T-B	2023	7,	c	c	c	0		ļ			
Hot Shots Sports T-B 2023 20 19 987.00 0.00 987.00 0.00 0.00 987.00 0.00 987.00 0.00 987.00 0.00 987.00 0.00 987.00 0.00 987.00 0.00 987.00 0.00 987.00 0.00 987.00 0.00 987.00 0.00 0.00 987.00 0.00 0.00 0.00 0.00 0.00 0.00 0.00	02	Hot Shots Sports T-B	2023	5 4	0 0	<b>&gt;</b> (	0.00	0.00	0.00	0.00	0.00	0.00	161.00
Hot Shorts Sports T-B 2023 20 11 0 887 00 0.00 987 00 0.00 987 00 0.00 987 00 0.00 987 00 0.00 987 00 0.00 987 00 0.00 987 00 0.00 987 00 0.00 0.00 987 00 0.00 0.00 987 00 0.00 0.00 0.00 987 00 0.00 0.00 987 00 0.00 0.00 987 00 0.00 0.00 0.00 0.00 0.00 0.00 0.00	10	Shots Sports	2023	<u>ი</u> (	ָה ל	<b>O</b> (	/14.00	0.00	714.00	0.00	0.00	714.00	00.0
Hot Shots Sports T-B	8,8	Shots Sports	2023	07	77	0	987.00	0.00	987.00	0.00	0.00	987.00	000
Cook Affer School: W   2023   16   16   16   10   2,588.00   0.00   3,822.00   0.00   3,822.00   0.00   3,822.00   0.00   3,822.00   0.00   3,822.00   0.00   3,822.00   0.00   3,822.00   0.00   3,822.00   0.00   3,822.00   0.00   3,822.00   0.00   3,822.00   0.00   3,822.00   0.00   3,822.00   0.00   0.00   3,822.00   0.	5.0	Shots Sports	2023	0 70	- 1	0	854.00	0.00	854.00	0.00	0.00	854.00	322 00
Second High School: War School: War School: War School: State School: War School: State School: St	3,	oriots aports	5077	07	16	0	1,267.00	0.00	1,267.00	0.00	0.00	1.267.00	000
ICOOK After School: W         2023         16         16         0         2,588.00         0.00         2,588.00         0.00         2,588.00         0.00         2,588.00         0.00         2,588.00         0.00         2,588.00         0.00         2,588.00         0.00         2,588.00         0.00         0.00         2,588.00         0.00         0.00         0.00         3,582.00         0.00				96	84	0	3,822.00	0.00	3,822.00	0.00	0.00	3,822.00	483.00
Cook Affer School: S   2023   15   6   0   3,582.00   0.00   3,582.00   0.00	10	iCook After School: W	2023	16	16	0	2.588.00	000	2 588 00	0	o o	0	(
Jazzy Hip Hop         2022         11         11         1         2,688.20         30.45         2,657.75         0.00         0.00         2,657.75         1,0           Jazzy Hip Hop         2023         11         0         0         0         0.00	0.5	iCook After School: S	2023	15	9	0	994.00	00.0	994 00	0.0	00.0	2,388.00	0.00
Jazzy Hip Hop         2022         11         11         1         2,688.20         30.45         2,657.75         0.00         432.00         1,0         446.00         0.00         446.00         0.00         446.00         0.00         446.00         0.00         446.00         0.00         446.00         0.00         446.00         0.00         446.00         0.00         0.00         0.00         0.00         446.00         0.00         0.00         0.00         0.00         0.00         446.00         0.00				31	22	0	3,582.00	0.00	3,582.00	0.00	0.00	3.582.00	68.00
Jazzy Hip Hop         2023         11         0         2,000.20         30,45         2,657.75         0.00         0,00         2,657.75         1,00           Baton II         2022         10         2         0         446.00         0.00         446.00         0.00         446.00         0.00         446.00         0.00         446.00         0.00         446.00         0.00         446.00         0.00         446.00         0.00         446.00         0.00         446.00         0.00         446.00         0.00         446.00         0.00         446.00         0.00         446.00         0.00         446.00         0.00         446.00         0.00         0.00         446.00         0.00         446.00         0.00         446.00         0.00         446.00         0.00         446.00         0.00         446.00         0.00         446.00         0.00         446.00         0.00         446.00         0.00         446.00         0.00         446.00         0.00         446.00         0.00         446.00         0.00         446.00         0.00         446.00         0.00         446.00         0.00         0.00         0.00         0.00         0.00         446.00         0.00         0.00	01	Jazzv Hip Hop	2022	7	7	*	00000	1,00	1	,			
Baton I         2023         10         2         0         432.00         0.00         432.00         0.00         432.00         0.00         432.00         0.00         432.00         0.00         432.00         0.00         446.00         0.00         446.00         0.00         432.00         0.00         446.00         0.00         446.00         0.00         446.00         0.00         446.00         0.00         446.00         0.00         446.00         0.00         446.00         0.00         446.00         0.00         446.00         0.00         446.00         0.00         432.00         0.00         432.00         0.00         432.00         0.00         432.00         0.00         432.00         0.00         432.00         0.00         432.00         0.00         432.00         0.00         432.00         0.00         432.00         0.00         432.00         0.00         432.00         0.00         0.00         432.00         0.00         0.00         432.00         0.00         0.00         432.00         0.00         0.00         0.00         432.00         0.00         0.00         0.00         0.00         0.00         0.00         0.00         0.00         0.00         0.00	01	Jazzy Hip Hop	2023	= ==	<u></u> C	- c	07.000,2	30.45	2,057.75	0.00	0.00	2,657.75	1,092.75
Baton I 2023 10 2 0 432.00 0.00 432.00 0.00 432.00 0.00 432.00 446.00 0.00 432.00 0.00 432.00 0.00 446.00 432.00 0.00 432.00 432.00 0.00 432.00 0.00 432.00 0.00 432.00			•	22	11	-	2.688.20	30.00	2 657 75	00.0	0.00	0.00	0.00
Baton I         2023         10         2         0         432.00         0.00         432.00         0.00         432.00           Baton II         2023         10         3         0         446.00         0.00         446.00         0.00         446.00           Baton II         2023         10         2         0         432.00         0.00         432.00         0.00         0.00         432.00					ű c	•	1,000,1	1	61.100,7	0.00	0.00	2,657.75	1,092.75
Baton II 2023 10 2 446.00 0.00 446.00 0.00 446.00 0.00 446.00 432.00 0.00 432.00 432.00 0.00 432.00	01	Baton I	2023	9 9	0.0	0	432.00	0.00	432.00	0.00	0.00	432.00	0.00
2.00 0.00 432.00 0.00 432.00 0.00 432.00	22	Baton II	2022	2 6	n c	<b>o</b> c	446.00	0.00	446.00	0.00	0.00	446.00	160.00
			207	2	7	0	432.00	0.00	432.00	0.00	00.00	432.00	0.00

# 22-23 Bottom Line Report - Detail

CRYSTAL LAKE PARK DISTRICT

	Profi	
	Inst Pay	
	Misc Amt	
	flax Count Enrolled W'List Total Fees Discount Amount Paid Misc Amt Inst Pay Profit	
	Discount	
הפקטון בוווס וופסטר	<b>Total Fees</b>	
y DOMOI	W'List	
	Enrolled	
	Max Count	!
	Year	
	Description	
	Activity	

Activity	Description	Year	Max Count	Enrolled	W'List	Total Fees	Discount	Amount Paid	Misc Amt	Inst Pay	Profit/Loss	Refunds
220711_04	Baton II	2022	<b>6</b>	-   &	0	136.00	0.00	136.00	00.00	0.00	136.00 <b>1,446.00</b>	0.00
220712_01 220712_01	Dance Divas Dance Divas	2022 2023	11 12 23	8 61	000	2,811.75 2,030.00 <b>4,841.75</b>	134.25 0.00 <b>134.25</b>	2,677.50 2,030.00 <b>4,707.50</b>	0.00	0.00	2,677.50 2,030.00 <b>4,707.50</b>	242.45 0.00 <b>242.45</b>
220713_01 220713_01	Tap/Jazz Ballet	2022	10 12 <b>22</b>	4 8 4 72	000	944.00 2,030.00 <b>2,974.00</b>	45.45 0.00 <b>45.45</b>	898.55 2,030.00 <b>2,928.55</b>	0.00	0.00	898.55 2,030.00 <b>2,928.55</b>	15.45 0.00 <b>15.45</b>
220717_01 220717_01 220717_02 220717_02	AcroDance I AcroDance II AcroDance II	2022 2023 2022 2022	11 11 17 17 17 17 17 17 17 17 17 17 17 1	11 0 2	0000	2,673.50 0.00 2,007.00 4,680.50	45.00 0.00 242.04 0.00 287.04	2,628.50 0.00 1,764.96 0.00 4,393.46	0.00	0.00	2,628.50 0.00 1,764.96 0.00 4,393.46	413.00 0.00 231.74 0.00
220718_01 220718_01	Ballet/Lyrical Ballet/Lyrical	2022 2023	10 10 20	ග ට <b>ග</b>	000	2,266.00 0.00 2,266.00	0.00	2,266.00 0.00 <b>2,266.00</b>	0.00	0.00	2,266.00 0.00 <b>2,266.00</b>	0.00
220720_01 220720_01	Hip Hop I Hip Hop I	2022	10 14 24	9 12	000	2,337.00 3,018.00 <b>5,355.00</b>	30.00 0.00 30.00	2,307.00 2,711.00 <b>5,018.00</b>	0.00	0.00	2,307.00 2,711.00 <b>5,018.00</b>	0.00 196.00 <b>196.00</b>
220721_01 220721_01	Hip Hop II Hip Hop II	2022	10 20	12 20	000	2,314.00 2,974.00 <b>5,288.00</b>	30.00 0.00 30.00	2,284.00 2,955.00 5,239.00	0.00	0.00	2,284.00 2,955.00 <b>5,239.00</b>	0.00
220722_01 220722_01	Hip Hop Tricks & Tum Hip Hop Tricks & Tum	2022	10 20 20	000	000	0.00	0.00	0.00	0.00	0.00	0.00	0.00
220744_01 220744_01	Ballet/Tap Ballet/Tap	2022	10 23	9 13	000	2,180.00 3,210.00 5,390.00	88.80 0.00 <b>88.80</b>	2,091.20 3,092.00 <b>5,183.20</b>	0.00	0.00	2,091.20 3,092.00 <b>5,183.20</b>	43.80 0.00 <b>43.80</b>
220750_01 220750_01	Performance Compan Performance Compan	2022	15	12 0 <b>2</b>	000	4,224.00 0.00 4,224.00	135.00 0.00 <b>135.00</b>	4,089.00 0.00 <b>4,089.00</b>	0.00	0.00	4,089.00 0.00 <b>4,089.00</b>	47.50 0.00 <b>47.50</b>
221017_02 221017_03 221017_03	Kids Yoga Kids Yoga Kids Yoga	2023 2022 2023	272	040	000	0.00 234.00 0.00	0.00	0.00 234.00 0.00	0.00	0.00	0.00 234.00 0.00	94.00 180.00 188.00

CRYSTAL LAKE PARK DISTRICT

## 22-23 Bottom Line Report - Detail

Activity	Description	Year	Max Count	Enrolled	W'List	Total Fees	Discount	Amount Paid	Misc Amt	Inst Pay	Profit/I ose	Dofinde
			36	4	0	234.00	0.00	234.00	0.00	0.00	234.00	462.00
221065_01	Boot Camp with Charl	2022	15 15	0	0	0.00	0.00	00.00	0.00	0.00	0.00	0.00
221220_01 221220_01	Matilda Jr Beauty and the Beast	2022 2023	30 27 <b>57</b>	23 26 <b>49</b>	000	11,850.01 12,962.55 <b>24,812.56</b>	100.00 100.00 <b>200.00</b>	11,750.01 12,707.88 <b>24,457.89</b>	0.00	0.00	11,750.01 12,707.88 <b>24,457.89</b>	0.00 1,072.92 <b>1,072.92</b>
221404_05 221404_06	Daddy Daughter Date Daddy Daughter Date	2023	105 102 <b>207</b>	115 112 <b>227</b>	4 - 10	2,991.00 3,024.00 <b>6,015.00</b>	115.00 145.00 <b>260.00</b>	2,859.00 2,879.00 <b>5,738.00</b>	0.00	0.00	2,859.00 2,879.00 <b>5,738.00</b>	0.00 200.00 <b>200.00</b>
221406_03	Mom Son Date Night	2023	141	136 136	4 4	3,602.00	120.00	3,482.00 <b>3,482.00</b>	0.00	00:00	3,482.00 <b>3,482.00</b>	538.00 <b>538.00</b>
221424_01	Galentine's Day Brun	2023	70	62	0	1,415.00	00.00	1,415.00	0.00	0.00	1,415.00	0.00
221701_05 221701_06 221701_07	Chess Scholars Chess Scholars Chess Scholars	2023 2023 2022	55 <b>5</b>	7 2 3 7	0000	921.00 400.00 541.00 <b>1,862.00</b>	00.00	921.00 400.00 541.00 <b>1,862.00</b>	0.00	0.00	921.00 400.00 541.00 <b>1,862.00</b>	0.00 0.00 0.00
221704_01 221704_01 221704_02 221704_02 221704_10 221704_11	STEAM STEAM STEAM STEAM STEAM STEAM	2023 2024 2023 2024 2023 2023	8 8 0 0 0 10 10 10 10 10 10 10 10 10 10 10	0000404	000000	0.00 0.00 0.00 0.00 576.00 576.00	0.00	0.00 0.00 0.00 0.00 576.00 0.00 576.00	0.00	0.00	0.00 0.00 0.00 576.00 0.00 576.00	0.00
221705_02 221705_03	Babysitting Training Babysitting Training	2023	9 15 24	9 15 <b>24</b>	6 5 -	795.00 1,250.00 <b>2,045.00</b>	0.00	795.00 1,250.00 <b>2,045.00</b>	0.00	0.00	795.00 1,250.00 <b>2,045.00</b>	0.00 240.00 <b>240.00</b>
221706_01 221706_03 221706_03	Magic Class Magic Class Magic Class	2023 2022 2023	30 15 30 <b>75</b>	19 16 <b>46</b>	0000	439.00 230.00 373.00 1,042.00	4.40 0.00 0.00 <b>4.40</b>	434.60 230.00 373.00 1,037.60	0.00	0.00	434.60 230.00 373.00 1,037.60	124.00 20.00 88.00 232.00
221712_02 221712_02	Valen-Science Experi Valen-Science Experi	2023 2024	4 4 🕸	000	0 0	0.00	0.00	0.00	00.00	0.00	00.00	258.00 0.00 <b>258.00</b>

# 22-23 Bottom Line Report - Detail

Activity Bottom Line Report



Activity	Description	Year	Max Count	Enrolled	W'List	Total Fees	Discount	Amount Paid	Misc Amt	Inst Pay	Profit/Loss	Refunds
221717_01 221717_01 221717_02 221717_02 221717_03 221717_03	Glitzy Girlz: Flashbac Glitzy Girlz: Flashbac Glitzy Girlz: Masquer Glitzy Girlz: Masquer Glitzy Girlz: Parent/C Glitzy Girlz: Parent/C	2023 2024 2023 2024 2023 2023	10 10 10 15 15 15	88 0 0 0 <b>16</b> 0 0 0 0 0 0 0 0 0 0 0 0 0 0 0 0 0 0 0	000000	264.00 0.00 0.00 0.00 264.00 528.00	0.00	264.00 0.00 0.00 0.00 264.00 0.00 528.00	0.00 0.00 0.00 0.00 0.00	0000	264.00 0.00 0.00 0.00 264.00 0.00 528.00	0.00 330.00 0.00 66.00 0.00
221718_01	Valen-Slime-A Stretch Self-Esteem Through	2023	10 10 15 15 15 15 15 15 15 15 15 15 15 15 15	0 0 0	0 0 0	327.00 327.00 0.00	0.00	327.00 327.00 0.00 0.00	0.00 0.00 0.00	0.00	327.00 327.00 0.00	00.00 00.00 00.00
221720_05 221720_05	New Year's Chocolat New Year's Chocolat	2023 2024	15 15 30	000	000	0.00	0.00	0.00	0.00	0.00	0.00	30.00 0.00 <b>30.00</b>
221721_01	Confidence Through	2023	= =	7 = 1	0	357.00 357.00	0.00	357.00 357.00	0.00	0.00	357.00 357.00	00.09 <b>60.00</b>
221722_01 221722_01	Tropical Island Lab, K Tropical Island Lab, K	2023 2024	6 6 7	7 0 - 7	000	219.00 0.00 <b>219.00</b>	0.00	219.00 0.00 <b>219.00</b>	0.00	0.00	219.00 0.00 <b>219.00</b>	0.00
221723_01 221723_02 221723_02 221723_03 221723_03 221723_04	Little Veterinarian Sch Little Veterinarian Sch Little Veterinarian Sch Little Veterinarian Sch Little Veterinarian Sch Little Veterinarian Sch Little Veterinarian Sch	2023 2023 2024 2023 2023 2023 2023	25 5 5 6 6 6 7 6 7 6 9 9 9 9 9 9 9 9 9 9 9 9 9	7 15 0 0 0 0 0 0 0 0 0 0 0 0 0 0 0 0 0 0	0000000	1,307.00 2,703.00 0.00 1,071.00 652.00 6,733.00	0.00	1,307.00 2,703.00 0.00 1,071.00 0.00 652.00 5,733.00	0.00	0.00 0.00 0.00 0.00 0.00 0.00	1,307.00 2,703.00 0.00 1,071.00 0.00 652.00 5,733.00	60.00 355.00 0.00 0.00 464.00 0.00 879.00
221724_01	Little Doctor School	2023	12 12	e <b>e</b>	0	447.00	0.00	447.00	0.00	0.00	447.00 <b>447.00</b>	0.00
221725_01	Wilderness Medicine	2023	12 12	9	0	894.00 <b>894.00</b>	0.00	894.00 <b>894.00</b>	0.00	0.00	894.00 <b>894.00</b>	0.00
221755_01 221755_02 221755_02	E-Sport Gaming Leag E-Sport Gaming Leag E-Sport Gaming Leag	2023 2022 2023	3 3 4 <b>22</b>	4 5 0 0 0	0000	184.00 80.00 0.00 <b>264.00</b>	13.34 0.00 0.00 13.34	170.66 80.00 0.00 250.66	0.00	0.00	170.66 80.00 0.00 250.66	26.68 104.00 0.00 130.68

Crystal Lake Park District

User: kreckamp Run Date/Time: 01/12/2024 @ 12:31 pm

# 22-23 Bottom Line Report - Detail

Activity	Description	Year	Max Count	Enrolled	W'List	Total Fees	Discount	Amount Paid	Misc Amt	Inct Day	Drofit/I occ	9.0
221903_05	Citizenship in the Nati	2023	12	4 4	0	98.00	0.00	98.00	0.00	0.00	98.00	0.00
221906 01	Icehouse	2023	; <del>ć</del>	r c	<b>)</b>	9 9	9.0	98.00	0.0	0.00	98.00	0.00
I		2424	15	0	0	0.00	0.00	0.00	0.00	0.00	0.00	120.00 <b>120.00</b>
221907_01	Prairie Perfumes	2023	15	4 4	0	116.00	0.00	116.00	0.00	0.00	116.00	0.00
221908_01	Fairy Spring Spa Wor	2023	15	00	00	0.00	0.00	0.00	0.00	0.00	00.0	58.00
221909_01 221909_02	Mother-Daughter Tea Mother-Daughter Tea	2023	24 24 <b>48</b>	22 <b>4</b>	000	710.00 710.00 <b>1,420.00</b>	0.00	710.00 710.00 <b>1,420.00</b>	0.00	0.00	710.00 710.00 1.420.00	290.00
221911_01	The Chocolatier	2023	15	<b>0</b>	0	129.00	0.00	129.00	0.00	0.00	129.00	0.00
1 1	Watercolor Painting Watercolor Painting	2023	တတ	<b>≻</b> 8	00	420.00	0.00	420.00	0.00	0.00	420.00	276.00
1 1	Watercolor Painting Watercolor Painting	2023 2023	6 /	<b>6</b> 0	00	558.00	0.00	558.00	000	0.00	498.00 558.00	0.00
230101_05 230101_06	Watercolor Painting	2022	7 '	0 (	000	0.00	0.00	00.0	0.0	0.00	0.00	0 0 0 0
1 1	Watercolor Painting	2022	-  -	001	00	348.00	0.00	348.00 0.00	0.00	0.00	348.00	0.00
	Watercolor Painting Watercolor Painting Watercolor Painting	2023 2023 2024	, , ,	0 0 0	000	406.00 0.00 0.00	0.00	406.00 0.00 0.00	0.00	0.00	0.00	0.00
			92	37	0	2,230.00	00.00	2,230.00	0.00	0.0	2,230.00	396.00
230103_01 230103_02 230103_02 230103_03	Mah Jongg-Chinese Mah Jongg-Chinese Mah Jongg-American Mah Jongg Lessons-	2023 2022 2023 2023	88888	0000	0000	0.00	00.00	00.00	00.00	00.00	00.00	120.00 90.00 380.00 0.00
230115_02 230115_02 230115_03 230115_03 230115_04 230115_04	Introduction to Waterc Introduction to Waterc Introduction to Waterc Introduction to Waterc Introduction to Waterc Introduction to Waterc	2023 2024 2023 2024 2023 2023	000000 <b>2</b>	000000 <b>0</b>	000000	0.00.00.00	0000	000000000000000000000000000000000000000	0.00	000000000000000000000000000000000000000	00.000000000000000000000000000000000000	00.00 00.00 00.00 00.00 00.00

# 22-23 Bottom Line Report - Detail

CRYSTAL LAKE PARK DISTRICT

						Control of the last of the las						
Activity	Description	Year	Max Count	Enrolled	W'List	<b>Total Fees</b>	Discount	Amount Paid Misc Amt	Misc Amt	Inst Pay	<b>Profit/Loss</b>	ď
7												
230117_01	Taco Tuesday and Bu	2023	20	20	0	145.00	1.40	143.60	0.00	0.00	143.60	
230117_01	Taco Tuesday and Bu	2024	20	0	0	0.00	0.00	0.00	0.00	0.00	0.00	

Activity	Description	Year	Max Count	Enrolled	W'List	Total Fees	Discount	Amount Paid	Misc Amt	Inst Pay	Profit/Loss	Refunds
230117_01 230117_01	Taco Tuesday and Bu Taco Tuesday and Bu	2023 2024	20 20 40	20 <b>20</b>	000	145.00 0.00 145.00	1.40 0.00 <b>1.40</b>	143.60 0.00 <b>143.60</b>	0.00	0.00	143.60 0.00 143.60	12.00 0.00 <b>12.00</b>
230118_01	Beaded Bottle Making	2023	15 12	0	0	0.00	0.00	0.00	0.00	0.00	0.00	0.00
230121_01 230121_01	Macro and Close Up Macro and Close Up	2023 2024	12 <b>24</b>	000	000	0.00	0.00	0.00	0.00	0.00	0.00	0.00
230122_01 230122_01	Photo 1 Digital SLR/M Photo 1 Digital SLR/M	2023 2024	12 <b>24</b>	000	000	0.00	0.00	0.00	0.00	0.00	0.00	286.00 0.00 <b>286.00</b>
230131_01	Beanbag Baseball So	2023	30	24 24	0	120.00	0.00	120.00	0.00	0.00	120.00	5.00
230199_01	Mickey's 100th Birthd	2023	7	0	0	0.00	0.00	0.00	0.00	0.00	0.00	322.00 <b>322.00</b>
230304_01 230304_01	Paint Nite: Pop Art Pe Paint Nite: Pop Art Pe	2023 2024	25 25 <b>50</b>	404	000	220.00 0.00 <b>220.00</b>	0.00	220.00 0.00 <b>220.00</b>	0.00	0.00	220.00 0.00 <b>220.00</b>	110.00 0.00 110.00
230314_01 230314_01	Paint Nite: Charcuteri Paint Nite: Charcuteri	2023 2024	25 25 <b>50</b>	404	000	234.00 0.00 <b>234.00</b>	0.00	234.00 0.00 234.00	0.00	0.00	234.00 0.00 <b>234.00</b>	0.00
230324_01 230324_01	Paint Nite: Family Pai Paint Nite: Family Pai	2023 2024	25 25 <b>50</b>	000	000	0.00	0.00	0.00	0.00	0.00	0.00	120.00 0.00 <b>120.00</b>
230410_01 230410_02 230410_03	Snow Volleyball - 4 p Snow Volleyball - 2 p Snow Volleyball - 2 p	2023 2023 2023	4 4 4 2	0000	0000	0.00	0.00	0.00	0.00	0.00	0.00	160.00 0.00 0.00 160.00
230412_01 230412_02 230412_03 230412_04 230412_05	Chili Open (8am) Chili Open (8:06am) Chili Open (8:12am) Chili Open (8:18am) Chili Open (8:24am) Chili Open (8:30am)	2023 2023 2023 2023 2023 2023		00000	00000	0.00	0.00	0.00	0.00	0.00	0.00	250.00 250.00 0.00 250.00 125.00 250.00



## 22-23 Bottom Line Report - Detail

Activity Bottom Line Report

Activity	Description	Year	Max Count	Enrolled	W'List	Total Fees	Discount	Amount Paid	Misc Amt	Inst Pav	Profit/I oss	Pofunde
							1			6	101101010	Spinion
230412_07	Chili Open (8:36am)	2023	τ-	0	С	000	000				0	0
230412 08	Chili Open (8.42am)	2023	-	· c	) C		9 6	00.0	0.00	0.00	0.00	0.00
230412 09	Chili Open (8.48am)	2003	٠.	o c	0 0	0.0	0.00	0.00	0.00	0.00	0.00	0.00
230412 10	000	2022	- •	<b>o</b> c	> 0	0.00	0.00	0.00	0.00	0.00	0.00	250.00
220412 14		2023	- ,	<b>)</b>	0	0.00	0.00	0.00	0.00	0.00	0.00	500.00
230412 11		2023	-	0	0	0.00	00.0	0.00	0.00	0.00	0.00	500 00
230412_12	Oben	2023	-	0	0	0.00	0.00	0.00	00.00	000	000	500 00
	Open	2023	-	0	0	00.00	0.00	000	000	000	000	250.00
_	Chili Open (9:18am)	2023	_	0	0	00.0	000	000	00.0	9 6	0.0	250.00
230412 15	Chili Open (9:24am)	2023	_	C	· C	000	00.0	8 6	0.0	0.00	0.00	250.00
230412_16		2023	•	0 0	0 0	00.0	0.00	0.00	0.00	0.00	0.00	250.00
		2020	- •	<b>&gt;</b> (	<b>)</b> (	0.00	0.00	0.00	0.00	0.00	0.00	250.00
230412	ind o	2023	-	0	0	0.00	0.00	00.0	0.00	0.00	0.00	250 00
230412_18	Oben	2023	ς-	0	0	0.00	0.00	0.00	0.00	000	000	250.00
	Open (	2023	-	0	0	0.00	00.00	00.0	000	00.0	900	250.00
230412_20	Chili Open (9:54am)	2023	-	0	0	000	000	00.0		00.0	00.0	250.00
- 1	Chili Open (10am)	2023	•	0	C	000	00.0	00.0	9.0	0.00	0.00	250.00
230412 22	Chili Open (10:06am)	2023	•	C	) C	00.0	9 0	00.0	0.0	0.00	0.00	250.00
230412_23	Open (	2023	•	0 0	0 0	00.0	0.0	0.00	0.00	0.00	0.00	250.00
	0000	2020		o 0	<b>&gt;</b> (	0.00	0.00	0.00	0.00	0.00	0.00	250.00
	Obeil	2023	,- ,	0	0	0.00	0.00	0.00	0.00	0.00	0.00	250.00
	Open (	2023	τ-	0	0	0.00	0.00	0.00	0.00	0.00	000	250.00
	Open (	2023	_	0	0	0.00	0.00	000	000	000	000	250.00
	Chili Open (10:36am)	2023	_	0	0	0.00	00.00	0000	00.0		0000	250.00
	Chili Open (10:42am)	2023	_	0	0	000	000	00.0		0.0	0.0	250.00
	Chili Open (10:48am)	2023	_	0	0	00.0	00.0	00.0	9.0	0.0	0.00	250.00
230412_30	Chili Open (10:54am)	2023	_	C	· C	00.0	00.0	00.0	000	0.00	0.00	250.00
230412 31	Chili Open (11am)	2023		0 0	0 0	9.0	0.0	0.0	0.00	0.00	0.00	0.00
230412 32	Chili Open (11:06am)	2023		o c	o c	0.0	0.00	0.00	0.00	0.00	0.00	250.00
	Chili Open (11:12am)	2020		<b>&gt;</b> c	<b>&gt;</b> (	0.00	0.00	0.00	0.00	0.00	0.00	250.00
230412 34	Chili Open (11:18am)	2020		<b>&gt;</b> 0	0 (	0.00	0.00	0.00	0.00	0.00	0.00	250.00
	Chili Open (11:10alli)	2023		<b>)</b>	<b>O</b>	0.00	0.00	0.00	0.00	0.00	0.00	250.00
	Chii Open (11.24am)	2023	- ,	o (	0	0.00	0.00	0.00	0.00	0.00	0.00	250.00
		2023	_	0	0	0.00	0.00	0.00	0.00	0.00	00.00	250.00
	Chill Open (11:36am)	2023	-	0	0	0.00	0.00	00.0	0.00	0.00	000	250.00
	Oben	2023	-	0	0	0.00	0.00	0.00	000	000	000	250.00
	Open (	2023	-	0	0	0.00	0.00	000	000	00.0	900	250.00
230412_40	Open	2023	_	0	0	0.00	000	000	000	90.0	9.0	250.00
230412_41	Chili Open (12pm)	2023	•	0	0	0.00	000	000	000	90.0	00.0	250.00
			41	0	0	0.00	00.0	0.00	0.00	0.00	00.0	9.875.00
230413 02	Snowbird Softball Tou	2023	α	α	c	1 600 00	ć	000	0			
						00.000,	0.00	1,000.00	0.00	0.00	1,600.00	0.00
			ю	×	0	1,600.00	0.00	1,600.00	0.00	0.00	1,600.00	0.00
230727_01	Social Ballroom	2023	30	19	0	1,134.00	0.00	1,134.00	0.00	0.00	1,134.00	172.00
70 77 1007	Social Balllooll	5072	09 <b>9</b>	97	٥	1,704.00	0.00	1,704.00	0.00	0.00	1,704.00	0.00
			3	î,	>	2,838.00	0.00	2,838.00	0.00	0.00	2,838.00	172.00

User: kreckamp Run Date/Time: 01/12/2024 @ 12:31 pm

# 22-23 Bottom Line Report - Detail

	nt Inst P	,
	Misc An	•
	Year Max Count Enrolled W'List Total Fees Discount Amount Paid Misc Amt Inst P	
· <b>Detail</b> ort	Discount	
22-23 Bottom Line Report - Detail Activity Bottom Line Report	Total Fees	
t <b>om Lin</b> ty Botton	W'List	,
22-23 Bot Activit	Enrolled	;
•	Max Count	
	Year	
DISTRICT	Description	1
PARK DISTRICT	Activity	1

Activity	Description	Year	Max Count	Enrolled	W'List	Total Fees	Discount	Amount Paid	Misc Amt	Inst Pay	Profit/Loss	Refunds
230737_01 230737_02	Line Dancing Line Dancing	2023 2023	90 30 <b>90</b>	25 26 <b>51</b>	<b>1</b> 0 0 0	1,483.00 1,572.00 <b>3,055.00</b>	0.00	1,483.00 1,572.00 3,055.00	0.00	0.00	1,483.00 1,572.00 3,055.00	358.00 156.00 <b>514.00</b>
231000_01 231000_01	Fit at 55 and Beyond- Fit at 55 and Beyond-	2022 2023	50 50 <b>100</b>	20 20 <b>40</b>	0 0	2,924.00 3,324.00 <b>6,248.00</b>	5.00	2,919.00 3,323.00 <b>6,242.00</b>	0.00	0.00	2,919.00 3,323.00 <b>6,242.00</b>	110.00 156.00 <b>266.00</b>
231003_01 231003_02 231003_02 231003_04 231003_04 231003_04 231003_05 231003_06 231003_06	Zumba Zumba Zumba Zumba Zumba Zumba Zumba Zumba Zumba Zumba	2023 2023 2023 2023 2023 2024 2024 2022 2023	\$ \$ \$ 5 5 5 5 5 5 5 5 5 5 5 5 5 5 5 5 5	υυυνουνουνουνουνουνουνουνουνουνουνουνουν		231.00 380.00 255.00 643.00 380.00 497.00 0.00 272.00 0.00 404.00 0.00 3,062.00	10.75 16.00 51.00 0.00 95.00 107.25 0.00 68.00 0.00 0.00 348.00	220.25 364.00 204.00 643.00 285.00 389.75 0.00 204.00 0.00 404.00 0.00 2,714.00	00.000000000000000000000000000000000000	0.00 0.00 0.00 0.00 0.00 0.00 0.00 0.0	220.25 364.00 204.00 643.00 285.00 389.75 0.00 204.00 0.00 404.00 0.00 2,714.00	0.00 0.00 0.00 0.00 0.00 0.00 0.00 0.0
231008_04 231008_04 231008_05 231008_05	Move It, Shake It, Lift Move It, Shake It, Lift Move It, Shake It, Lift Move It, Shake It, Lift	2021 2023 2023 2024	15 15 15 00 00 00 00 00 00 00 00 00 00 00 00 00	9 7 7 7 7 7 7 7 7 7 7 7 7 7 7 7 7 7 7 7	0000	462.00 188.00 271.00 0.00	0.00 0.00 36.75 0.00 36.75	462.00 188.00 234.25 0.00 <b>884.25</b>	0.00	0.00	462.00 188.00 234.25 0.00 <b>884.25</b>	0.00 79.50 0.00 0.00 <b>79.50</b>
231010_01 231010_01	Adult Fitness Punch P Adult Fitness Punch P	2022 2023	50 50	9 2 8	000	562.00 180.00 <b>742.00</b>	0.00	562.00 180.00 <b>742.00</b>	0.00	0.00	562.00 180.00 <b>742.00</b>	52.00 0.00 <b>52.00</b>
231015_01 231015_02 231015_02 231015_02	Kundalini Yoga Kundalini Yoga Kundalini Yoga Kundalini Yoga	2023 2022 2023 2024	12 12 12 <b>84</b>	8 4 0 0 <mark>5</mark>	0000	542.00 224.00 0.00 0.00 766.00	171.75 49.25 0.00 0.00 221.00	370.25 174.75 0.00 0.00 545.00	0.00	0.00	370.25 174.75 0.00 0.00 545.00	288.00 0.00 202.50 0.00 <b>490.50</b>
231018_01 231018_02 231018_03 231018_03 231018_03 231018_04 231018_04	Zumba Gold Zumba Gold Zumba Gold Zumba Gold Zumba Gold Zumba Gold Zumba Gold	2023 2023 2022 2023 2024 2022 2023	222222	4677099	000000	315.00 717.00 528.00 539.00 0.00 404.00 378.00	17.00 19.25 132.00 73.25 0.00 80.00 45.00	298.00 697.75 396.00 465.75 0.00 324.00	000000000000000000000000000000000000000	0.00	298.00 697.75 396.00 465.75 0.00 324.00	167.00 0.00 48.00 0.00 0.00 0.00

#### CRYSTAL LAKE PARK DISTRICT

# 22-23 Bottom Line Report - Detail

Activity Bottom Line Report

Activity	Description	Year	Max Count	Enrolled	W'List	Total Fees	Discount	Amount Paid	Misc Amt	Inst Pay	Profit/Loss	Refunds
231018_04	Zumba Gold	2024	96	0 68	0	0.00	0.00 <b>366.50</b>	0.00 <b>2,514.50</b>	0.00	0.00	0.00 <b>2,514.50</b>	0.00 <b>215.00</b>
231019_01 231019_03 231019_03 231019_04 231019_04	Fightilates Fightilates Fightilates Fightilates Fightilates	2023 2022 2023 2024 2022 2022	555555 <b>5</b>	0440000 81	000000	736.00 296.00 120.00 0.00 96.00 1,248.00	77.00 16.00 30.00 0.00 139.00	659.00 280.00 90.00 0.00 80.00 1,109.00	000000000000000000000000000000000000000	0000	659.00 280.00 90.00 0.00 80.00 1,109.00	34.00 0.00 0.00 0.00 64.00 0.00
231020_01 231020_01 231020_02 231020_02 231020_02	POUND POUND POUND POUND POUND	2023 2024 2022 2023 2023	<u> </u>	<b>n</b>	00000	0.00 0.00 0.00 271.00 0.00 271.00	0.00 0.00 0.00 29.50 0.00	0.00 0.00 0.00 241.50 0.00 241.50	000000	000000000000000000000000000000000000000	0.00 0.00 0.00 241.50 0.00 241.50	0.00 0.00 178.50 0.00 0.00
231021_02	Boot Camp with Charl	2022	15	0	0	0.00	0.00	0.00	0.00	0.00	0.00	0.00
231022_10	Healthier Knees , Hea	2023	15 15	9 9	0	<b>00.06</b>	0.00	90.00	0.00	0.00	90.06 90.00	0.00
231030_10 231030_11 231030_11 231030_11	Zumba-Zumba Tonin Zumba-Zumba Tonin Zumba-Zumba Tonin Zumba-Zumba Tonin	2023 2022 2023 2024	15 15 15 00	w 0 w 0 w	0000	433.00 0.00 204.00 0.00 <b>637.00</b>	19.25 0.00 51.00 0.00 70.25	413.75 0.00 153.00 0.00 566.75	0.00	0.00	413.75 0.00 153.00 0.00 566.75	0.00 0.00 102.00 0.00 <b>102.00</b>
231031_01 231031_02 231031_03 231031_04 231031_05 231031_07 231031_07 231031_08 231031_08 231031_08 231031_08	√ oga √ oga √ oga √ oga √ oga √ oga √ oga ✓ oga ✓ oga	2023 2023 2023 2023 2022 2024 2022 2023 2022 2023 2022 2022	55555555555555 555555555555555	r	000000000000	517.00 1,005.00 873.00 1,254.00 0.00 0.00 288.00 454.00 648.00 648.00 648.00	340.30 54.00 54.00 97.50 0.00 0.00 72.00 95.50 0.00 154.80 144.00	176.70 951.00 819.00 1,156.50 0.00 0.00 216.00 358.50 0.00 414.00 493.20 0.00 720.00	000000000000000000000000000000000000000	000000000000000000000000000000000000000	176.70 951.00 819.00 1,156.50 0.00 0.00 216.00 358.50 414.00 493.20 0.00 720.00	442.80 0.00 144.00 0.00 0.00 0.00 126.00 0.00 0.00 0.00

User: kreckamp Run Date/Time: 01/12/2024 @ 12:32 pm

# 22-23 Bottom Line Report - Detail



Activity	Description	Year	Max Count	Enrolled	W'List	Total Fees	Discount	Amount Paid	Misc Amt	Inst Pay	Profit/Loss	Refunds
231031_09 231031_09 231031_10 231031_10 231031_11 231031_11 231031_12 231031_12	Yoga Yoga Yoga Yoga Yoga Yoga Yoga	2023 2024 2022 2023 2023 2023 2023 2023	28 25 25 25 25 25 25 25 25 25 25 25 25 25	10 0 7 7 0 0 0 0 0	00000000 <b>0</b>	742.00 0.00 404.00 0.00 0.00 239.00 0.00 0.00 7,792.00	167.50 0.00 94.25 0.00 0.00 48.50 0.00 0.00 0.00	574.50 0.00 309.75 0.00 0.00 190.50 0.00 0.00 0.00	00.0 00.0 00.0 00.0 00.0 00.0 00.0 00.	0.0000000000000000000000000000000000000	574.50 0.00 309.75 0.00 0.00 190.50 0.00 0.00 0.00 6,379.65	0.00 13.50 108.00 0.00 0.00 54.00 54.00 922.80
231032_02 231032_02	Strength/Stress Yoga Strength/Stress Yoga	2022 2023	15 15 30	4 0 4	000	252.00 0.00 <b>252.00</b>	36.00 0.00 <b>36.00</b>	216.00 0.00 <b>216.00</b>	0.00	0.00	216.00 0.00 <b>216.00</b>	0.00
231033_01 231033_01 231033_02 231033_02 231033_02	Refit Refit Refit Refit	2023 2024 2022 2023 2023	12 12 15 15 15 15	00000	00000	0.00 0.00 0.00 0.00 0.00	0.00 0.00 0.00 0.00 0.00	0.00	0.00	0.00	00.00	0.00 0.00 0.00 0.00 0.00
231034_01 231034_02 231034_02	Stretch to Yin Yoga Stretch to Yin Yoga Stretch to Yin Yoga	2023 2023 2024	15 15 <b>45</b>	9 7 9	0000	713.50 460.00 0.00 1,173.50	35.00 0.00 0.00 35.00	678.50 460.00 0.00 1,138.50	0.00	0.00	678.50 460.00 0.00 1,138.50	81.00 0.00 0.00 <b>81.00</b>
231037_01 231037_10 231037_10 231037_10	Restorative and Tonin Restorative Yoga Restorative and Tonin Restorative and Tonin	2023 2022 2023 2024	15 15 15 16 60	7002	0000	687.00 0.00 340.00 0.00 1,027.00	20.00 0.00 96.00 0.00	667.00 0.00 244.00 0.00 911.00	00.00	0.00	667.00 0.00 244.00 0.00 <b>911.00</b>	0.00 64.00 0.00 0.00 <b>64.00</b>
231039_01 231039_02 231039_02	Sit, Stand and Swing Sit, Stand and Swing Sit, Stand and Swing	2023 2022 2023	15 15 <b>45</b>	4 4 9 <b>4</b>	000	376.00 240.00 408.00 <b>1,024.00</b>	18.80 30.00 68.00 <b>116.80</b>	357.20 210.00 340.00 <b>907.20</b>	0.00	0.00	357.20 210.00 340.00 <b>907.20</b>	0.00
231040_01	Valentine/Galentine Z	2023	30 30	23	0	405.00 <b>405.00</b>	3.00	402.00 <b>402.00</b>	0.00	0.00	402.00 <b>402.00</b>	0.00
231067_01 231067_02 231067_02	Beginning Yoga Beginning Yoga Beginning Yoga	2023 2023 2024	თთთ	8 7 0	000	774.00 377.00 0.00	63.00 83.50 0.00	711.00 293.50 0.00	0.00	0.00	711.00 293.50 0.00	0.00 160.00 0.00

# 22-23 Bottom Line Report - Detail

Activity	Description	Year	Max Count	Enrolled	W'List	Total Fees	Discount	Amount Paid	Misc Amt	Inst Pay	Profit/Loss	Refunds
231067_04 231067_04	Beginning Yoga Beginning Yoga	2022	12 12	4 0 <b>61</b>	000	310.00 0.00 1,461.00	77.50 0.00 <b>224.00</b>	232.50 0.00 1,237.00	0.00	0.00	232.50 0.00 1,237.00	188.00 0.00 <b>348.00</b>
231068_01 231068_04 231068_04	Stretch Yoga Stretch Yoga Stretch Yoga	2023 2023 2024	55 <b>24</b>	0 0 0 0 0 0 0 0 0 0 0 0 0 0 0 0 0 0 0	0000	540.00 382.00 0.00 <b>922.00</b>	81.00 54.00 0.00 135.00	459.00 328.00 0.00 787.00	0.00	0.00	459.00 328.00 0.00 <b>787.00</b>	0.00 108.00 0.00 108.00
231069_01	Prenatal Yoga	2022	15	00	0	0.00	0.00	0.00	0.00	00.00	0.00	0.00
231070_02 231070_02 231070_02 231070_03	All Inclusive Punch P All Inclusive Punch P All Inclusive Punch P All Inclusive Punch P	2022 2023 2024 2023	30 30 30 30 120	21 16 21	0000	530.00 0.00 0.00 1,730.00 2,260.00	0.00	530.00 0.00 0.00 1,730.00 2,260.00	0.00	0.00	530.00 0.00 0.00 1,730.00 2,260.00	200.00 0.00 0.00 0.00
231078_10 231078_10 231078_11 231078_11	Pilates on the Mat Pilates on the Mat Pilates on the Mat Pilates on the Mat	2023 2024 2022 2023	ი ი ი ი ი <mark>დ</mark>	0000	0000	0.00	0.00	00.00	0.00	0.00	0.00	0.00
231082_01 231082_02 231082_03 231082_03 231082_04 231082_04 231082_04 231082_06 231082_06	Bodypower Bodypower Bodypower Bodypower Bodypower Bodypower Bodypower Bodypower Bodypower	2023 2022 2022 2022 2022 2022 2023 2023	# # # # # # # # # # # # # # # # # # #	90 77 70 90 90	000000000000000000000000000000000000000	654.00 0.00 872.00 438.00 0.00 204.00 0.00 0.00 0.00 2,656.00	34.00 0.00 170.00 90.00 0.00 34.00 0.00 0.00 0.00	620.00 0.00 702.00 348.00 0.00 170.00 0.00 0.00 0.00 2,243.00	00.00	0.0000000000000000000000000000000000000	620.00 0.00 702.00 348.00 0.00 403.00 170.00 0.00 0.00 0.00	76.50 0.00 0.00 0.00 0.00 0.00 0.00 0.00
231086_01 231086_02 231086_02 231086_02	Barre Fitness Barre Fitness Barre Fitness Barre Fitness	2023 2022 2023 2023	100 100 100 100	20 20 20 10 10 10 10 10 10 10 10 10 10 10 10 10	0000	398.00 216.00 270.00 0.00 884.00	37.50 54.00 54.00 0.00 145.50	360.50 162.00 216.00 0.00 738.50	0.00	0.00 0.00 0.00 0.00 0.00	360.50 162.00 216.00 0.00 738.50	0.00 0.00 81.00 0.00
231088_02 231088_03	Plyo-Flow Plyo-Flow	2023 2022	12 2	ω4	00	204.00 256.00	0.00	204.00	0.00	0.00	204.00 192.00	0.00

# 22-23 Bottom Line Report - Detail

CRYSTAL LAKE PARK DISTRICT	

Activity	<b>Description</b>	Year	Max Count	Enrolled	W'List	Total Fees	Discount	Amount Paid	Misc Amt	Inst Pay	Profit/Loss	Refunds
231088_03 231088_03	Plyo-Flow Plyo-Flow	2023	12 12 <b>48</b>	0 10	000	180.00 0.00 <b>640.00</b>	45.00 0.00 109.00	135.00 0.00 <b>531.00</b>	0.00	0.00	135.00 0.00 <b>531.00</b>	0.00 0.00 <b>0.00</b>
231410_01 231410_02 231410_03 231410_04	Social Dance Night: L Social Dance Night: L Social Dance Night: C Social Dance Night: B	2023 2023 2023 2023	40 40 40 40 160	33 33 34 <b>130</b>	0000	413.00 373.00 387.00 350.00 <b>1,523.00</b>	0.00 0.00 0.00 0.00 0.00	413.00 373.00 387.00 350.00 1,523.00	0.00	0.00	413.00 373.00 387.00 350.00 1,523.00	52.00 52.00 0.00 0.00
231528_01	Shalom Wildlife Zoo a	2022	4 4	15	-	850.00 850.00	0.00	850.00 850.00	0.00	0.00	850.00 850.00	120.00 <b>120.00</b>
231529_01	Holocaust Museum a	2023	<b>ි</b>	4 <b>1</b>	0	790.00	0.00	790.00	0.00	0.00	790.00	0.00
231532_01	Into the Woods-Para	2023	<b>10</b>	10	-	910.00	0.00	910.00	0.00	0.00	910.00	0.00
231533_01	School of Rock-Para	2023	<u>13</u>	13	0	1,171.00	0.00	1,171.00	0.00	0.00	1,171.00	736.00
231534_01	Four Winds Casino-N	2023	17	17	0	994.00 <b>994.00</b>	0.00	994.00	0.00	0.00	994.00	0.00
231535_01 231535_02	Sand Bluff Bird Obser Sand Bluff Bird Obser	2023 2023	12 24 24	000	000	0.00	0.00	0.00	0.00	0.00	0.00	0.00
231536_01	Out And About For Lu	2023	<b>ග</b>	0	0	0.00	0.00	0.00	0.00	0.00	0.00	0.00
231538_01	Out And About for Lu	2023	4 <b>4</b>	17	0	212.00 <b>212.00</b>	0.00	212.00	0.00	0.00	212.00 <b>212.00</b>	0.00
231541_01	Sand Bluff Bird Obser	2023	4 <b>4</b>	<b>18</b>	<b>7</b>	00.989 686.00	7.40	678.60 <b>678.60</b>	0.00	0.00	678.60 <b>678.60</b>	227.00 <b>227.00</b>
231546_01	Springfield Trip-Land	2023	41 41	0	0	0.00	0.00	0.00	0.00	0.00	0.00	3,764.50 3,764.50
231601_03 231601_03	Garden Plots Garden Plots	2022	122 122 <b>244</b>	87 89 176	000	3,440.00 3,610.00 <b>7,050.00</b>	72.00 8.00 <b>80.00</b>	3,368.00 3,602.00 <b>6,970.00</b>	0.00	0.00 0.00 <b>0.00</b>	3,368.00 3,602.00 <b>6,970.00</b>	317.00 80.00 <b>397.00</b>

## 22-23 Bottom Line Report - Detail

CRYSTAL LAKE PARK DISTRICT

Activity Bottom Line Report

Activity	Description	Year	Max Count	Enrolled	W'List	Total Fees	Discount	Amount Paid	Misc Amt	Inst Pay	Profit/Loss	Refunds
231602_05 231602_06 231602_09 231602_10 231602_11	Flash Firewood Sale - Flash Firewood Sale -	2022 2022 2022 2022 2023 2023	10 20 20 25 15 25	0 72 72 72 72 72 72 72 72 72 72 72 72 72	00000 m	0.00 150.00 1,040.00 1,950.00 600.00 1,520.00 <b>5,260.00</b>	0.00 0.00 0.00 0.00 0.00	0.00 150.00 1,040.00 1,950.00 600.00 5,260.00	000000000000000000000000000000000000000	0.00 0.00 0.00 0.00 0.00	0.00 150.00 1,040.00 1,950.00 600.00 1,520.00 5,260.00	0.00
232346_01	Batik or Ukrainian Ea	2023	15	0	0	0.00	0.00	0.00	0.00	0.00	0.00	72.00
232347_01	Wind Chimes	2023	15	0	0	0.00	0.00	0.00	0.00	0.00	0.00	52.00 <b>52.00</b>
232348_01	Pottery/Nature Sculpti	2023	15	0	0	0.00	0.00	0.00	0.00	0.00	0.00	00.69 00.09
232349_01	Creative Journals	2023	15	0	0	0.00	0.00	0.00	0.00	0.00	0.00	27.00 <b>27.00</b>
241112_01 241112_02 241112_03 241112_04 241112_04 241112_04 241112_05 241112_06	Shotokan Pre-Karate Shotokan Pre-Karate Tuesday Shotokan Pr Shotokan Pre-Karate Thursday Shotokan P Shotokan Pre-Karate Shotokan Pre-Karate Shotokan Pre-Karate Tuesday Shotokan Pr Shotokan Pre-Karate	2023 2023 2023 2023 2023 2023 2023 2023	20 20 20 20 76	2 2 2 2 2 3	000000000	207.00 207.00 123.00 1,368.00 406.00 0.00 173.00 246.00 705.00	0.00	207.00 207.00 123.00 1,368.00 406.00 0.00 173.00 246.00 705.00	000000000000000000000000000000000000000	0.00	207.00 207.00 123.00 1,368.00 406.00 0.00 173.00 246.00 705.00	0.00 116.00 0.00 640.00 0.00 0.00 0.00 0.00
241113_01 241113_02 241113_03 241113_04 241113_05 241113_07 241113_08 241113_08 241113_08 241113_08 241113_08 241113_09	Shotokan Beginner/C Shotokan Novice/Inter Shotokan Advanced ( Shotokan Intermediat Shotokan Beginner/C Shotokan Advanced ( Beginner/Continuer ( Shotokan Beginner/C Novice/Intermediate ( Shotokan Novice/Inter Advanced (Low Purpl Shotokan Advanced ( Intermediate (Orange	2023 2023 2023 2023 2023 2022 2022 2022	4 6 0 0 0 0 0 0 0 0 0 0 0 0 0 0 0 0 0 0	4 w o 5 o r v 4 r v 4 r v o o 5	000000000000	684.00 477.00 0.00 1,346.50 1,527.00 1,098.00 529.00 745.00 566.00 266.00 0.00 1,378.00	0.00 0.00 0.00 0.00 0.00 0.00 0.00 0.0	684.00 477.00 0.00 1,346.50 1,513.75 1,098.00 529.00 745.00 566.00 266.00 0.00 1,378.00	000000000000000000000000000000000000000	0.0000000000000000000000000000000000000	684.00 477.00 0.00 1,346.50 1,513.75 1,098.00 529.00 745.00 566.00 266.00 0.00 1,378.00	583.00 0.00 0.00 0.00 0.00 0.00 0.00 0.00

User: kreckamp Run Date/Time: 01/12/2024 @ 12:32 pm

# 22-23 Bottom Line Report - Detail



Activity	Description	Year	Max Count	Enrolled	W'List	Total Fees	Discount	Discount Amount Paid	Misc Amt	Inst Pay	Profit/Loss	Refunds
241113_10 241113_11 241113_11 241113_12 241113_12	Shotokan Intermediat Beginner/Continuer ( Beginner/Continuer ( Advanced (Green & U Shotokan Advanced (	2023 2022 2023 2023 2022	20 8 20 6 6	တ ဆ ဆ ယ ယ <b>ကို</b>	00000	1,237.00 1,021.00 1,144.00 1,002.00 1,118.00	0.00 0.00 0.00 0.00 13.25	1,237.00 1,021.00 1,144.00 1,002.00 1,118.00	00.00	0.00	1,237.00 1,021.00 1,144.00 1,002.00 1,118.00	0.00 492.00 0.00 267.00 1,608.00
241117_01 241117_02 241117_03 241117_03	Hapkido Hapkido Hapkido Hapkido	2023 2023 2022 2023	12 12 12 48	1 1 1 1 1 1 1 1 1 1 1 1 1 1 1 1 1 1 1	0000	909.50 968.00 742.00 935.50 <b>3,555.00</b>	0.00	909.50 968.00 742.00 935.50 3,555.00	0.00	0.00	909.50 968.00 742.00 935.50 3,555.00	84.50 0.00 0.00 117.00
241118_01 241118_02	Women's Self Defens Women's Self Defens	2023 2023	12 <b>24</b>	20 20	000	130.00 200.00 <b>330.00</b>	0.00	130.00 200.00 <b>330.00</b>	0.00	0.00	130.00 200.00 330.00	0.00 30.00 <b>30.00</b>
241903_01	Flowering Tea Bloom	2022	10 10	6 <b>6</b>	0	162.00 <b>162.00</b>	0.00	162.00 <b>162.00</b>	0.00	0.00	162.00 <b>162.00</b>	0.00
241912_01	Candle Carving	2022	15	=======================================	0	243.00 <b>243.00</b>	0.00	243.00	0.00	0.00	243.00 243.00	105.00 <b>105.00</b>
310410_01 310410_02 310410_03 310410_04 310410_05	Hot Shots Sports Adul Hot Shots Sports Adul	2022 2022 2022 2022 2022 2022	28 8 8 8 8 9 9 9 9 9 9 9 9 9 9 9 9 9 9 9	20 19 11 13 3	000000	1,440.00 1,375.00 365.00 730.00 835.00 215.00	0.00 0.00 0.00 0.00 0.00 0.00	1,440.00 1,375.00 365.00 730.00 835.00 215.00 4,960.00	0.00 0.00 0.00 0.00 0.00	000 000 000 000 000 000	1,440.00 1,375.00 365.00 730.00 835.00 215.00 4,960.00	0.00 170.00 130.00 170.00 0.00 0.00 470.00
310411_01 310411_02	Hot Shots Sports Adul Hot Shots Sports Adul	2022	21 20 <b>41</b>	21 7 28	000	1,525.00 515.00 <b>2,040.00</b>	0.00	1,525.00 515.00 <b>2,040.00</b>	0.00	0.00	1,525.00 515.00 <b>2,040.00</b>	0.00
310412_01 310412_02	Hot Shots Sports Adul Hot Shots Sports Adul	2022	15 15 30	23 42	1 9 ~	1,595.00 1,335.00 <b>2,930.00</b>	0.00	1,595.00 1,335.00 <b>2,930.00</b>	0.00	0.00	1,595.00 1,335.00 <b>2,930.00</b>	0.00 130.00 <b>130.00</b>
310413_01 310413_02 310413_03	CLGTC Tot Movemen CLGTC Tot Movemen CLGTC Tot Movemen	2022 2022 2022	ა ი ი <b>ი</b>	ი 4 <mark>ი</mark>	<b>200</b> 0	769.00 1,002.00 668.00 <b>2,439.00</b>	0.00 29.00 0.00 <b>29.00</b>	769.00 973.00 668.00 <b>2,410.00</b>	0.00	0.00	769.00 973.00 668.00 <b>2,410.00</b>	0.00




CRYSTAL LAKE PARK DISTRICT

## 22-23 Bottom Line Report - Detail

Activity	Description	Year	Max Count	Enrolled	W'List	Total Fees	Discount	Amount Paid	Misc Amt	Inst Pay	Profit/Loss	Refunds
310701_01	Pom Skill & Techniqu	2022	12	-	0	55.00 <b>55.00</b>	00.00	55.00 <b>55.00</b>	0.00	0.00	55.00 <b>55.00</b>	220.00 <b>220.00</b>
310703_01 310703_01	AcroDance Kids AcroDance Kids	2022	10 10 20	0 0 0	000	531.00 0.00 <b>531.00</b>	0.00	531.00 0.00 <b>531.00</b>	0.00	0.00	531.00 0.00 <b>531.00</b>	72.00 0.00 <b>72.00</b>
310744_01 310744_02	Pre Ballet/Tap I Pre Ballet/Tap I	2022	12 12 <b>24</b>	20	000	622.00 563.00 <b>1,185.00</b>	0.00	622.00 563.00 1,185.00	0.00	0.00	622.00 563.00 <b>1,185.00</b>	0.00 108.00 <b>108.00</b>
310745_01 310745_01	Pre Ballet/Tap II Pre Ballet/Tap II	2022	12 12 <b>24</b>	7 0 7	000	402.00 0.00 <b>402.00</b>	0.00	402.00 0.00 <b>402.00</b>	0.00	0.00	402.00 0.00 <b>402.00</b>	0.00
310750_03 310750_04 310750_05	Dance with Me Itty Bitty Ballerina Itty Bitty Ballerina	2022 2022 2022	30	11 17 28	- + 0 <b>2</b>	652.00 639.00 419.00 1,710.00	0.00	652.00 639.00 364.00 <b>1,655.00</b>	0.00	0.00	652.00 639.00 364.00 <b>1,655.00</b>	0.00
310840_02	Beginning FUN-ginee	2022	10	<b>10</b>	00	00.73e	0.00	967.00 <b>967.00</b>	00.00	0.00	00.79e	40.00 <b>40.00</b>
310846_01 310846_02 310846_03 310846_04	Tot Rock with parents Tot Rock with parents Tot Rock with Parents Tot Rock with Parents	2022 2022 2022 2022	4 4 4 10 10 10 <b>28</b>	3 10 9 <b>72</b>	0000	250.00 142.00 480.00 456.00 1,328.00	0.00	250.00 142.00 480.00 456.00 1,328.00	0.00	0.00	250.00 142.00 480.00 456.00 1,328.00	0.00 0.00 108.00
310847_01 310847_02 310847_03 310847_04	Kid Rock 1 with Paren Kid Rock 1 with Paren Kid Rock 1 with Parent Kid Rock 1 with Parent	2022 2022 2022 2022	4 4 7 10 10 <b>28</b> 1	4 8 9 9 6	0000	196.00 142.00 284.00 274.00 896.00	0.00	196.00 142.00 284.00 274.00 <b>896.00</b>	0.00	0.00	196.00 142.00 284.00 274.00 896.00	0.00 226.00 0.00 0.00 226.00
310848_01 310848_02	Kid Rock II without pa Kid Rock II without pa	2022	9 9 8	0	000	44.00 44.00 <b>88.00</b>	0.00	44.00 44.00 <b>88.00</b>	0.00	0.00	44.00 44.00 <b>88.00</b>	0.00
310849_01 310849_02	Kid Rock III with pare Kid Rock III with pare	2022	4 12 16	<b>1</b> 9 7 <b>2 2</b>	000	176.00 284.00 <b>460.00</b>	0.00	176.00 284.00 <b>460.00</b>	0.00	0.00	176.00 284.00 <b>460.00</b>	0.00
311331_01	Preschool Summer C	2022	12	15	က	1,655.00	10.00	1,645.00	0.00	0.00	1,645.00	0.00

# 22-23 Bottom Line Report - Detail

CRYSTAL LAKE PARK DISTRICT



Activity	Description	Year	Max Count	Enrolled	W'List	Total Fees	Discount	Amount Paid	Misc Amt	Inst Pay	Profit/Loss	Refunds
311331_03 311331_04 311331_06	Preschool Summer C Preschool Summer C Preschool Summer C	2022 2022 2022	01 14	13 15 12 <b>55</b>	0 4 4 <b>E</b>	1,866.00 1,625.00 1,714.00 <b>6,860.00</b>	15.00 10.00 25.00 <b>60.00</b>	1,851.00 1,615.00 1,689.00 <b>6,800.00</b>	0.00	0.00 0.00 0.00 0.00	1,851.00 1,615.00 1,689.00 <b>6,800.00</b>	0.00 40.00 426.00 <b>466.00</b>
312308_01	Where Buffalo Roam	2022	12	0	0	0.00	0.00	0.00	0.00	0.00	0.00	90.99 <b>66.00</b>
312309_01	Fish Tales	2022	12	12	0	135.00	0.00	135.00 135.00	0.00	0.00	135.00 135.00	20.00
312310_01	Here Comes the Sun	2022	12	9	0	74.00	0.00	74.00	0.00	0.00	74.00	16.00
312311_01	The Wind & The Willo	2022	12	4 4	0	46.00	0.00	46.00 <b>46.00</b>	0.00	0.00	46.00 <b>46.00</b>	26.00
312312_01 312312_02	Sensory Fun! Sensory Fun!	2022	2 2	0 0	00	0.00	0.00	0.00	0.00	0.00	0.00	52.00 0.00
312312_03 312312_03 312312_04 312312_05	Sensory Fun! Sensory Fun! Sensory Fun! Sensory Activity Work	2022 2022 2022 2022	2 2 2 2 2 <b>2</b>	2000 0 0 0 0 0 0 0 0 0 0 0 0 0 0 0 0 0	00000	103.00 103.00 109.00 36.00 448.00	800000 800000 8000000	103.00 103.00 109.00 36.00 48.00	000000000000000000000000000000000000000	00.0	103.00 95.00 109.00 36.00 <b>448.00</b>	16.00 52.00 26.00 0.00
320201_01	Jr Lifeguard Camp	2022	<b>10</b>	ω <b>ω</b>	0	1,720.00	0.00	1,720.00	0.00	0.00	1,720.00	0.00
320214_01 320214_02 320214_03 320214_04 320214_05 320214_06 320214_07 320214_08 320214_09	Private Swim Lessons	2022 2022 2022 2022 2022 2022 2022 202	20 20 20 20 20 20 20 20 20 20 20 20 20 2	000000000	000000000	00000000000000000000000000000000000000	0.00 0.00 0.00 0.00 0.00 0.00 0.00 0.0	0.0000000000000000000000000000000000000	0.00	0.00 0.00 0.00 0.00 0.00 0.00 0.00 0.0	0.00	0.00 0.00 0.00 0.00 0.00 0.00 0.00 0.0
320326_01	Explore the Arts	2022	15	0	0	0.00	0.00	0.00	0.00	0.00	00:0	675.00 <b>675.00</b>
320327_01	Fun with Science	2022	15	13	0	975.00	0.00	975.00	0.00	0.00	975.00	0.00

# 22-23 Bottom Line Report - Detail




Activity	Description	Year	Max Count	Enrolled	W'List	Total Fees	Discount	Discount Amount Paid	Misc Amt	Inst Pay	Profit/Loss	Refunds
			15	13	0	975.00	0.00	975.00	0.00	0.00	975.00	0.00
320328_01	Are you ready for kind	2022	15	11	0	891.00 <b>891.00</b>	0.00	891.00 <b>891.00</b>	0.00	0.00	891.00	150.00 <b>150.00</b>
320330_01 320330_02 320330_03	Kids Paint Art Attack Kids Paint Art Attack Kids Paint Art Attack	2022 2022 2022	15 15 <b>3</b>	1. 4. 1. 1. 1. 1. 1. 1. 1. 1. 1. 1. 1. 1. 1.	0000	285.00 360.00 340.00 <b>985.00</b>	0.00	285.00 360.00 340.00 <b>985.00</b>	0.00	0.00	285.00 360.00 340.00 <b>985.00</b>	0.00 0.00 0.00 0.00
320401_01 320401_02 320401_03	Pee Wee Summer Te Pee Wee Summer Te Pee Wee Summer Te	2022 2022 2022	7 7 21	9000	0000	300.00 0.00 115.00 <b>415.00</b>	0.00	300.00 0.00 115.00 <b>415.00</b>	0.00	0.00	300.00 0.00 115.00 <b>415.00</b>	0.00
320402_01 320402_02 320402_03	Pee Wee Summer Te Pee Wee Summer Te Pee Wee Summer Te	2022 2022 2022	7 7 21	6 7 7 20	0000	330.00 410.00 395.00 1,135.00	0.00	330.00 410.00 395.00 1,135.00	0.00	0.00	330.00 410.00 395.00 1,135.00	0.00
320403_01 320403_02 320403_03	Pee Wee Summer Te Pee Wee Summer Te Pee Wee Summer Te	2022 2022 2022	7 7 21	2 × <del>1</del>	0000	100.00 360.00 410.00 <b>870.00</b>	0.00 0.00 10.00 10.00	100.00 360.00 400.00 <b>860.00</b>	0.00	0.00	100.00 360.00 400.00 <b>860.00</b>	0.00 200.00 100.00 <b>300.00</b>
320404_01 320404_02 320404_03	Pee Wee Summer Te Pee Wee Summer Te Pee Wee Summer Te	2022 2022 2022	7 7 21	7 8 7 7 22 22	000	383.25 415.00 395.00 1,193.25	1.65 0.00 0.00 1.65	381.60 415.00 395.00 1,191.60	0.00	0.00	381.60 415.00 395.00 1,191.60	66.80 120.00 220.00 <b>406.80</b>
320405_01 320405_02 320405_03	7-9 Beginner Summer 7-9 Beginner Summer 7-9 Beginner Summer	2022 2022 2022	7 7 21	7 7 - 211	0000	350.00 350.00 395.00 <b>1,095.00</b>	0.00	350.00 350.00 395.00 <b>1,095.00</b>	0.00	0.00	350.00 350.00 395.00 1,095.00	0.00 0.00 0.00 0.00
320406_01 320406_02 320406_03	7-9 Beginner Summer 7-9 Beginner Summer 7-9 Beginner Summer	2022 2022 2022	7 7 21	9 6 7 7	0 7 0 7	542.50 330.00 395.00 <b>1,267.50</b>	0.00 0.00 0.00 0.00	542.50 330.00 395.00 <b>1,267.50</b>	0.00	0.00	542.50 330.00 395.00 1,267.50	0.00 150.00 150.00 300.00
320407_01 320407_02 320407_03	7-9 Advanced Beginn 7-9 Advanced Beginn 7-9 Advanced Beginn	2022 2022 2022	7 7 7 21	4 & 0 0 0	0000	245.00 165.00 280.00 <b>690.00</b>	0.00	245.00 165.00 280.00 <b>690.00</b>	0.00	0.00	245.00 165.00 280.00 <b>690.00</b>	0.00

### 22-23 Bottom Line Report - Detail

CRYSTAL LAKE
PARK DISTRICT

Activity Bottom Line Report



User: kreckamp Run Date/Time: 01/12/2024 @ 12:32 pm

00.00

285.00 285.00 250.00 **820.00** 

0000

0000

0000

285.00 285.00 250.00 **820.00** 

0000

თ ი ი **ი** 

7 7 7 2

2022 2022 2022

11-13 Advanced Begi 11-13 Advanced Begi 11-13 Advanced Begi

320416\_01 320416\_02 320416\_03

285.00 285.00 250.00 **820.00**  Refunds

0.000

0.00 0.00 0.00 0.00 0.00 158.00 158.00 316.00 79.00 0.00 **79.00** 

#### Admin Users

### 22-23 Bottom Line Report - Detail

Activity Bottom Line Report

Profit/Loss	460.00 315.00 315.00 1,090.00	0.00 115.00 0.00 <b>115.00</b>	158.00 237.00 199.00 <b>594.00</b>	79.00 158.00 158.00 <b>395.00</b>	297.00 500.25 0.00 <b>797.25</b>	654.00 544.50 0.00 1,198.50	000000000000000000000000000000000000000	0.00
Inst Pay F	0.00	0.00	0.00	0.00	0.00	0.00	0.0000000000000000000000000000000000000	0.00
Misc Amt	0.00	0.00	0.00	0.00	0.00	0.00	0000 0000 0000 0000 0000 0000	0.00
Amount Paid	460.00 315.00 315.00 1,090.00	0.00 115.00 0.00 115.00	158.00 237.00 199.00 <b>594.00</b>	79.00 158.00 158.00 395.00	297.00 500.25 0.00 <b>797.25</b>	654.00 544.50 0.00 1,198.50	000000000000000000000000000000000000000	00.00
Discount	0.00	0.00	0.00	0.00	0.00	0.00	0.0000000000000000000000000000000000000	00.00
Total Fees	460.00 315.00 315.00 1,090.00	0.00 115.00 0.00 115.00	158.00 237.00 199.00 <b>594.00</b>	79.00 158.00 158.00 395.00	297.00 500.25 0.00 <b>797.25</b>	654.00 544.50 0.00 1,198.50	000000000000000000000000000000000000000	0.00
W'List	0000	0000	0000	0000	0000	0000	000000000000000000000000000000000000000	000
Enrolled	4 % % O	0-0	0 0 0 <b>0</b>	- 00 lo	ლ     დ	9 0 6	000000000000000000000000000000000000000	000
Max Count	7 7 7	7 7 21	7 7 21	7 7 7 21	20 20 20 <b>60</b>	20 20 20 <b>60</b>	000000000	000
Year	2022 2022 2022	2022 2022 2022	2022 2022 2022	2022 2022 2022	2022 2022 2022	2022 2022 2022	2022 2022 2022 2022 2022 2022 2022 202	2022 2022 2022
Description	14-18 Intermediate Dr 14-18 Intermediate Dr 14-18 Intermediate Dr	14-18 Advanced Drill 14-18 Advanced Drill 14-18 Advanced Drill	14-18 Beginner Sum 14-18 Beginner Sum 14-18 Beginner Sum	14-18 Advanced Begi 14-18 Advanced Begi 14-18 Advanced Begi	EVP® VOLLEYBALL EVP® VOLLEYBALL EVP® VOLLEYBALL	JR VOLLEYBALL SKI JR VOLLEYBALL SKI JR VOLLEYBALL SKI	West Flag Football Le South Flag Football L North Flag Football L Husmann Flag Footb Canterbury Flag Foot Woods Creek Flag Fo Indian Prairie Flag Fo Glacier Ridge Flag Fo Coventry Flag Footbal	West 1st/2nd Grade F South 1st/2nd Grade North 1st/2nd Grade
Activity	320417_01 320417_02 320417_03	320418_01 320418_02 320418_03	320419_01 320419_02 320419_03	320420_01 320420_02 320420_03	320421_01 320421_02 320421_03	320422_01 320422_02 320422_03	320426_01 320426_02 320426_03 320426_04 320426_05 320426_06 320426_07 320426_08	320427_01 320427_02 320427_03

0.00 49.50 594.00 **643.50** 


0.00 99.00 198.00 **297.00** 



0.00 0.00 864.00

### 22-23 Bottom Line Report - Detail

CRYSTAL LAKE PARK DISTRICT Activity Bottom Line Report



180.00 280.00 0.00 511.00

1,815.00 1,407.00 0.00 1,414.00

0.00

0.00

1,815.00 1,407.00 0.00 1,414.00

1,815.00 1,407.00 0.00 1,414.00

7007

24 19 19 19

2222

2022 2022 2022 2022

Hot Shots Sports Pee Hot Shots Sports Pee Hot Shots Sports Pee Hot Shots Sports Pee

320432\_01 320432\_02 320432\_03 320432\_04

### Detail

Admin Users	22-23 Bottom Line Report - D	Activity Bottom Line Report	
CRYSTALIAKE	PARK DISTRICT		

Activity	Description	Year	Max Count	Enrolled	W'List	Total Fees	Discount	Amount Paid	Misc Amt	Inst Pay	Profit/Loss	Refunds
320432_05 320432_06	Hot Shots Sports Pee Hot Shots Sports Pee	2022	20 20 <b>120</b>	13 8 <b>2</b>	00 6	819.00 573.00 <b>6,028.00</b>	0.00	819.00 573.00 <b>6,028.00</b>	0.00	0.00	819.00 573.00 <b>6,028.00</b>	756.00 366.00 <b>2,093.00</b>
320433_01 320433_02 320433_03 320433_04	Hot Shots Sports Soc Hot Shots Sports Soc Hot Shots Sports Soc Hot Shots Sports Soc	2022 2022 2022 2022	20 20 20 20 20 80	111 7 7 14	0000	1,482.00 356.50 891.00 567.00 3,296.50	0.00	1,482.00 356.50 891.00 567.00 3,296.50	0.00	00.00	1,482.00 356.50 891.00 567.00 3,296.50	0.00 62.50 150.00 374.00 <b>586.50</b>
320434_01 320434_02	Hot Shots Sports Adul Hot Shots Sports Adul	2023 2023	20 20 <b>40</b>	000	000	0.00	0.00	0.00	0.00	0.00	0.00	0.00
320444_01 320444_02 320444_03	EVP 倜A DAY AT TH EVP 倜A DAY AT TH EVP 倜A DAY AT TH	2022 2022 2022	20 20 80	0000	0000	0.00	0.00	0.00	0.00	0.00	0.00	516.00 258.00 456.00 <b>1,230.00</b>
320445_01 320445_02 320445_03 320445_04	EVP Middle School V EVP Middle School V EVP Middle School V EVP Middle School V	2022 2022 2022 2022 2022	20 20 20 20 20 80	0 4 0 0 1 1 2 1 2 1 2 1	0000	0.00 426.00 0.00 1,407.00	0.00	0.00 426.00 0.00 1,407.00 1,833.00	0.00	0.00	0.00 426.00 0.00 1,407.00 1,833.00	503.00 0.00 99.00 0.00 <b>602.00</b>
320450_01 320450_02	Hot Shots Sports Spo Hot Shots Sports Spo	2022	20 20 40	15 14 29	0 0	1,050.00 1,043.00 <b>2,093.00</b>	0.00	1,050.00 1,043.00 <b>2,093.00</b>	0.00	0.00	1,050.00 1,043.00 <b>2,093.00</b>	0.00 364.00 <b>364.00</b>
320451_01 320451_02	Hot Shots Sports Pee Hot Shots Sports Pee	2022	20 20 <b>40</b>	0 m m	000	0.00 197.00 <b>197.00</b>	0.00	0.00 197.00 <b>197.00</b>	0.00	0.00	0.00 197.00 <b>197.00</b>	70.00 292.00 <b>362.00</b>
320452_01 320452_02	Hot Shots Sports Juni Hot Shots Sports Juni	2022	20 20 40	9 8 171	000	741.00 572.00 <b>1,313.00</b>	0.00	741.00 572.00 <b>1,313.00</b>	0.00	0.00	741.00 572.00 <b>1,313.00</b>	0.00 100.00 100.00
320453_01 320453_02	Hot Shots Sports Ga Hot Shots Sports Ga	2022	20 20 40	<b>9</b>	000	198.50 0.00 <b>198.50</b>	0.00	198.50 0.00 198.50	0.00	0.00	198.50 0.00 198.50	397.00 0.00 <b>397.00</b>
320455_01 320455_02	Hot Shots Sports Tota Hot Shots Sports Tota	2022	20 20 40	14 6 20	000	1,072.00 538.00 <b>1,610.00</b>	0.00	1,072.00 538.00 <b>1,610.00</b>	0.00	0.00	1,072.00 538.00 <b>1,610.00</b>	22.00 300.00 <b>322.00</b>

# 22-23 Bottom Line Report - Detail



Activity	Description	Year	Max Count	Enrolled	W'List	Total Fees	Discount	Amount Paid	Misc Amt	Inst Pay	Profit/Loss	Refunds
320456_01 320456_02 320456_03 320456_04 320456_05 320456_06	Hot Shots Sports T-B	2022 2022 2022 2022 2022 2022 2022	20 20 20 20 20 <b>20</b>	20 112 10 9 10 7	000000	1,526.00 882.00 763.00 651.00 763.00 553.00 5,138.00	00.00 00.00 00.00 00.00	1,526.00 882.00 763.00 651.00 763.00 553.00	00.00 00.00 00.00 00.00 00.00	000000000000000000000000000000000000000	1,526.00 882.00 763.00 651.00 763.00 553.00	0.00 182.00 182.00 406.00 280.00
320457_01 320457_02 320457_03	Hot Shots Soccer Skil Hot Shots Soccer Skil Hot Shots Soccer Skil	2022 2022 2022	20 20 20 <b>60</b>	0 0 % <b>2</b>	0000	900.00 0.00 261.60 1,161.60	0.00	900.00 0.00 261.60 <b>1,161.60</b>	0.00	0.00	900.00 0.00 261.60 1,161.60	182.00 546.00 130.80 <b>858.80</b>
320458_01 320458_02 320458_03	Hot Shots Soccer Skil Hot Shots Soccer Skil Hot Shots Soccer Skil	2022 2022 2022	<b>80</b>	6 7 5	0000	608.00 828.00 494.40 <b>1,930.40</b>	0.00	608.00 828.00 494.40 <b>1,930.40</b>	0.00	0.00	608.00 828.00 494.40 1,930.40	168.00 902.00 268.20 <b>1,338.20</b>
320459_03 320459_04 320459_05	Hot Shots Sports Soc Hot Shots Sports Soc Hot Shots Sports Soc	2022 2022 2022	20 20 20 <b>60</b>	ω <del>1</del> 4 <b>23</b>	0000	946.00 1,342.00 457.60 <b>2,745.60</b>	0.00	946.00 1,342.00 457.60 <b>2,745.60</b>	0.00	0.00 0.00 0.00	946.00 1,342.00 457.60 <b>2,745.60</b>	0.00 0.00 800.80
320461_01	Skyhawks Beginning	2022	20	<b>8 8</b>	0	2,735.00	0.00	2,735.00	0.00	0.00	2,735.00	1,022.00 1,022.00
320462_01	Skyhawks Ultimate M	2022	16 <b>16</b>	16 16	00	2,670.00	0.00	2,670.00	0.00	0.00	2,670.00	1,102.00 1,102.00
320464_01	Skyhawks Track and	2022	20 <b>20</b>	15 15	0	2,693.00	0.00	2,693.00	0.00	0.00	2,693.00	1,332.00 1,332.00
320465_01 320465_02 320465_03 320465_04	Hot Shots Sports Ga Hot Shots Sports Ga Hot Shots Sports Ga Hot Shots Sports Ga	2022 2022 2022 2022	20 20 20 20 80	15 0 0 24		1,184.50 0.00 741.00 0.00 1,925.50	0.00	1,184.50 0.00 741.00 0.00 1,925.50	0.00	0.00	1,184.50 0.00 741.00 0.00 1,925.50	57.00 388.00 0.00 194.00 <b>639.00</b>
320466_01 320466_02 320466_03 320466_04 320466_05	EVP Volleyball Camp EVP Volleyball Camp EVP Volleyball Camp EVP Volleyball Camp EVP Volleyball Camp	2022 2022 2022 2022 2022	30 30 30 30 30 <b>150</b>	7 0 <b>4</b>		753.00 0.00 753.00 0.00 0.00 1,506.00	0.00	753.00 0.00 753.00 0.00 0.00 1,506.00	0.00	0.00 0.00 0.00 0.00 0.00	753.00 0.00 753.00 0.00 0.00 1,506.00	258.00 456.00 0.00 912.00 198.00

### 22-23 Bottom Line Report - Detail



Activity	Description	Year	Max Count	Enrolled	W'List	Total Fees	Discount	Discount Amount Paid	Misc Amt	Inst Pay	Profit/Loss	Refunds
320467_01 320467_02 320467_03 320467_04 320467_04	Volleyball Camps - E Volleyball Camps - E Volleyball Camps - E Volleyball Camps - E Volleyball Camps - E	2022 2022 2022 2022 2022	6 6 6 6 6 6 6 6 6 6 6 6 6 6 6 6 6 6 6	00000	00000	0000	00.00	00.00 00.00 00.00 00.00	00.00	0.00	0.0000	99.00 516.00 0.00 0.00 0.00 <b>615.00</b>
320468_01 320468_02	Hot Shots Sports Flag Hot Shots Sports Flag	2022	10 16 <b>26</b>	10 16 <b>26</b>	0 0 0	1,031.00 1,888.00 <b>2,919.00</b>	0.00	1,031.00 1,888.00 <b>2,919.00</b>	0.00	0.00	1,031.00 1,888.00 <b>2,919.00</b>	690.00 1,214.00 1,904.00
320469_01 320469_02	Hot Shots Sports Bas Hot Shots Sports Bas	2022	20 20 40	11 29	000	2,347.00 1,337.00 <b>3,684.00</b>	0.00	2,347.00 1,337.00 3,684.00	0.00	0.00	2,347.00 1,337.00 3,684.00	250.00 150.00 <b>400.00</b>
320470_01 320470_02	Hot Shots Sports Lil D Hot Shots Sports Lil D	2022	20 20 40	41 44 28	000	1,064.00 952.50 <b>2,016.50</b>	0.00	1,064.00 952.50 <b>2,016.50</b>	0.00	0.00	1,064.00 952.50 <b>2,016.50</b>	140.00 279.00 <b>419.00</b>
320471_01 320471_02	Hot Shots Sports Bas Hot Shots Sports Bas	2022	20 20 <b>40</b>	11 29	- 0	2,103.00 1,309.00 <b>3,412.00</b>	0.00	2,103.00 1,309.00 <b>3,412.00</b>	0.00	0.00	2,103.00 1,309.00 <b>3,412.00</b>	1,032.00 712.00 <b>1,744.00</b>
320472_01 320472_02	Hot Shots Sports Tota Hot Shots Sports Tota	2022	20 20 <b>40</b>	20 17 37	700	3,020.00 2,375.00 <b>5,395.00</b>	0.00	3,020.00 2,375.00 <b>5,395.00</b>	0.00	0.00	3,020.00 2,375.00 <b>5,395.00</b>	540.00 620.00 <b>1,160.00</b>
320473_01 320473_02	Hot Shots Sports Tota Hot Shots Sports Tota	2022	20 20 <b>40</b>	14 22	000	1,200.00 1,930.00 3,130.00	0.00	1,200.00 1,930.00 3,130.00	00.00	0.00	1,200.00 1,930.00 3,130.00	405.00 270.00 <b>675.00</b>
320475_01	Trinity Parent and Tot	2022	<b>2</b>	က <b>က</b>	0	426.00 <b>426.00</b>	0.00	426.00 <b>426.00</b>	0.00	0.00	426.00 <b>426.00</b>	276.00 <b>276.00</b>
320476_01	Trinity Gymnastics Ju	2022	8 8	∞ ∞	- -	1,168.00	0.00	1,168.00 1,168.00	0.00	0.00	1,168.00	348.00 348.00
320477_01 320477_02	Trinity Beginners Gy Trinity Beginners Gy	2022	8 8 <b>9</b>	8 0 <b>8</b>	000	1,272.00 0.00 <b>1,272.00</b>	0.00	1,272.00 0.00 <b>1,272.00</b>	0.00	0.00	1,272.00 0.00 <b>1,272.00</b>	0.00
320478_01	Trinity Little Warriors	2022	<b>ω</b>	7	0	00.996 00.996	0.00	00.996 00.996	0.00	0.00	<b>00.996</b>	940.00 <b>940.00</b>

# 22-23 Bottom Line Report - Detail



Activity	Description	Year	Max Count	Enrolled	W'List	Total Fees	Discount	Amount Paid	Misc Amt	Inst Pay	Profit/Loss	Refunds
320479_01 320479_02	Trinity Little Stars Trinity Little Stars	2022	8 8 <b>9</b>	0- -	000	0.00 144.00 <b>144.00</b>	0.00	0.00 144.00 <b>144.00</b>	0.00	0.00	0.00 144.00 <b>144.00</b>	0.00
320481_01 320481_02	Trinity Parkour Trinity Parkour	2022 2022	8 8 <b>9</b>	2 5	000	374.00 806.00 <b>1,180.00</b>	0.00	374.00 806.00 1,180.00	0.00	0.00	374.00 806.00 1,180.00	0.00 160.00 <b>160.00</b>
320482_01 320482_02	Trinity Parkour Camp Trinity Parkour Camp	2022	4 8 2	4 8 2	000	1,084.00 2,330.00 <b>3,414.00</b>	0.00	1,084.00 2,330.00 3,414.00	0.00	0.00	1,084.00 2,330.00 <b>3,414.00</b>	704.00 866.00 <b>1,570.00</b>
320483_01 320483_02	Trinity Tumbling Trinity Tumbling	2022	8 2 <b>10</b>	2 9	т О <b>т</b>	1,168.00 320.00 <b>1,488.00</b>	0.00	1,168.00 320.00 1,488.00	0.00	0.00	1,168.00 320.00 <b>1,488.00</b>	170.00 0.00 <b>170.00</b>
320484_01	Skyhawks Cheerleadi	2022	12	12	0	2,044.00	0.00	2,044.00	0.00	0.00	2,044.00	0.00
320485_01 320485_02	CLGTC Kindergym CLGTC Kindergym	2022 2022	7 7	-0	000	145.00 0.00 145.00	0.00	145.00 0.00 <b>145.00</b>	0.00	0.00	145.00 0.00 145.00	0.00 378.00 <b>378.00</b>
320550 01 320550 02 320550 03 320550 04 320550 06 320550 06 320550 08 320550 09 320550 10	10 & Under Golf n' Te 10 & Under Golf n' Te	2022 2022 2022 2022 2022 2022 2022 202	222222222 24 25 25 25 25 25 25 25 25 25 25 25 25 25	21	400000004	1,350.00 1,255.00 1,425.00 1,395.00 1,145.00 1,380.00 1,365.00 940.00 12,731.67	15.00 15.00 22.00 15.00 15.00 35.00 20.00 15.00 49.00 5.00	1,335.00 1,240.00 1,240.00 1,380.00 1,081.67 1,110.00 1,360.00 1,365.00 1,315.00 935.00	0.00 0.00 0.00 0.00 0.00 0.00 0.00 0.0	0.00 0.00 0.00 0.00 0.00 0.00 0.00 0.0	1,335.00 1,240.00 1,403.00 1,380.00 1,110.00 1,360.00 1,365.00 1,316.00 1,316.00 1,316.00	220.00 0.00 225.00 0.00 426.66 660.00 0.00 0.00 0.00 750.00 <b>2,281.66</b>
320569_01 320569_02 320569_03 320569_04 320569_06 320569_06 320569_07 320569_08	Junior Leaders for Pe Junior Leaders for Pe	2022 2022 2022 2022 2022 2022 2022 202	22222	0004	00000000	135.00 135.00 135.00 270.00 270.00 530.00 135.00	0.00 0.00 0.00 125.00 0.00 0.00	135.00 135.00 135.00 270.00 270.00 405.00 135.00	0000000000	0.00	135.00 135.00 135.00 270.00 270.00 405.00 135.00	0.00

# 22-23 Bottom Line Report - Detail

Activity Bottom Line Report

	Describinon	Year	Max Count	Enrolled	W'l ist	Total Fees	Discount	Amount Doid	Adian Ame			
							TIPOSEG.	Alliouilt Falu	MISC AIM	Inst Pay	Profit/Loss	Ketunds
320569_10 320569_11	Junior Leaders for Pe	2022	10	0	0	0.00	0.00	0.00	0.00	0.00	0.00	0.00
250509	Junior Leaders for Pe	2022	10	-	0	1,375.00	0.00	1,375.00	0.00	0.00	1.375.00	000
			110	41	0	3,120.00	125.00	2,995.00	0.00	0.00	2,995.00	00.0
320570_01	Junior Leaders at Juni	2022	10	2	C	270.00	0	00 026	0	c c	000	0
320570_02	Junior Leaders at Juni	2022	10	2	0	260.00	00.0	260.00	9.0	0.0	270.00	0.00
320570_03	Junior Leaders at Juni	2022	10	7	0	270.00	00.0	270.00	00.0	0.00	220.00	0.00
320570_04	Junior Leaders at Juni	2022	10	-	0	135 00	00.0	135.00	00.0	0.00	425.00	0.00
320570_05	Junior Leaders at Juni	2022	10	2	) C	260.00	00.0	260.00	00.0	0.00	135.00	0.00
320570 06	Junior Leaders at Juni	2022	9	ויג	o C	845.00	0.00	200.00	0.00	0.00	260.00	0.00
320570 07	Junior Leaders at Juni	2022	2	0 0	o c	00.00	00.0	040.00	0.00	0.00	640.00	0.00
320570 08	Junior Leaders at Juni	2022	10	·	o c	135.00	00.0	0.00	0.00	0.00	00.0	0.00
320570 09	Junior Leaders at Juni	2022	10	- c	0 C	00.00	0.0	135.00	0.00	0.00	135.00	0.00
320570 10	Junior Leaders at Juni	2022	2 5	o c	0 0	0.00	0.00	0.00	0.00	0.00	0.00	0.00
320570 11	Junior Leaders at Juni	2022	2 0	0 0	o c	00.0	0.0	0.00	0.00	0.00	0.00	0.00
			110	15		1,975.00	2.00	1,970.00	0.0	0.00	1.970.00	00.0
	Junior Leader at Seni	2022	15	4	0	520.00	5.00	515 00	0		1 00	
ı	Junior Leader at Seni	2022	15	4	C	510.00	200	202.00	00.0	000	00.00	0.00
320571 03	Junior Leader at Seni	2022	15	. ~	) C	26.00	00.0	202.00	0.00	0.00	505.00	0.00
320571 04	Junior Leader at Seni	2022	7	1 ((	o c	780.00	0.00	770.00	0.00	0.00	255.00	0.00
320571 05	Junior Leader at Seni	2022	, <del>,</del>	> <	0 0	00.00	0.00	00.07	0.00	0.00	770.00	0.00
90	linior Leader at Sepi	2022	5 4	<b>†</b> L	<b>&gt;</b> (	070.00	5.00	515.00	0.00	0.00	515.00	00.0
20	lunior I eader at Coni	2022	<u>.</u> 4	1 0	<b>&gt;</b> (	655.00	2.00	650.00	0.00	0.00	650.00	00.00
5,8	funior Leader at Sell	2002	<u>υ</u> ,	~ 0	<b>)</b>	915.00	2.00	910.00	0.00	0.00	910.00	00.00
8,8	Junior Leader at Serii	2022	<u>ი</u> ;	ו פי	0	780.00	2.00	775.00	00.0	0.00	775.00	00.00
5,0	Junior Leader at Seni	2022	ე ე	5	0	665.00	2.00	00.099	0.00	0.00	00.099	250.00
2.7	Junior Leader at Seni	2022	15	S	0	665.00	2.00	00.099	00.00	0.00	660.00	00.0
=	Junior Leader at Seni	2022	15		0	0.00	00.00	0.00	0.00	00.00	0.00	00.0
			165	48	0	6,270.00	55.00	6,215.00	0.00	0.00	6,215.00	250.00
	Counselor in Training	2022	15	•	C	135 00	0	125.00	c c	d		
	Counselor in Training	2022	15	· C	) C	00.0	00.0	23.00	0.00	0.00	135.00	0.00
	Counselor in Training	2022	, <del>(</del>	) <del>-</del>	0 0	135.00	00.0	0.00	0.00	0.00	0.00	0.00
	Counselor in Training	2022	<u>,</u>	- 0	0 0	00.020	0.00	135.00	0.00	0.00	135.00	0.00
	Counselor in Training	2022	5 t	4 4	0 0	425.00	04.00	216.00	0.00	0.00	216.00	108.00
320572 06	Counselor in Training	2022	5 4	- •	<b>&gt;</b> (	135.00	0.00	135.00	0.00	0.00	135.00	270.00
	Counselor in Training	2022	<u>.</u>	<b>–</b> c	0 (	135.00	0.00	135.00	0.00	0.00	135.00	0.00
	Counselor in Training	2022	<u>.</u>	7	0	760.00	2.00	255.00	0.00	0.00	255.00	0.00
	Counselor III Training	7077	ე ე	<b>.</b>	0	135.00	0.00	135.00	00.0	0.00	135.00	00.0
	Counselor in Training	2022	15	<b>.</b>	0	135.00	0.00	135.00	0.00	0.00	135.00	240.00
320572 11	Counselor in Training	2022	15	0 (	0	0.00	0.00	0.00	00.0	0.00	0.00	0.00
	courseior III Trairiing-	7707	15			0.00	0.00	0.00	00.00	0.00	0.00	00.0
			691	2	0	1,340.00	29.00	1,281.00	0.00	0.00	1,281.00	618.00
320573_01 F	Pee Wee Camp	2022	38	37	2	6,605.00	40.00	6,565.00	0.00	0.00	6,565.00	460.00

CRYSTAL L.

# 22-23 Bottom Line Report - Detail

CRYSTAL LAKE PARK DISTRICT

Activity	Description	Year	Max Count	Enrolled	W'List	Total Fees	Discount	Amount Paid	Misc Amt	Inst Pay	Profit/Loss	Refunds
320573_03 320573_03 320573_04 320573_05 320573_06 320573_07 320573_08 320573_09 320573_10	Pee Wee Camp Pee Wee Camp	2022 2022 2022 2022 2022 2022 2022 202	88888888888888888888888888888888888888	37 39 37 37 39 39 40 46 46	8 8 8 8 8 8 8 8 8 8 8 8 8 8 8 8 8 8 8	6,640.00 6,985.00 6,985.00 6,450.00 6,760.00 7,035.00 6,415.00 6,415.00 66,011.76	55.00 55.00 95.00 45.00 45.00 25.00 75.00 60.00 374.00	6,585.00 6,930.00 6,545.00 6,545.00 6,860.00 6,990.00 6,890.00 6,355.00 65,637.76	000000000000000000000000000000000000000	0.00 0.00 0.00 0.00 0.00 0.00 0.00 0.0	6,585.00 6,930.00 6,545.00 6,405.00 6,860.00 6,990.00 6,990.00 6,355.00 65,637.76	350.00 0.00 1,330.00 2,295.00 1,430.00 2,850.00 1,750.00 1,440.00 1,3386.00 27,021.00
320574_01 320574_02 320574_03 320574_04 320574_06 320574_06 320574_07 320574_10 320574_10	Junior Camp Junior Camp Junior Camp Junior Camp Junior Camp Junior Camp Junior Camp Junior Camp Junior Camp	2022 2022 2022 2022 2022 2022 2022 202	45 40 40 40 40 40 40 40 40 40 40 40 40 40	44 44 44 44 44 44 44 44 44 44 44 44 44	74 40 00 00 00 00 00 00 00 00 00 00 00 00	7,731.70 7,166.25 7,153.65 7,486.65 6,994.60 7,115.95 7,145.75 7,105.75 7,125.00 7,265.00 7,265.00	65.00 65.00 55.00 75.00 65.00 80.00 60.00 55.00 70.00 85.00 1,210.00	7,666.70 7,101.25 7,098.65 7,411.65 6,929.60 7,035.95 7,085.75 7,050.75 7,050.00 7,180.00 7,180.00	0.000000000000000000000000000000000000	0.00	7,666.70 7,101.25 7,098.65 7,411.65 6,929.60 7,035.95 7,085.75 7,050.75 7,050.00 7,180.00 7,180.00	430.00 1,070.00 360.00 1,070.00 1,955.00 1,565.00 2,450.00 1,395.00 1,395.00 1,395.00 30,358.00
320575_01 320575_02 320575_03 320575_04 320575_06 320575_06 320575_07 320575_09 320575_10 320575_10	Senior Camp Senior Camp Senior Camp Senior Camp Senior Camp Senior Camp Senior Camp Senior Camp Senior Camp Senior Camp	2022 2022 2022 2022 2022 2022 2022 202	43 43 43 44 45 46 46 47 508	4 4 4 4 4 4 4 4 4 4 4 4 4 4 4 4 4 4 4	0.000000000000000000000000000000000000	8,402.00 8,705.00 7,970.00 7,730.00 7,880.00 8,355.00 7,815.00 8,725.00 7,270.00 75,083.68	50.00 50.00 45.00 50.00 70.00 65.00 70.00 75.00 2,362.50 2,952.50	8,352.00 8,655.00 7,925.00 7,910.00 7,820.00 8,290.00 7,745.00 8,670.00 7,195.00 7,195.00	0.00 0.00 0.00 0.00 0.00 0.00 0.00 0.0	0.00 0.00 0.00 0.00 0.00 0.00 0.00 0.0	8,352.00 8,655.00 7,925.00 7,910.00 7,820.00 8,290.00 7,745.00 8,710.00 7,195.00 7,195.00 7,195.00	1,090.00 360.00 710.00 710.00 1,365.00 2,996.00 700.00 1,770.00 1,305.00 3,405.00 3,405.00
320576_01 320576_02 320576_03 320576_04 320576_05	Teen Camp Teen Camp Teen Camp Teen Camp Teen Camp	2022 2022 2022 2022 2022 2022	30 22 30 30 30 30 30 30 30 30 30 30 30 30 30	29 32 31 31 31	400465	6,259.20 7,126.00 7,628.00 6,578.00 3,418.00 6,588.00	30.00 40.00 75.00 55.00 30.00 55.00	6,229.20 7,086.00 7,553.00 6,523.00 3,388.00 6,533.00	00.00	000000	6,229.20 7,086.00 7,553.00 6,523.00 3,388.00 6,533.00	969.60 1,328.00 1,268.00 416.00 0.00 882.00

# 22-23 Bottom Line Report - Detail

CRYSTAL LAKE PARK DISTRICT

Activity	Description	Year	Max Count	Enrolled	W'List	Total Fees	Discount	Amount Paid	Misc Amt	Inst Pay	Profit/Loss	Refunds
320576_07 320576_08 320576_09 320576_10 320576_11	Teen Camp Teen Camp Teen Camp Teen Camp Teen Camp-All Summ	2022 2022 2022 2022 2022	30 30 30 30 315	30 30 30 30 325	100200	6,390.00 6,490.00 6,380.00 6,420.00 43,609.94	50.00 40.00 30.00 475.00	6,340.00 6,450.00 6,350.00 6,380.00 43,579.94	000000	0.00	6,340.00 6,450.00 6,350.00 6,380.00 43,579.94	1,684.00 2,581.00 1,018.00 1,907.00 686.00 12,739.60
320604_02	Cooking Camp: Super	2022	200	10	<b>∞</b>	1,928.00	0.00	1,928.00	0.00	0.00	1,928.00	344.00 <b>344.00</b>
320703_01	Hip Hop Kidz	2022	12	9	0	347.00 347.00	0.00	347.00 347.00	0.00	0.00	347.00 <b>347.00</b>	72.00
320704_02	Dance Mix	2022	12	13	-	777.00	0.00	777.00	0.00	0.00	777.00	114.00
320706_01 320706_02	Pre Ballet I Pre Ballet I	2022	12 12 <b>24</b>	5 8 13	000	275.00 491.00 <b>766.00</b>	0.00	275.00 491.00 <b>766.00</b>	0.00	0.00	275.00 491.00 <b>766.00</b>	0.00
320712_01	Dance Divas	2022	12	12	9 <b>9</b>	729.00 <b>729.00</b>	0.00	729.00 <b>729.00</b>	0.00	0.00	729.00 <b>729.00</b>	142.00 <b>142.00</b>
320717_01 320717_01 320717_02 320717_02	AcroDance I AcroDance I AcroDance II AcroDance II	2022 2023 2022 2023	5555 <mark>8</mark>	0040 <u>£</u>	0000	554.20 0.00 204.55 0.00 758.75	0.00	554.20 0.00 204.55 0.00 758.75	0.00	0.00	554.20 0.00 204.55 0.00 758.75	221.60 0.00 190.90 0.00
320720_01 320720_01	Jazzy Hip Hop Jazzy Hip Hop	2022	12 12 <b>24</b>	0 0 00	000	345.00 0.00 345.00	0.00	345.00 0.00 <b>345.00</b>	0.00	0.00	345.00 0.00 <b>345.00</b>	130.00 0.00 130.00
320721_01	Hip Hop I	2022	12	9	0	390.00 390.00	0.00	390.00	0.00	0.00	390.00 390.00	105.00 <b>105.00</b>
320722_01	Hip Hop II	2022	12	ო <b>ო</b>	0	195.00 <b>195.00</b>	0.00	195.00 <b>195.00</b>	0.00	0.00	195.00 <b>195.00</b>	0.00
320726_01 320726_01	Pre Ballet II Pre Ballet II	2022 2023	12 12 <b>24</b>	000	000	0.00	0.00	0.00	0.00	00.00	00.00	110.00 0.00 110.00
320727_01	Ballet/Lyrical	2022	12	0	0	0.00	0.00	0.00	0.00	00.00	0.00	0.00

# 22-23 Bottom Line Report - Detail



Activity	Description	Year	Max Count	Enrolled	W'List	Total Fees	Discount	Discount Amount Paid	Misc Amt	Inst Pay	Profit/Loss	Refunds
320727_01	Ballet/Lyrical	2023	12 <b>24</b>	0	0	0.00	0.00	00:00	0.00	0.00	0.00	0.00
320728_01	Baton Twirling II	2023	<b>10</b>	<b>2</b>	0	224.00 <b>224.00</b>	0.00	224.00 <b>224.00</b>	0.00	0.00	224.00 <b>224.00</b>	0.00
320730_03	First Dance Ballroom	2022	12	<b>7</b>	0	100.00	0.00	100.00	0.00	0.00	100.00	0.00
320731_01	Tap/Jazz	2022	12 12	0	0	0.00	0.00	0.00	0.00	0.00	0.00	0.00
320742_01	Ballet/Tap	2022	12 12	0	0	0.00	0.00	0.00	0.00	0.00	0.00	0.00
320750_01 320750_01	Performance Compan Performance Compan	2021 2022	20 20 <b>40</b>	8 0 8	000	882.00 964.50 <b>1,846.50</b>	0.00	882.00 964.50 <b>1,846.50</b>	0.00	0.00	882.00 964.50 <b>1,846.50</b>	0.00 195.00 <b>195.00</b>
320801_01	Dance Camp	2022	20 <b>20</b>	14 <b>14</b>	0	3,450.00	37.50 <b>37.50</b>	3,412.50	0.00	0.00	3,412.50 3,412.50	900.00 900.00
320807_02	Tiny Tots Dance Cam	2022	20	16	0	2,150.00	0.00	2,150.00	0.00	0.00	2,150.00	250.00 <b>250.00</b>
321000_01	Kids Yoga	2022	12 12	12	-	1,019.00	0.00	1,019.00	0.00	0.00	1,019.00	0.00
321706_01	Magic Class	2022	25 <b>25</b>	19	0	415.00 <b>415.00</b>	0.00	415.00 415.00	0.00	0.00	415.00	0.00
321707_01 321707_02 321707_02 321707_02	Babysitting Training Babysitting Training Babysitting Training Babysitting Training	2022 2022 2023 2023	9 16 16 57	44008	0000	1,130.00 1,130.00 0.00 0.00 2,260.00	0.00	1,130.00 1,130.00 0.00 0.00 2,260.00	0.00	0.00	1,130.00 1,130.00 0.00 0.00 2,260.00	0.00 170.00 0.00 0.00 170.00
321720_01	The Thrills and Chills	2022	12	12	0	375.00 <b>375.00</b>	0.00	375.00 375.00	0.00	0.00	375.00 375.00	116.00 116.00
321727_01 321727_01 321727_01	Back to School Bubbl Back to School Bubbl Back to School Bubbl	2022 2023 2024	ო ო ო <b>თ</b>	0000	0000	0.00	0.00	0.00	0.00	0.00	0.00	145.00 0.00 0.00 145.00

# 22-23 Bottom Line Report - Detail

Max Count Enrolled W'List
15 0 15 0 15 0 45 0
2 2 40 0 40 82 2
10 11 12 6 22 17
10 12 12
6 6 6 6 6 0 0 0 43
20 5
20 8
20 7
20 0 20 0
20 0 20 0
20 0 20 0
20 4

# 22-23 Bottom Line Report - Detail

CRYSTAL LAKE PARK DISTRICT

r a
20
2022 12 12
2022 20 20 20
2022 12 12 12
2022 12 12
2022 200
2022 35 35
2022 15 15
2022 2022 2022 7 2022 7 7 2022
2022 20 20 20
2022 2022 2022 2022 2022 2022 2022 202
2022 25 25
2022 1

# 22-23 Bottom Line Report - Detail

CRYSTAL LAKE PARK DISTRICT

							The second secon					
Activity	Description	Year	Year Max Count	Enrolled	W'List	Total Fees	Discount	Discount Amount Paid	Misc Amt	Inst Pay	Profit/Loss	Refunds
330180 02	Trail Rides for Senior	2022	_	_	0	0.00	0.00	0.00	0.00	0.00	000	000
330180 03	Trail Rides for Senior	2022	-	_	0	0.00	0.00	00.00	00.00	0.00	00.0	000
330180_04		2022	2	0	0	0.00	00.00	0.00	0.00	0.00	0.00	0.00
330180_05	Trail Rides for Senior	2022	2	0	0	0.00	0.00	0.00	0.00	0.00	00.0	000
330180_06	Trail Rides for Senior	2022	2	0	0	0.00	0.00	0.00	0.00	00.00	0.00	000
330180_07	Trail Rides for Senior	2022	2	2	0	0.00	0.00	0.00	0.00	00.00	00.00	000
330180_08	Trail Rides for Senior	2022	2	2	0	0.00	0.00	0.00	0.00	0.00	00.0	0.00
330180_09	Trail Rides for Senior	2022	7	2	0	0.00	0.00	0.00	0.00	00.00	00.00	0.00
330180_10	Trail Rides for Senior	2022	7	2	0	00.0	0.00	0.00	0.00	00.00	00.0	000
330180_11	Trail Rides for Senior	2022	2	2	0	0.00	0.00	0.00	0.00	00.00	00.00	000
330180 12	Trail Rides for Senior	2022	-	0	0	0.00	0.00	00.0	00.0	00.0	000	000
330180 13	Trail Rides for Senior	2022	0	C	<b>C</b>	000	000	000				0 0

Rides for Senior 2022 1 1 0 000 000 000 000 000 000 000	Rides for Senior         2022         1         1           Rides for Senior         2022         1         1           Rides for Senior         2022         2         0           Rides for Senior         2022         2         0           Rides for Senior         2022         2         0           Rides for Senior         2022         2         2	Describiton	- a	Max count	Enrolled	W LIST	l otal rees	Discount	Amount Paid	Misc Amt	Inst Pay	Profit/Loss	Refunds
Kiteles for Senior 2022 1 0 0 0 0 0 0 0 0 0 0 0 0 0 0 0 0	Kingles for Seminary 2022 2 1 0 000 000 000 000 000 000 000	Rides for	2022	•	<del>-</del>	0	00.00	0.00	0.00	00.0	0.00	0.00	0.00
Rides for Senior 2022 2 0 0 0 0 0 0 0 0 0 0 0 0 0 0 0 0	Kildes for Saminford         2022         2         0	Rides for	2022	_	<del>-</del>	0	0.00	0.00	0.00	0.00	0.00	0.00	0.00
Ridges for Senior 2022 2 0 0 000 000 000 000 000 000 000	Rides for Senior 2022 2 2 0 0 0 0 0 0 0 0 0 0 0 0 0 0 0	Rides for	2022	2	0	0	0.00	0.00	0.00	0.00	00.0	0.00	0.00
Rides for Senior 2022 2 2 0 000 000 000 000 000 000 000	Rides for Senior         2022         2         0	Rides for	2022	5	0	0	0.00	0.00	00.0	0.00	0.00	0.00	0.00
Ridge for Senior 2022 2 2 0 000 000 000 000 000 000 000	Rides for Senior         2022         2         0	Rides for	2022	2	0	0	0.00	0.00	0.00	0.00	00.00	0.00	00.0
Rides for Semior         2022         2         0.00	Rides for Semiror         2002         2         0	Rides for	2022	2	7	0	0.00	0.00	00.00	0.00	00.0	000	000
Rides for Semior         2022         2         0	Rides for Semior         2002         2         0	Rides for	2022	2	2	0	0.00	0.00	0.00	0.00	00.00	000	000
Rides for Semior         2022         2         0	Rides for Semior         2022         2         0	Rides for	2022	7	2	0	0.00	0.00	00.0	00.0	000	000	000
Rides for Senior         2022         2         0	Rides for Semior         2022         2         0	Rides for	2022	7	2	0	00.00	000	000	000	00.0	00.0	00.0
Rides for Senior         2022         2         0	Rides for Senior         2022         1         0	Rides for	2022	2	2	0	00.00	0.00	00.0	000	00.0	00.0	00.0
Ridges for Senior 2022 2 2 0 0 000 000 000 000 000 000 0	Rides for Senior         2022         2         0	Rides for	2022	-	0	0	00.0	00.0	000	00.0	00.0	00.0	00.0
Ridges for Senior 2022 2 2 0 000 000 000 000 000 000 000	Rides for Senior         2022         2         0	Rides for	2022	2	0	0	0.00	000	000	00.0	00.0	90.0	00.0
Ridges for Senior 2022 2 2 0 000 000 000 000 000 000 000	Ridges for Senior         2022         2         0	Rides for	2022	5	0	0	0.00	000	00.0	00.0	00.0	86	00.0
Ridges for Senior 2022 2 2 0 000 000 000 000 000 000 000	Ridges for Senior         2022         2         0	Rides for	2022	2	5	0	0.00	00.0	000	00.0	00.0	00.0	00.0
Ridges for Senior         2022         2         0	Ridges for Senior         2022         2         0.00	Rides for	2022	2	2	0	0.00	00.0	000	000	00.0	0.0	900
Ridges for Senior         2022         2         0	Rides for Senior         2022         2         0         0.00	Rides for	2022	2	7	0	0.00	0.00	00.00	00.0	000	00.0	00.0
Rides for Senior         2023         2         0	Ridges for Senior         2023         2         0	Rides for	2022	2	0	0	0.00	00.0	00.0	00.0	00.0	00.0	900
Rides for Senior         2022         2         0	Rides for Senior         2022         2         0	Rides for	2023	2	0	0	0.00	00.0	00.0	000	00.0	00.0	900
Rides for Senior         2023         2         0         0.00	Rides for Senior         2023         2         0         0.00	Rides for	2022	2	0	0	0.00	00.0	000	00.0	00.0	00.0	00.0
Rides for Senior         2022         2         0         0.00	Rides for Senior         2022         2         0	Rides for	2023	2	0	0	0.00	0.00	000	00.0	00.0	00.0	0000
Rides for Senior         2023         2         0         0.00	Rides for Senior         2023         2         0	Rides for	2022	2	0	0	00.0	00.0	00.0	00.0	00.0	00.0	00.0
Rides for Senior 2022 2 0 0.00 0.00 0.00 0.00 0.00 0.00	Rides for Senior         2022         2         0         0.00	Rides for	2023	2	0	0	0.00	00'0	00.0	00.0	00.0	00.0	0.0
Rides for Senior         2023         2         0         0.00	Rides for Senior         2023         2         0         0.00	Rides for	2022	7	0	0	0.00	00.0	0.00	000	00.0	00.0	00.0
Rides for Senior         2022         2         0         0.00	Rides for Senior         2022         2         0         0.00	Rides for	2023	2	0	0	0.00	0.00	00.00	0.00	0.00	000	00.0
Rides for Senior         2023         2         0         0.00	Rides for Senior         2023         2         0         0.00	Rides for	2022	2	0	0	0.00	0.00	0.00	0.00	0.00	0.00	0.00
Rides for Senior         2022         2         0         0.00	Rides for Senior         2022         2         0         0.00	Rides for	2023	2	0	0	0.00	0.00	0.00	0.00	0.00	0.00	0.00
Rides for Senior         2023         2         0         0.00	Rides for Senior         2023         2         0         0.00	Rides for	2022	2	0	0	0.00	0.00	0.00	0.00	0.00	00.0	0.00
Rides for Senior         2022         2         0         0.00	Rides for Senior         2022         2         0         0.00	Rides for	2023	2	0	0	0.00	0.00	00.0	00.00	0.00	000	000
Rides for Senior         2023         2         0         0.00	Rides for Senior         2023         2         0         0.00	Rides for	2022	2	0	0	0.00	0.00	00.00	0.00	0.00	000	000
Rides for Senior         2022         2         0         0.00         0.00         0.00         0.00           Rides for Senior         2023         2         0         0.00         0.00         0.00         0.00           Rides for Senior         2023         2         0         0.00         0.00         0.00         0.00           Rides for Senior         2023         2         0         0.00         0.00         0.00         0.00           Rides for Senior         2022         2         0         0.00         0.00         0.00         0.00           Rides for Senior         2022         2         0         0.00         0.00         0.00         0.00           Rides for Senior         2023         2         0         0.00         0.00         0.00         0.00           Rides for Senior         2023         2         0         0.00         0.00         0.00         0.00           Rides for Senior         2023         2         0         0.00         0.00         0.00         0.00         0.00           Rides for Senior         2023         2         0         0.00         0.00         0.00         0.00         0.00	Rides for Senior         2022         2         0         0.00	Rides for	2023	2	0	0	0.00	0.00	0.00	00.00	0.00	0.00	00.0
Rides for Senior         2023         2         0         0.00	Rides for Senior         2023         2         0         0.00	Rides for	2022	2	0	0	0.00	0.00	0.00	00.00	0.00	00.0	00.0
Rides for Senior         2022         2         0         0.00         0.00         0.00         0.00           Rides for Senior         2023         2         0         0.00         0.00         0.00         0.00           Rides for Senior         2022         2         0         0         0         0         0.00         0.00           Rides for Senior         2023         2         0         0         0         0         0         0         0           Rides for Senior         2023         2         0 </td <td>Rides for Senior         2022         2         0         0.00</td> <td>Rides for</td> <td>2023</td> <td>2</td> <td>0</td> <td>0</td> <td>0.00</td> <td>0.00</td> <td>0.00</td> <td>00.00</td> <td>0.00</td> <td>0.00</td> <td>00.0</td>	Rides for Senior         2022         2         0         0.00	Rides for	2023	2	0	0	0.00	0.00	0.00	00.00	0.00	0.00	00.0
Rides for Senior         2023         2         0         0.00	Rides for Senior         2023         2         0         0.00	Rides for	2022	2	0	0	0.00	0.00	00.00	00.00	0.00	000	000
Rides for Senior         2022         2         0         0.00         0.00         0.00         0.00           Rides for Senior         2023         2         0 <td< td=""><td>Rides for Senior         2022         2         0         0.00</td><td>Rides for</td><td>2023</td><td>2</td><td>0</td><td>0</td><td>0.00</td><td>0.00</td><td>00.00</td><td>00.0</td><td>0.00</td><td>00.0</td><td>000</td></td<>	Rides for Senior         2022         2         0         0.00	Rides for	2023	2	0	0	0.00	0.00	00.00	00.0	0.00	00.0	000
Rides for Senior         2023         2         0         0.00	Rides for Senior         2023         2         0         0.00	Rides for	2022	2	0	0	0.00	0.00	00.00	00.00	0.00	000	000
Rides for Senior         2022         2         0         0.00	Rides for Senior         2022         2         0         0.00	Rides for	2023	2	0	0	0.00	0.00	00.00	00.00	000	00.0	00.0
Rides for Senior         2023         2         0         0.00	Rides for Senior         2023         2         0         0.00	Rides for	2022	2	0	0	0.00	0.00	00.00	00.0	0.00	000	000
Rides for Senior         2022         2         0         0.00	Rides for Senior         2022         2         0         0.00	Rides for	2023	2	0	0	00.00	00.00	00.0	000	000	00.0	00.0
Rides for Senior         2023         2         0         0.00	Rides for Senior         2023         2         0         0.00	Rides for	2022	2	0	0	0.00	0.00	0.00	00.00	0.00	00.0	000
Rides for Senior         2022         2         0         0.00	Rides for Senior         2022         2         0         0.00	Rides for	2023	2	0	0	0.00	0.00	0.00	00.00	0.00	00.0	00.0
Rides for Senior         2023         2         0	Rides for Senior         2023         2         0         0.00	Rides for	2022	2	0	0	0.00	0.00	00.00	00.00	0.00	0.00	000
Rides for Senior 2022 2 0 0 0.00 0.00 0.00 0.00 0.00 0.	Rides for Senior 2022 2 0 0 0.00 0.00 0.00 0.00 0.00 0.	Rides for	2023	2	0	0	0.00	0.00	00.00	00.00	000	000	000
Rides for Senior 2023 2 0 0 0 0.00 0.00 0.00 0.00	Rides for Senior 2023 2 0 0 0.00 0.00 0.00 0.00 0.00 0.0	Rides for	2022	2	O	C	000	00.0	00.0	00.0		9 0	9.0
		Rides for	2023	1 7	0	0	0.00	000	00.0	00.0	90.0	8 6	00.0

# 22-23 Bottom Line Report - Detail



Activity	Description	Year	Max Count	Enrolled	W'List	Total Fees	Discount	Amount Paid	Misc Amt	Inst Pay	<b>Profit/Loss</b>	Refunds
330180_32 330180_33 330180_34 330180_36	Trail Rides for Senior Trail Rides for Senior Trail Rides for Senior Trail Rides for Senior	2022 2022 2022 2022 2022	2 2 2 95	25 00 27 00 00	00000	0000	00.00	000000000000000000000000000000000000000	00.00	0000	000000	00.00
330188_01 330188_02	Mah Jongg-American Mah Jongg-Chinese	2022 2022	8 9 4	& O &	000	483.00 0.00 <b>483.00</b>	0.00	483.00 0.00 483.00	0.00	0.00	483.00 0.00 <b>483.00</b>	0.00 108.00 <b>108.00</b>
330200_01 330200_02	Social Paddle Club Social Paddle Club	2022 2022	12 <b>24</b>	000	000	0.00	0.00	0.00	0.00	0.00	0.00	312.00 120.00 <b>432.00</b>
330401_01 330401_02 330401_03	Adult Beginner Summ Adult Beginner Summ Adult Beginner Summ	2022 2022 2022	7 7 7 21	4 2 2 2	0000	297.00 357.00 199.00 <b>853.00</b>	0.00	297.00 357.00 199.00 <b>853.00</b>	0.00	0.00	297.00 357.00 199.00 <b>853.00</b>	0.00
330451_01 330451_01 330451_02 330451_02 330451_03	Spring Tuesday Men' A League - Competiti Spring Tuesday Men' B League - Competiti Spring Tuesday Men' C League - Recreatio	2022 2023 2023 2023 2023 2023	8 8 8 9 9 9 9 9 9 9 9 9 9 9 9 9 9 9 9 9	88888 800 <b>2</b>	000000	1,200.00 1,320.00 3,200.00 1,785.00 0.00 2,640.00	0.00 0.00 0.00 0.00 0.00 0.00	1,200.00 1,320.00 3,200.00 1,785.00 0.00 2,640.00	0000	0.00 0.00 0.00 0.00 0.00 0.00	1,200.00 1,320.00 3,200.00 1,785.00 0.00 2,640.00	0.00 75.00 0.00 75.00 0.00 150.00
330453_01 330453_01 330453_02 330453_02 330453_03 330453_03	Spring Wednesday M A League - Competiti Spring Wednesday M B League - Competiti Spring Wednesday M C League - Recreatio	2022 2023 2022 2023 2023 2023	009907	0000	000000	2,400.00 2,400.00 2,640.00 880.00 5,920.00	0.00	0.00 0.00 2,400.00 2,640.00 880.00 5,920.00	00.00	0.00 0.00 0.00 0.00 0.00	0.00 0.00 2,400.00 2,640.00 0.00 880.00 5,920.00	0.00 0.00 0.00 150.00 50.00 200.00
330454_01 330454_01 330454_02 330454_02 330454_03 330454_03	Spring Thursday Men' A League - Competiti Spring Thursday Men' B League - Competiti Spring Thursday Men' C League - Recreatio	2022 2023 2022 2023 2023 2023	0 8 8 8 8 8 8 8 8 8	0 0 0 0 0 0 0 0 0 0 0 0 0 0 0 0 0 0 0	000000	0.00 880.00 3,200.00 3,520.00 4,400.00 15,200.00	0.00 0.00 0.00 0.00 0.00 93.00	0.00 880.00 3,200.00 3,520.00 3,200.00 4,307.00	00.00000000000000000000000000000000000	0.00	0.00 880.00 3,200.00 3,520.00 3,200.00 4,307.00	800.00 50.00 0.00 200.00 1,300.00

# 22-23 Bottom Line Report - Detail

CRYSTAL LAKE
PARK DISTRICT

Activity	Description	Year	Max Count	Enrolled	W'List	Total Fees	Discount	Amount Paid	Misc Amt	Inst Pay	Profit/Loss	Refunds
330455_01 330455_02 330455_03	Spring Friday Co-Rec Spring Friday Co-Rec Spring Friday Co-Rec	2022 2022 2022	7 7 81	4 8 8 8 4	0000	1,200.00 2,400.00 2,400.00 <b>6,000.00</b>	0.00	1,200.00 2,400.00 2,400.00 <b>6,000.00</b>	0.00	0.00 0.00 0.00 0.00	1,200.00 2,400.00 2,400.00 <b>6,000.00</b>	0.00 0.00 0.00
330456_01	Summer Women's M	2022	<b>9</b>	<b>ာ</b>	0	3,500.00	0.00	3,500.00	0.00	0.00	3,500.00	0.00
330457_01 330457_02 330457_03	Summer Men's Tuesd Summer Men's Tuesd Summer Men's Tuesd	2022 2022 2022	2 8 2 <b>2</b>	2 8 70 <b>2</b>	0000	1,600.00 6,400.00 4,000.00 <b>12,000.00</b>	0.00	1,600.00 6,400.00 4,000.00 12,000.00	0.00	0.00	1,600.00 6,400.00 4,000.00	0.00
330458_01 330458_02 330458_03	Summer Men's Wedn Summer Men's Wedn Summer Men's Wedn	2022 2022 2022	− w m m	− v v <b>o</b>	0000	800.00 4,000.00 2,400.00 7,200.00	0.00	800.00 4,000.00 2,400.00 <b>7,200.00</b>	0.00	0.00	800.00 4,000.00 2,400.00 <b>7,200.00</b>	0.00 0.00 3,200.00 3,200.00
330459_01 330459_02 330459_03	Summer Men's Thurs Summer Men's Thurs Summer Men's Thurs	2022 2022 2022	0 2 2 6	13 7 7 20	0000	0.00 10,400.00 5,600.00 <b>16,000.00</b>	0.00	0.00 10,400.00 5,600.00 <b>16,000.00</b>	0.00	0.00	0.00 10,400.00 5,600.00 16,000.00	0.00
330460_01 330460_02 330460_03	Summer Co-Rec Frid Summer Co-Rec Frid Summer Co-Rec Frid	2022 2022 2022	8 6 71	60 87 87 87 87 87 87 87 87 87 87 87 87 87	0000	2,100.00 4,200.00 6,300.00 12,600.00	0.00	2,100.00 4,200.00 6,300.00 12,600.00	0.00	0.00	2,100.00 4,200.00 6,300.00 12,600.00	0.00
330712_01	Dancing & Drinks Dat	2022	20	20	2 2	560.00	0.00	560.00	0.00	00:00	560.00 <b>560.00</b>	65.00 <b>65.00</b>
331000_01	Fit at 55 and Beyond-	2022	50	ි <b>ග</b>	0	1,050.00	0.00	1,050.00	00:00	0.00	1,050.00	0.00
331002_02 331002_03 331002_04 331002_04 331002_05 331002_05 331002_05 331002_06	Zumba Zumba Zumba Zumba Zumba Zumba Zumba Zumba	2022 2022 2022 2023 2023 2024 2022 2022	999999999 <u>4</u> 4	V00000000	000000000	674.00 0.10 0.00 0.00 0.00 0.00 0.00 0.00	38.50 51.00 0.00 0.00 0.00 0.00 0.00 0.00	572.50 623.00 0.00 0.00 0.00 0.00 0.00 0.00	000000000000000000000000000000000000000	0.0000000000000000000000000000000000000	572.50 623.00 0.00 0.00 0.00 0.00 0.00 0.00	0.00 37.50 0.00 0.00 0.00 0.00 0.00 0.00

# 22-23 Bottom Line Report - Detail

CRYSTAL LAKE PARK DISTRICT

Activity	Description	Year	fear Max Count	Enrolled	W'List	W'List Total Fees	Discount	Discount Amount Paid Misc Amt	Misc Amt	Inst Pay	Inst Pay Profit/Loss
331002_06	Zumba	2024	12	0	0	0.00	0.00		0.00	0.00	0.00
			108	13	0	1,285.00	89.50	1,195.50	0.00	0.00	1,195.50

Activity	Description	Year	Max Count	Enrolled	W'List	Total Fees	Discount	Amount Paid	Misc Amt	Inst Pay	Profit/Loss	Refunds
331002_06	Zumba	2024	108	13	0	0.00	00:00	0.00	0.00	0.00	0.00	0.00 37.50
331003_02 331003_03	Bodypower	2022	1 2 <u>1</u> 2 2 2 2 2 2 2 2 2 2 2 2 2 2 2 2 2 2 2	404	000	470.00 0.00 <b>470.00</b>	0.00	470.00 0.00 <b>470.00</b>	0.00	0.00	470.00 0.00 470.00	0.00 141.00 <b>141.00</b>
331006_01 331006_02	Zumba Gold Zumba Gold	2022	0 0 <b>2</b>	7 7	000	499.00 774.00 <b>1,273.00</b>	68.50 30.75 <b>99.25</b>	430.50 743.25 1,173.75	0.00	0.00	430.50 743.25 <b>1,173.75</b>	0.00
331010_02 331010_03 331010_06 331010_08 331010_09 331010_09	Yoga Yoga Yoga Yoga Yoga Yoga	2022 2022 2022 2022 2023 2024 2024	8 22222222	00000 <mark>%</mark>	0000000	648.00 648.00 1,188.00 661.00 0.00 0.00 3,145.00	27.00 0.00 0.00 18.00 0.00 0.00 0.00	621.00 648.00 1,188.00 643.00 0.00 0.00 0.00 3,100.00	000000000000000000000000000000000000000	0.00	621.00 648.00 1,188.00 643.00 0.00 0.00 0.00 3,100.00	0.00 0.00 0.00 0.00 0.00 0.00 0.00
331013_02	Kundalini Yoga	2022	ත <b>ිග</b>	<b>ဂ</b>	0	321.00 <b>321.00</b>	13.50	307.50 307.50	0.00	0.00	307.50 307.50	0.00
331014_01	Essential Oils	2022	2 <b>5</b>	o <b>o</b>	0	0.00	0.00 0.00	0.00	0.00 0.00	0.00	0.00	20.00 <b>20.00</b>
331015_03 331015_04	Beginning Yoga Beginning Yoga	2022 2022	12 24	000	000	0.00	0.00	0.00	0.00	0.00	0.00	0.00
331016_01	Yoga on the Beach	2022	15 15	4 4	0	418.50 418.50	45.00 45.00	373.50 <b>373.50</b>	0.00	0.00	373.50 <b>373.50</b>	207.00 <b>207.00</b>
331017_01	Boot Camp with Charl	2022	15 15	0	0	0.00	00.00	0.00	0.00	0.00	0.00	0.00
331018_01	Prenatal Yoga	2022	15	0	0	0.00	0.00	0.00	0.00	0.00	0.00	0.00
331019_01 331019_02 331019_02 331019_02	Fightilates Fightilates Fightilates Fightilates	2022 2022 2023 2023	2222	4000	0000	306.00 0.00 0.00 0.00	35.50 0.00 0.00 0.00	270.50 0.00 0.00 0.00	0.00	0.00	270.50 0.00 0.00 0.00	0.00

# 22-23 Bottom Line Report - Detail

CRYSTAL LAKE
PARK DISTRICT

Activity	Description	Year	Max Count	Enrolled	W'List	Total Fees	Discount	Amount Paid	Misc Amt	Inst Pay	Profit/Loss	Refunds
331019_03 331019_04	Fightilates Fightilates	2022	12 12 <b>72</b>	0 0 4	000	0.00	0.00 0.00 35.50	0.00 0.00 270.50	0.00	0.00	0.00 0.00 270.50	0.00
331020_11	Fitness Punch Pass	2022	<b>30</b>	9 <b>9</b>	0	554.00 <b>554.00</b>	0.00	554.00 <b>554.00</b>	0.00	0.00	554.00 554.00	0.00
331021_02 331021_06 331021_06	Refit Refit Refit	2022 2022 2023	15 15 <b>45</b>	0000	0000	0.00	0.00	0.00	0.00	0.00	0.00	0.00 0.00 0.00
331022_01 331022_01 331022_01 331022_02	Plyo-Flow Plyo-Flow Plyo-Flow Plyo-Flow	2022 2023 2024 2022	15 15 15 16 16 16 16 16 16 16 16 16 16 16 16 16	<b>7</b>	00000	0.00 0.00 0.00 179.50 179.50	0.00	0.00 0.00 0.00 179.50	0.00	0.00	0.00 0.00 179.50	0.00 0.00 8.50 8.50
331023_01 331023_01 331023_01	Yoga and Meditation Yoga and Meditation Yoga and Meditation	2022 2023 2024	15 15 <b>5</b>	0000	0000	0.00	0.00	0.00	0.00	0.00	0.00	0.00
331028_01	Valentine/Galentine Z	2023	<b>9</b>	0	0	0.00	0.00	0.00	0.00	0.00	0.00	0.00
331030_02	All Inclusive Punch P	2022	50 <b>50</b>	<b>2</b>	0	500.00	0.00	500.00	0.00	0.00	500.00	0.00
331040_02 331040_02	Zumba Dance Party Lua Zumba Dance Pa	2022	90 30	0 0 0	000	0.00	0.00	0.00	0.00	0.00	0.00	156.00 0.00 <b>156.00</b>
331066_01 331066_02	Sit, Stand and Swing Sit, Stand and Swing	2022	15 15 30	4 & <b>o</b>	000	240.00 255.00 <b>495.00</b>	0.00	240.00 255.00 <b>495.00</b>	0.00	0.00	240.00 255.00 <b>495.00</b>	120.00 0.00 <b>120.00</b>
331073_01	POUND	2022	15	0	0	0.00	0.00	00.00	0.00	0.00	0.00	115.50 115.50
331074_10	Restorative Yoga	2022	15 5	<b>9</b>	0	510.00 <b>510.00</b>	25.50 <b>25.50</b>	484.50 <b>484.50</b>	0.00	0.00	484.50 <b>484.50</b>	0.00
331086_10	Barre Fitness	2022	თ	7	0	504.00	20.25	483.75	0.00	0.00	483.75	63.00

Page: 59 of 96

#### Admin Users

# 22-23 Bottom Line Report - Detail



Activity	Description	Year	Max Count	Enrolled	W'List	Total Fees	Discount	Amount Paid	Misc Amt	Inst Pay	Profit/Loss	Refunds
			6	7	0	504.00	20.25	483.75	0.00	0.00	483.75	63.00
331088_04 331088_05 331088_05	Move It, Shake It, Lift Move It, Shake It, Lift Move It, Shake It, Lift	2022 2022 2023	15 15 <b>5</b>	9 K O 9	0000	270.00 135.00 0.00 <b>405.00</b>	0.00 33.75 0.00 33.75	270.00 101.25 0.00 371.25	0.00	0.00	270.00 101.25 0.00 371.25	0.00
331100_01 331100_02	Women's Self Defens Women's Self Defens	2022 2022	15 15 30	13	000	215.00 0.00 <b>215.00</b>	0.00	215.00 0.00 <b>215.00</b>	0.00	0.00	215.00 0.00 <b>215.00</b>	200.00 0.00 <b>200.00</b>
331410_01	Barn Dance	2022	100 100	9 <b>9</b>	0	555.00 <b>555.00</b>	0.00	555.00 555.00	0.00	0.00	555.00 555.00	00.09 <b>60.00</b>
331509_02	Out and About for Lun	2022	13	13	ო <b>ო</b>	504.00 <b>504.00</b>	0.00	504.00 <b>504.00</b>	0.00	0.00	504.00 <b>504.00</b>	479.00 <b>479.00</b>
331543_01 331543_02	Brewers vs Cubs at Brewers vs Cubs at A	2022 2022	2 <u>4</u>	7 52	000	203.00 495.00 <b>698.00</b>	9.90 0.00 <b>9.90</b>	193.10 495.00 <b>688.10</b>	0.00	0.00	193.10 495.00 <b>688.10</b>	0.00 594.00 <b>594.00</b>
331549_03 331549_04	Fightilates Fightilates	2022 2022	12 <b>24</b>	000	000	0.00	0.00	0.00	0.00	0.00	0.00	0.00
331556_01	Chocolate Tour of Lak	2022	12 12	20 <b>20</b>	0	1,400.00	0.00	1,400.00	0.00	0.00	1,400.00 1,400.00	0.00
331557_01	Four C Notes-Jacob	2022	41 41	0	0	0.00	0.00	0.00	0.00	0.00	0.00	0.00
331558_01	The Sweet Scent of M	2022	7 7	0	0	0.00	0.00	0.00	0.00	0.00	0.00	1,734.00 1,734.00
331559_01 331559_02	Out and About for Lun Out and About for Lun	2022 2022	8 8 <b>9</b>	9 4	8 O <b>8</b>	96.00 50.00 <b>146.00</b>	0.00	96.00 50.00 <b>146.00</b>	0.00	0.00	96.00 50.00 <b>146.00</b>	0.00 20.00 <b>20.00</b>
331560_01	A Day at Hawthorne	2022	<b>∞</b>	0	0	0.00	0.00	0.00	0.00	0.00	0.00	861.00 <b>861.00</b>
331561_01	Spirit of Chicago Crui	2022	7	===	9	1,687.00 1,687.00	30.40	1,656.60 <b>1,656.60</b>	0.00	0.00	1,656.60 1,656.60	1,296.80 <b>1,296.80</b>

# 22-23 Bottom Line Report - Detail



Activity	Description	Year	Max Count	Enrolled	W'List	Total Fees	Discount	Amount Paid	Misc Amt	Inst Pay	Profit/Loss	Refunds
331564_01	Anderson Japenese	2022	12	19	0	1,355.00 1,355.00	0.00	1,355.00	0.00	0.00	1,355.00	420.00 <b>420.00</b>
332306_01	Rock Suncatchers	2022	20	0	0	0.00	0.00	0.00	0.00	0.00	0.00	138.00 <b>138.00</b>
332307_01	Edible Flowers	2022	12 12	0	0	0.00	0.00	0.00	0.00	0.00	00.00	80.00 <b>80.00</b>
332308_01	Kokedama	2022	12	0	0	0.00	0.00	0.00	0.00	0.00	0.00	0.00
332309_01	Wacky Weeds and W	2022	12	0	0	0.00	0.00	0.00	0.00	0.00	0.00	0.00
340200_01 340200_02	Swim Lessons First S Swim Lessons First S	2022	4 4	το <b>4</b>	00	299.00	00.00	299.00	0.00	0.00	299.00	0.00
340200 04	Swim Lessons First S	2022	.00	<b>←</b> α	00	78.00	0.00	78.00	0.00	00.0	78.00	156.00
340200_07	Swim Lessons First S	2022	ာ က	იო	00	198.00	0.00	198.00	0.00	0.00	198.00	0.00
340200_08	Swim Lessons First S	2022	← w	← «	00	60.00	0.00	60.00	0.00	0.00	60.00	0.00
	Swim Lessons First S	2022	0 -	) -   <del>2</del>		78.00	0.00	78.00	00.0	000	78.00	0.00
			7	7	>	1,523.50	0.00	1,323.50	0.00	0.00	1,323.50	216.00
	Swim Lessons Level	2022	۲ ،	10	00	618.00	0.00	618.00	0.00	0.00	618.00	0.00
340201_02 340201_03	Swim Lessons Level	2022	۷ ۵	~ 9	00	396.00	0.00	456.50 396.00	00.00	0.00	466.50 396.00	120.00 240.00
1 1		2022	6	ω.	0	480.00	0.00	480.00	0.00	0.00	480.00	240.00
340201_05	Swim Lessons Level	2022	10	0 1	00	558.00	0.00	558.00	0.00	00.0	558.00	120.00
	Swim Lessons Level	2022	, 01	- 6	00	600.00	00.00	600.00	00.0	0.00	600.00	00.00
	Swim Lessons Level	2022	9	7	0	456.00	0.00	396.00	0.00	00.0	396.00	0.00
- 1		2022	o ;	თ <u>:</u>	0	576.00	0.00	576.00	0.00	0.00	276.00	0.00
- 1	Swim Lessons Level	2022	10	0 .	0 (	636.00	0.00	636.00	0.00	0.00	636.00	00.09
340201 11	Swim Lessons Level	2022	ന വ	ന സ	o c	318.00	0.00	318.00	000	0.00	318.00	0.00
			93	91	0	5,722.50	0.00	5,662.50	0.00	0.00	5,662.50	780.00
340202_01	Swim Lessons Level	2022	9	0,	0 (	618.00	0.00	618.00	0.00	0.00	618.00	0.00
340202 02	Swim Lessons Level	2022	oι	0 4	<b>&gt;</b> C	276.00	00.0	276.00	00.0	0.00	276.00	0.00
340202 04	Swim Lessons Level	2022	. 6	t (1	0	600.009	00.0	600.00	0.00	00.0	600.00	00.00
340202_05	Swim Lessons Level	2022	12	12	0	720.00	0.00	720.00	0.00	0.00	720.00	36.00

# 22-23 Bottom Line Report - Detail



Activity	Description	Year	Max Count	Enrolled	W'List	Total Fees	Discount	Amount Paid	Misc Amt	Inst Pay	Profit/Loss	Refunds
340202 06	Swim Lessons Level	2022	7	7	0	420.00	00.0	420.00	0.00	00.0	420 00	000
340202 07	Cwim Loceone Love	2022	. 6	. 64		00770		774 00		000	774.00	20.00
340202	OWILL LESSONS LEVEL	2022	2 9	2 9	۰ د	00.4.00	0.00	0.47	0.00	0.00	00.4	20.00
340202 08	Swim Lessons Level	7077	13	13	0	/60.50	0.00	/60.50	0.00	0.00	760.50	37.50
340202 09	Swim Lessons Level	2022	12	13	0	852.00	00.00	852.00	0.00	0.00	852.00	0.00
340202 10		2022	α.	œ	C	498 00	000	498 00	000	000	498 00	000
340202 11	Swim Lessons Level	2022	α	α	o c	552.00		552.00		00.0	552.00	
340202 12	Cuita Lessons Level	2022	o c	0 0	o (	00.700	00.0	00.25	0.0	000	00.200	0.0
340202	SWILL LESSONS LEVEL	7707			2	0.00	0.00	0.00	0.00	0.00	0.00	00.0
			106	106	က	6,610.50	0.00	6,550.50	0.00	00.00	6,550.50	193.50
240202 04	lovo I agosso I mimo	2000	u	u	c	379 00	0	070 070		0	070 070	0
340203		2022	0 (	0 •	> 0	370.00	0.00	370.00	0.00	0.00	370.00	0.00
340203_02		7077	n (	4	<b>O</b>	00.162	0.00	00.162	0.00	0.00	751.00	0.00
	Swim Lessons Level	2022	0	0	0	0.00	0.00	0.00	0.00	0.00	0.00	0.00
340203_04	Swim Lessons Level	2022	4	4	0	240.00	0.00	240.00	0.00	0.00	240.00	0.00
340203 05	Swim Lessons Level	2022	9	တ	0	576.00	0.00	216.00	0.00	00.0	576.00	36.00
340203 06	Swim Lessons Level	2022	0	0	0	0.00	0.00	00.0	0.00	00.00	0.00	0.00
340203 07	Swim Lessons Level	2022	6	ത	0	540.00	0.00	540.00	0.00	00.00	540.00	120.00
340203 08	Swim Lessons Level	2022	12	12	· C	792 00	000	792 00	000	000	792 00	000
240202		2000	i <	<u> </u>	0 0	250.00	00.0	250.00	00.0	900	250.00	9.0
340203_09		2022	<b>4</b> 1	<b>4</b> r	<b>&gt;</b> (	728.00	0.00	208.00	0.00	0.00	728.00	0.00
340203_10	Swim Lessons Level	7077	S.	ဂ	0	300.00	0.00	300.00	0.00	0.00	300.00	0.00
340203_11	Swim Lessons Level	2022		-	0	00.09	0.00	00.09	0.00	0.00	00.09	0.00
340203 12	Swim Lessons Level	2022	7	-	0	78.00	0.00	78.00	0.00	0.00	78.00	156.00
I			26	22	0	3,473.00	0.00	3,473.00	0.00	00.0	3,473.00	312.00
340204_01	Swim Lessons Level	2022	5	9	0	396.00	0.00	396.00	0.00	0.00	396.00	0.00
340204_02	Swim Lessons Level	2022	က	က	0	180.00	0.00	180.00	0.00	0.00	180.00	0.00
340204_03	Swim Lessons Level	2022	2	7	0	120.00	0.00	120.00	00.0	0.00	120.00	0.00
340204 04	Swim Lessons Level	2022	4	5	0	318.00	0.00	318.00	0.00	0.00	318.00	0.00
340204 05	Swim Lessons Level	2022	8	က	0	198.00	0.00	198.00	0.00	00.00	198.00	0.00
		2022	•	τ-	c	90 09	000	90 00	000	000	90 09	000
340204 07		2022	- ~	۰ ۳	o c	216.00	00.0	216.00	00.0	0000	216.00	000
340204 08		2022	000	00	0 0	120.00	00.0	120.00	00.0	00.0	120.00	00.0
340204		2022	4 0	۷ د	o c	00.0	8.0	00.07	900	000	00.07	900
340204 10		2022	000	00	o c	120.00	000	120.00	00.0		120.00	900
		2022	1 +	۷ +	o c	80.00	0.00	80.00	900	00.0	00.03	9.0
340204_12	Swim Lessons Level	2022	- c	- c	o c	00.00	00.0	00.00	00.0	00.0	00.00	00.0
			26	28	0	1.788.00	0.00	1.788.00	0.00	0.00	1.788.00	0.00
				}	ı							
340205_01	Swim Lessons Level	2022	က	3	0	180.00	0.00	180.00	0.00	00.0	180.00	0.00
340205_02	Swim Lessons Level	2022	0	0	0	0.00	00.0	0.00	0.00	0.00	0.00	0.00
340205_03	Swim Lessons Level	2022	0	0	0	0.00	0.00	0.00	00.00	0.00	0.00	0.00
340205_04	Swim Lessons Level	2022	2	2	0	120.00	0.00	120.00	0.00	0.00	120.00	0.00
340205_05	Swim Lessons Level	2022	က	က	0	198.00	0.00	198.00	0.00	0.00	198.00	0.00
340205_06	Swim Lessons Level	2022	5	5	0	120.00	0.00	120.00	0.00	0.00	120.00	0.00
340205_07	Swim Lessons Level	2022	က	က	0	234.00	0.00	234.00	0.00	0.00	234.00	0.00



## 22-23 Bottom Line Report - Detail

Activity	Description	Year	Max Count	Enrolled	W'List	Total Fees	Discount	Amount Paid	Misc Amt	Inst Pay	Profit/Loss	Refunds
340205_08 340205_09	Swim Lessons Level Swim Lessons Level	2022	1 1 1	1 1 1 1	000	180.00 60.00 <b>1,092.00</b>	0.00	180.00 60.00 <b>1,092.00</b>	0.00	0.00	180.00 60.00 1,092.00	0.00 0.00 <b>0.00</b>
340206_01 340206_02 340206_04 340206_05 340206_07 340206_07	Swim Lessons Level Swim Lessons Level Swim Lessons Level Swim Lessons Level Swim Lessons Level Swim Lessons Level	2022 2022 2022 2022 2022 2022	00-4	0101010	000000	0.00 60.00 138.00 60.00 60.00 318.00	00.000000000000000000000000000000000000	0.00 60.00 138.00 60.00 60.00 318.00	00.00	0.0000000000000000000000000000000000000	0.00 60.00 138.00 60.00 0.00 60.00	0.00
340207_01 340207_04 340207_07	Swim Lessons Level Swim Lessons Level Swim Lessons Level	2022 2022 2022	0000	0000	0000	0.00	0.00	0.00	00.0 00.00 00.00	0.00	0.00	0.00
340209_01 340209_02	End of Summer Swim End of Summer Swim	2022 2022	60 60 120	000	000	0.00	0.00	0.00	0.00	0.00	0.00	10.00
340210_01 340210_02 340210_03	Lifeguard Training Lifeguard Training Lifeguard Training	2022 2022 2022	33 10 13	£ 0 2 <b>©</b>	0000	850.00 400.00 400.00 1,650.00	0.00	850.00 400.00 400.00 <b>1,650.00</b>	0.00	0.00	850.00 400.00 1,650.00	2,800.00 2,000.00 800.00 <b>5,600.00</b>
340211_01 340211_02 340211_03	Group Sailing Lesson Group Sailing Lesson Group Sailing Lesson	2022 2022 2022	0 0 <b>2</b>	2 9 4 <mark>6</mark>	0000	368.00 960.00 736.00 <b>2,064.00</b>	0.00	368.00 960.00 736.00 <b>2,064.00</b>	0.00	0.00	368.00 960.00 736.00 <b>2,064.00</b>	0.00
340212_05 340212_06 340212_07 340212_08 340212_10 340212_11 340212_12 340212_13 340212_14 340212_15 340212_16 340212_16	CRAIGEN - Beginner BYHAM- Beginner Pri BATALDEN Beginner SIEGEL - Experience ERICKSON - Experie TOONE - Experience BALDWIN - Experien KIRCHOFF - Experien GATES- Beginner Se SENG Experienced P ADEE - Experienced P	2022 2022 2022 2022 2022 2022 2022 202			00000000000	250.00 250.00 250.00 98.00 0.00 81.50 98.00 62.50 163.00 125.00 325.00	000000000000000000000000000000000000000	250.00 250.00 250.00 98.00 0.00 81.50 98.00 62.50 163.00 125.00 325.00	000000000000000000000000000000000000000	0.0000000000000000000000000000000000000	250.00 250.00 250.00 98.00 0.00 81.50 98.00 62.50 163.00 125.00 325.00	00000000000000000000000000000000000000

# 22-23 Bottom Line Report - Detail

Activity Bottom Line Report



Refunds	0.00 0.00 0.00 0.00 0.00	0.00 520.00 39.00 186.50 0.00 520.00 130.00 260.00	1,655.50 0.00 0.00	392.00 <b>392.00</b>	0.00	0000	0.00	0.00
Profit/Loss	0.00 0.00 195.00 75.00 98.00 2,296.50	650.00 260.00 838.50 957.00 0.00 312.00 325.00 390.00 520.00	4,642.50 165.00 165.00	0.00	565.00 0.00 986.00 <b>1,551.00</b>	135.00 270.00 0.00 1,297.00 1,972.00 368.00 4,042.00	826.00 647.00 <b>1,473.00</b>	0.00
Inst Pay	0.00	000000000000000000000000000000000000000	0.00	0.00	0.00 0.00 0.00 0.00	0000	0.00	0.00
Misc Amt	000000000000000000000000000000000000000	000000000000000000000000000000000000000	0.00	00.00	0.00	000000000000000000000000000000000000000	0.00	0.00
Amount Paid	0.00 0.00 195.00 75.00 98.00 2,296.50	650.00 260.00 838.50 957.00 0.00 312.00 325.00 390.00 520.00	4,642.50 165.00 165.00	00.00	565.00 0.00 986.00 <b>1,551.00</b>	135.00 270.00 0.00 1,297.00 1,972.00 368.00 4,042.00	826.00 647.00 1,473.00	0.00
Discount	0.00	0.0000000000000000000000000000000000000	0.00	0.00	0.00	00.00	0.00	0.00
Total Fees	0.00 0.00 195.00 75.00 98.00 2,296.50	650.00 260.00 838.50 957.00 312.00 325.00 390.00 520.00	4,642.50 165.00 165.00	0.00	565.00 0.00 986.00 1,551.00	135.00 270.00 0.00 1,297.00 1,972.00 368.00 4,042.00	826.00 647.00 <b>1,473.00</b>	0.00
W'List	00000	00000000	0 0	0	0000	000000	000	0
Enrolled	00777	₩ W W W W W W W W W W W W W W W W W W W	36	0	4 0 7 1	14 0 0 0 2 8 2 8 2 8 2 8 2 8 2 8 2 8 2 8 2	98 8	0
Max Count	22 - 1 - 22	ww@@OUwww4	35	30	20 7 7 31	20 20 44 84	12 <b>24</b>	12 12
Year	2022 2022 2022 2022 2022	2022 2022 2022 2022 2022 2022 2022 202	2022	2022	2022 2022 2022	2022 2022 2022 2022 2022 2022	2022	2022
Description	SMORAN Private Sail McMAHON Private S PANIAK Beginner Pri WOJCIK- Experience WILSON - Experience	Private Swim Lessons	WELTZER 6 Private	Boating Safety	Shotokan Pre-Karate Shotokan Pre-Karate Shotokan Pre-Karate	Shotokan Karate Begi Shotokan Karate Novi Shotokan Karate Adv Shotokan Karate Inter Shotokan Karate Begi Shotokan Karate Adv	Hapkido Hapkido	Clay Oven Constructi
Activity	340212_18 340212_19 340212_20 340212_21 340212_22	340213_01 340213_02 340213_03 340213_04 340213_05 340213_06 340213_07 340213_08 340213_07	340214_01	340299_01	341102_01 341102_02 341102_03	341103_01 341103_02 341103_03 341103_04 341103_05	341107_01 341107_02	341920_01

User: kreckamp Run Date/Time: 01/12/2024 @ 12:32 pm

# 22-23 Bottom Line Report - Detail

Activity	Description	Year	Max Count	Enrolled	W'List	Total Fees	Discount	Amount Daid	Mico Amt	1		
244004	-						10000	Simoniit raid	MISC AILL	inst Pay	Profit/Loss	Refunds
341921_01	Lunch and Learn: Vict	2022	15 12	<b>2</b>	0	115.00	0.00	115.00	0.00	0.00	115.00	0.00
341922_01	Lunch and Learn: Vict	2022	12 12	4 4	00	92.00	0.00	92.00	0.00	0.00	92.00	115.00
341923_01	Folklore Fashion	2022	<b>1</b> 2	00	0	0.00	0.00	00.00	0.00	0.00	0.00	0.00
341924_01	Popcorn Lore	2022	12	0	0	0.00	0.00	0.00	0.00	00.00	00.0	238.00
341925_01	A Sailor's Dream	2022	12 12	<b>က</b>	0	85.00 85.00	0.00	85.00 85.00	0.00	0.00	85.00	0.00
	Pee Wee/Junior Cam	2022	30	2	О	170.00	0	170 00				
350577_02 350577_03	Pee Wee/Junior Cam	2022	30	4 1	0	259.30	0.00	259.30	0.00	0.00	170.00 259.30	0.00
Lea 1	Pee Wee/Junior Cam	2022	9 6	Ω <	0 0	481.40	15.00	466.40	0.00	0.00	466.40	48.00
350577_05	Pee Wee/Junior Cam	2022	30	r (n)	00	170.85	0.00	305.00	00.0	0.0	305.00	0.00
100	Pee Wee/Junior Cam	2022	30	2	0	473.00	15.00	458.00	0.00	00.0	458.00	48.00
1. 1	Wee/Junior	2022	S &	4 4	<b>&gt;</b>	315.00	5.00	310.00	0.00	00.00	310.00	0.00
S2 1 2	Pee Wee/Junior Cam	2022	30	<b>+</b> ~	00	709.00	20.00	255.85	00.0	0.00	255.85	0.00
35057/_10 350577_11	Pee Wee/Junior Cam	2022	30	თ ·	0	705.00	15.00	00.069	0.00	0.00	690.00	48.00 0.00
350577_12	Pee Wee/Junior Cam	2022	3 20	4 4	0 0	255.85	0.00	255.85	0.00	00.0	255.85	75.00
	Pee Wee/Junior Cam	2022	8 8	o —	00	482.00 75.00	2.00	477.00	0.00	0.00	477.00	0.00
3505// 14	Pee Wee/Junior Cam	2022	30	က	0	173.40	0.00	173.40	00.0	0.00	173.40	0.00
1	Pee Wee/Junior Cam	2022	30	ဖ ၊	0 (	719.00	10.00	709.00	0.00	0.00	709.00	48.00
1	Pee Wee/Junior Cam	2022	73 -	c 4	<b>o</b> c	375.00	10.00	365.00	0.00	0.00	365.00	0.00
	Pee Wee/Junior Cam	2022	20	r 0	0	1 068 00	15.00	1 053 00	0.00	0.00	237.55	0.00
350577_19	Pee Wee/Junior Cam	2022	10	4	0	300.00	5.00	295.00	8.0	00.0	1,053.00	48.00
350577 24	Pee Wee/Junior Cam	2022	13	-	0	21.75	0.00	21.75	00.0		21.75	0.00
100	Pee Wee/Junior Cam	2022	20	∞ (	0 (	965.00	15.00	950.00	0.00	0.00	950.00	48.00
1.	Pee Wee/Junior Cam	2022	2 €	oα	0 0	00.009	15.00	585.00	00.00	0.00	585.00	00.0
1: -	Pee Wee/Junior Cam	2022	2 6	n 0	<b>)</b>	191.75	0.00	191.75	0.00	0.00	191.75	0.00
ı, ı	Pee Wee/Junior Cam	2022	10	σα	<b>&gt;</b> C	364.00	0.00	364.00	0.00	0.00	364.00	0.00
. 1.	Pee Wee/Junior Cam	2022	13	9	00	309.00	15.00	905.00	0.00	0.00	605.00	0.00
	Pee Wee/Junior Cam	2022	20	7	0	837.00	10.00	827.00	000	0.00	301.50	0.00
3505// 28	Pee Wee/Junior Cam	2022	10	9	0	460.00	15.00	445.00	00.0	00.0	445.00	300.00
. 1	ree wee/Junior Cam	7707	13	2	0	139.00	2.50	136.50	0.00	0.00	136.50	0.00

# 22-23 Bottom Line Report - Detail



Activity	Description	Year	Max Count	Enrolled	W'List	Total Fees	Discount	Amount Paid	Misc Amt	Inst Pay	Profit/Loss	Refunds
350577 30	Pee Wee/Junior Cam	2022	20	12	0	1,447.00	30.00	1,417.00	0.00	0.00	1,417.00	58.00
350577 31	Pee Wee/Junior Cam	2022	30	9	0	4,140.00	10.00	4,130.00	0.00	0.00	4.130.00	1.020.00
350577 32	Pee Wee/Junior Cam	2022	30	15	0	8,775.00	5.00	8,770.00	0.00	0.00	8,770.00	550.00
350577 33	Pee Wee/Junior Cam	2022	30	24	0	17,599.92	5.00	17,594.92	0.00	0.00	17,594.92	2,681.00
1			755	195	0	44,004.62	250.00	43,754.62	0.00	0.00	43,754.62	5,332.00
350578 01	Senior/Teen Extende	2022	30	က	0	225.00	0.00	225.00	00.00	0.00	225.00	00 0
350578 02		2022	30	2	0	525.00	5.00	520.00	00.00	000	520.00	000
350578 03	Senior/Teen Extende	2022	30	<b>o</b>	0	1.072.00	10.00	1.062.00	0.00	0.00	1.062.00	30.00
350578 04		2022	30	2	0	150.00	0.00	150.00	00.00	0.00	150.00	0.00
350578 05		2022	30	9	0	470.00	5.00	465.00	0.00	0.00	465.00	0.00
350578 06	Senior/Teen Extende	2022	30	13	0	1,534.00	15.00	1,519.00	00.0	0.00	1,519.00	30.00
350578 07	Senior/Teen Extende	2022	30	2	0	405.00	10.00	395.00	0.00	0.00	395.00	75.00
350578_08	Senior/Teen Extende	2022	30	2	0	390.00	0.00	390.00	00.0	0.00	390.00	0.00
350578_09	Senior/Teen Extende	2022	30	7	0	836.00	2.00	831.00	0.00	0.00	831.00	30.00
350578_10	Senior/Teen Extende	2022	30	4	0	330.00	10.00	320.00	0.00	0.00	320.00	75.00
350578_11	Senior/Teen Extende	2022	30	4	0	310.00	0.00	310.00	0.00	0.00	310.00	260.00
350578_12	Senior/Teen Extende	2022	30	6	0	1,072.00	15.00	1,057.00	00.0	0.00	1,057.00	20.00
350578_13	Senior/Teen Extende	2022	30	4	0	330.00	10.00	320.00	0.00	0.00	320.00	0.00
350578_14	Senior/Teen Extende	2022	30	4	0	310.00	0.00	310.00	0.00	0.00	310.00	490.00
350578_15		2022	30	2	0	290.00	10.00	580.00	0.00	0.00	580.00	20.00
350578_16		2022	23	4	0	330.00	10.00	320.00	0.00	0.00	320.00	640.00
350578_17	Senior/Teen Extende	2022	23	က	0	235.00	0.00	235.00	0.00	0.00	235.00	0.00
350578_18	Senior/Teen Extende	2022	20	9	0	708.00	10.00	698.00	0.00	0.00	00'869	0.00
350578_19	Senior/Teen Extende	2022	23	2	0	405.00	15.00	390.00	0.00	0.00	390.00	00.00
		2022	23	4	0	310.00	0.00	310.00	0.00	0.00	310.00	490.00
350578_21		2022	20	2	0	675.00	2.00	00.079	0.00	0.00	670.00	86.00
		2022	23	2	0	405.00	20.00	385.00	0.00	0.00	385.00	150.00
	Senior/Teen Extende	2022	23	2	0	405.00	10.00	395.00	0.00	0.00	395.00	0.00
350578 24	Senior/Teen Extende	2022	50	7	0	826.00	10.00	816.00	0.00	0.00	816.00	20.00
350578_25	Senior/Teen Extende	2022	23	က	0	214.00	2.50	211.50	0.00	0.00	211.50	0.00
350578_26		2022	23	2	0	395.00	10.00	385.00	0.00	0.00	385.00	0.00
350578_27	Senior/Teen Extende	2022	20	∞	0	954.00	10.00	944.00	0.00	0.00	944.00	256.00
350578_28	Senior/Teen Extende	2022	23	-	0	64.00	2.50	61.50	0.00	0.00	61.50	150.00
350578_29	Senior/Teen Extende	2022	23	4	0	335.00	15.00	320.00	0.00	0.00	320.00	0.00
350578_30	Senior/Teen Extende	2022	20	7	0	1,328.00	20.00	1,308.00	0.00	0.00	1,308.00	20.00
350578_31	Senior/Teen Extende	2022	30	თ	0	5,277.02	0.00	5,277.02	00.00	0.00	5,277.02	0.00
350578_32	Senior/Teen Extende	2022	30	4	0	1,269.81	410.00	859.81	00.0	0.00	859.81	0.00
350578 33	Senior/Teen Extende	2022	30	21	0	11,078.70	2.00	11,073.70	0.00	0.00	11,073.70	3,361.00
			870	197	0	33,763.53	650.00	33,113.53	0.00	0.00	33,113.53	6,503.00
352301 01	The Star Keener	2002	00	c	c	0	0	0	0	0	0	78.00
000000	וופ סומו מככלים	7707	07	·	٥	20.0	0.00	00.00	20.00	30.00	20.0	70.00
			77	>	•	0.00	0.00	0.00	0.00	0.00	0.00	/8.00

# **22-23 Bottom Line Report - Detail**Activity Bottom Line Report

Activity	Description	Year	Max Count	Enrolled	W'List	Total Fees	Discount	Amount Paid	Misc Amt	Inet Day	Drofit/I acc	Defined
352302_01	The Yardbirds	2022	20	0	0	0.00	00:00	0.00	00.0	00 0	000	95.00
			20	0	0	0.00	00.00	0.00	0.00	0.00	0.00	95.00
511306_01	Barlina House Presch	2021	20	18	0	24,673.75	0.00	24.673.75	00.00	000	24 673 75	0
511306_02	Barlina House Presch	2021	r ;	o (	0 0	18,724.00	219.60	18,504.40	0.00	0.00	18,504.40	60.00
	House	2021	= ţ	, 1 c		15,743.50	0.00	15,743.50	0.00	00.0	15,743.50	725.50
511306 05	House	2021	- 4	- 2	ς,	37,673.00	0.00	37,673.00	0.00	00.00	37,673.00	488.00
511306_06	DOUSE HOLES	202	<u>n</u>	77	<b>-</b> (	25,809.06	0.00	25,809.06	0.00	00.00	25,809.06	1,015.26
511306_07	asnor	2021	χο <del>τ</del>	∞ •	0 (	12,149.50	63.38	12,086.12	0.00	00.00	12,086.12	552.00
511306_08	Barlina House Plescii	2021	- (	- 0	0 (	2,921.00	0.00	2,921.00	0.00	00.00	2,921.00	0.00
511306_09	House	2021	ט ע	<b>x</b> 0 L	0 (	24,046.00	0.00	24,046.00	0.00	00.00	24,046.00	30.00
	Dalilla Hodod Flescii	707	0 8	0		7,470.00	1,510.50	5,959.50	0.00	0.00	5,959.50	0.00
			88	/s	4	169,209.81	1,793.48	167,416.33	00'0	0.00	167,416.33	2,870.76
511307_01	Barlina House Presch	2022	20	18	О	27 243 00	282 75	26 960 25	0	c c	000	0
511307_02	Barlina House Presch	2022	<b>о</b>	6	0	19,934.00	00.0	19 934 00	00.0	0.00	20,960.25	318.00
511307_03	House	2022	6	6	0	13,062.50	00.00	13.062.50	00.0	0.00	13,062,50	0.00
511307_04	House	2022	18	18	0	38,312.00	00.00	37.246.00	00.0	00.0	37 246 00	305.00
51130/ 05	House	2022	10	12	0	26,548.10	00.00	26,548.10	00.00	00.0	26 548 10	286.80
51130/ 06		2022	<b>თ</b>	∞	0	11,063.25	00.00	11,063.25	0.00	000	11 063 25	225.00
511307_07	Barlina House Presch	2022	-	-	~	2,921.00	00.00	2,921.00	0.00	0.00	2 921 00	00.00
511307 08	Barlina House Presch	2022	9	∞ :	-	26,525.00	144.00	26,381.00	0.00	0.00	26,381.00	00.0
51130/ 08	barlina House Presch	7077	25	က		4,663.00	0.00	4,663.00	0.00	0.00	4,663.00	338.00
			84	86	7	170,271.85	426.75	168,779.10	00.0	0.00	168,779.10	1,741.85
520941_01	Extended Time-Wood	2021	က	4	2	6,350.00	280.00	6,070.00	0.00	0.00	6 070 00	840 00
520941_02	Extended Time-Wood	2021	9	12	က	31,407.50	2,681.50	28,726.00	0.00	00.0	28 726 00	1 529 00
		2021	ത	10	က	19,948.80	922.40	19,026.40	0.00	000	19 026 40	106.00
520941_04	Extended Time-Wood	2021	7	<b>o</b>	0	29,078.75	1,728.00	27,350.75	0.00	00.0	27.350.75	848.00
520941 05	Extended Lime-Wood	2021	ω į	9	2	18,523.00	09.909	17,916.40	0.00	0.00	17.916.40	00.0
	Extended Time-Wood	2021	17	17	5	74,052.25	4,708.00	69,344.25	0.00	0.00	69,344,25	5.608.75
	Extended Time Wood	2021	<b>O</b> (	<b>)</b>	0 0		0.00	0.00	0.00	0.00	0.00	0.00
	Extended Time-Wood	2021	7 7	უ ი <u>.</u>	0	12,471.75	730.50	11,741.25	0.00	0.00	11,741.25	389.60
			707	68	12	191.832.05	11.657.00	180 175 05	00.00	0.00	0.00	0.00
	i				!		00.	20,5	9.00		180,175.05	9,321.35
520942_01		2021	4 ;	ည	2	11,671.99	854.80	10,817.19	0.00	0.00	10.817.19	29 17
520942 02	Extended Time-Cante	2021	5 0	12	0 (	24,134.00	495.00	23,639.00	0.00	0.00	23,639.00	1,281.75
520942 04		2021	n c	7 0	0 (	21,432.00	805.60	20,626.40	0.00	0.00	20,626.40	342.20
520942 05		202	٥ ٥	0 4	<b>&gt;</b> C	24,168.00	1,152.00	23,016.00	0.00	0.00	23,016.00	00.0
520942_06	Extended Time-Cante	2021	1 00	. 1	2 0	38.254.00	941.60	37 312 40	0.00	0.00	8,363.51	378.99
520942_07	Extended TimeCanter	2021	0	0	0		0.00	0.00	000	00.0	0.75	175.00
250342_08	Extended Time Cante	2021	0	0	0	0.00	0.00	0.00	0.00	0.00	0.00	00.0
												20 th 00 to

### 22-23 Bottom Line Report - Detail

CRYSTAL LAKE PARK DISTRICT

Activity Bottom Line Report

Activity	Description	Year	Max Count	Enrolled	W'List	Total Fees	Discount	Amount Paid	Misc Amt	Inst Pay	Profit/Loss	Refunds
520942_09	Extended Time Cante	2021	48	61	0 4	0.00	0.00 <b>4,713.75</b>	0.00	0.00	0.00	0.00 123,774.50	0.00
520943_01 520943_02 520943_03 520943_04 520943_05 520943_06 520943_08 520943_08	Extended Time-West/ Extended Time-West/ Extended Time-West/ Extended Time-West/ Extended Time-West/ Extended Time West/ Extended Time West/ Extended Time West/	2021 2021 2021 2021 2021 2021 2021 2021	εττο 4 ετ ο ο τ <b>64</b>	2000-4	<b>6</b> 10010011	3,898.00 21,575.75 12,201.40 4,254.00 25,581.50 42,853.00 0.00 0.00 0.00 0.00	0.00 893.75 0.00 0.00 606.60 5,778.00 0.00 0.00 0.00	3,898.00 20,682.00 12,201.40 4,254.00 24,974.90 37,075.00 0.00 0.00 103,085.30	000000000000000000000000000000000000000	00.00	3,898.00 20,682.00 12,201.40 4,254.00 24,974.90 37,075.00 0.00 103,085.30	0.00 633.75 2,298.00 1,549.50 2,072.00 2,072.00 275.00 0.00 7,040.25
520944 01 520944 02 520944 03 520944 04 520944 05 520944 06 520944 07 520944 08	Extended Time Indian Extended Time Indian Extended Time Indian Extended Time-Indian Extended Time-Indian Extended Time Indian Extended Time Indian Extended Time Indian Extended Time Indian	2021 2021 2021 2021 2021 2021 2021 2021	4 0 0 0 0 0 0 0 0 0 0 0 0 0 0 0 0 0 0 0	\$ 00 0 0 0 0 0 0 0 0 0 0 0 0 0 0 0 0 0	00070000	7,431.25 28,012.50 24,757.00 12,221.50 12,008.00 38,485.55 0.00 4,433.00 127,348.80	315.00 1,045.00 1,526.40 160.00 0.00 963.00 0.00 0.00 0.00 4,009.40	7,116.25 26,967.50 23,230.60 12,061.50 12,008.00 37,522.55 0.00 4,433.00 0.00 123,339.40	000000000000000000000000000000000000000	0.00 0.00 0.00 0.00 0.00 0.00 0.00 0.0	7,116.25 26,967.50 23,230.60 12,061.50 12,008.00 37,522.55 0.00 4,433.00 123,339.40	0.00 1,127.50 284.80 1,440.40 376.80 4,589.50 0.00 381.60 0.00 8,200.60
520945_01 520945_02 520945_03 520945_04 520945_05 520945_06 520945_07 520945_08	Extended Time-Husm	2021 2021 2021 2021 2021 2021 2021 2021	80 0 0 0 0 0 0 0 0 0 0 0 0 0 0 0 0 0 0	4 0 0 0 0 0 0 0 0 0 0 0 0 0 0 0 0 0 0 0	2	5,775.00 20,293.75 13,898.00 24,746.00 8,214.01 63,323.00 4,505.00 1,876.25 1,876.25	315.00 495.00 763.20 1,086.40 0.00 8,474.40 0.00 0.00 0.00 0.00	5,460.00 19,798.75 13,134.80 23,659.60 8,214.01 54,848.60 4,505.00 1,876.25 131,497.01	00000000000000000000000000000000000000	0.00 0.00 0.00 0.00 0.00 0.00 0.00 0.0	5,460.00 19,798.75 13,134.80 23,659.60 8,214.01 54,848.60 4,505.00 1,876.25 1,37,497.01	0.00 325.00 0.00 682.00 931.00 240.75 0.00 0.00 0.00 2,178.75
520946_01 520946_02 520946_03 520946_04 520946_05 520946_06 520946_07	Extended Time-North- Extended Time-North- Extended Time-North- Extended Time-North- Extended Time-North- Extended Time-North- Extended Time-North- Extended Time-North-	2021 2021 2021 2021 2021 2021 2021	ωυω04 <b>≻</b> 00	4 £ £ \$ 9 4 \( \cdot \)	-400+000	7,401.00 30,474.00 10,168.00 18,869.00 12,432.00 17,792.75 0.00	412.20 1,620.00 796.00 1,152.00 606.60 535.00 0.00	6,988.80 28,854.00 9,372.00 17,717.00 11,825.40 17,257.75 0.00	000000000	0.0000000000000000000000000000000000000	6,988.80 28,854.00 9,372.00 17,717.00 11,825.40 17,257.75 0.00	0.00 460.00 424.00 1,360.00 674.00 1,557.66 0.00

# 22-23 Bottom Line Report - Detail

CRYSTAL LAKE PARK DISTRICT

1,000   1,00	Activity	Description	Year	Max Count	Enrolled	W'List	Total Fees	Discount	Amount Paid	Misc Amt	Inst Pay	Profit/Loss	Refunds
Exercised Time-Claid 2021 4 6 7 1735 00 11420 0 0 0 0 0 0 1142	520946_09	Extended Time-North-	2021	10	13	0 4	97,136.75	0.00 <b>5,121.80</b>	0.00 92,014.95	00.00	0.00	0.00 <b>92,014.95</b>	0.00 <b>4,475.66</b>
Extended Time-Jr. Le 2021 3 4 0 3,225 00 0.00 3,225 00 0.00 3,225 00 0.00 3,225 00 0.00 3,225 00 0.00 3,225 00 0.00 3,225 00 0.00 3,225 00 0.00 3,225 00 0.00 3,225 00 0.00 3,225 00 0.00 3,225 00 0.00 3,225 00 0.00 3,225 00 0.00 0.00 3,225 00 0.00 0.00 3,225 00 0.00 0.00 3,225 00 0.00 0.00 3,225 00 0.00 0.00 0.00 0.00 0.00 0.00 0.0	520947_01 520947_02 520947_03 520947_04 520947_06 520947_06 520947_06 520947_07 520947_08	Extended Time-Glaci Extended Time-Glaci Extended Time-Glaci Extended Time-Glaci Extended Time-Glaci Extended Time-Glaci Extended Time-Glaci Extended Time-Glaci	2021 2021 2021 2021 2021 2021 2021	4 0 0 0 0 0 0 0 0 0 0 0 0 0 0 0 0 0 0 0	6 0 0 0 0 0 0 0 0 0 0 0 0 0 0 0 0 0 0 0	0000000000	11,735.00 5,050.00 17,142.00 5,558.00 7,171.00 11,457.34 0.00 4,433.00 62,546.34	315.00 0.00 1,356.80 0.00 0.00 0.00 0.00 0.00	11,420.00 5,050.00 15,785.20 5,558.00 7,171.00 11,457.34 0.00 4,433.00 0.00 60,874.54	000000000000000000000000000000000000000	00.00 00	11,420.00 5,050.00 15,785.20 5,558.00 7,171.00 11,457.34 0.00 4,433.00	350.00 212.00 192.00 162.00 0.00 0.00 0.00
Pre-Beginner Dog Train 2022 10 4 0 709.16 0.00 709.16 0.00 709.16 0.00 1295.00 0.00 1295.00 0.00 1295.00 0.00 1295.00 0.00 1295.00 0.00 1295.00 0.00 1295.00 0.00 1295.00 0.00 1295.00 0.00 0.00 0.00 0.00 0.00 0.00 0.00	520948_01	Extended Time-Jr. Le	2021	က <b>က</b>	4 4	0	3,225.00	0.00	3,225.00 3,225.00	0.00	0.00	3,225.00 3,225.00	75.00 <b>75.00</b>
0.00 0.	520950_02 520950_03 520950_03 520950_04 520950_04 520950_04 520950_05 520950_05 520950_07 520950_07 520950_07 520950_07 520950_07 520950_07 520950_07 520950_07 520950_07 520950_07 520950_07 520950_10 520951_03-1 520951_03-1 520951_04 520951_04	Pre-Beginner Dog Tra Pre-Beginner Dog Trainin Beginner/Intermediate Advanced Dog Traini Advanced Dog Traini Pre-Beginner Dog Traini Pre-Beginner Dog Trainin Beginner/Intermediate Advanced Dog Trainin Advanced Dog Trainin Advanced Dog Trainin Pre-Beginner Dog Trainin Advanced Dog Trainin	2022 2022 2022 2022 2022 2022 2022 202	55550000555000 <b>4</b> 55550000	4 / 0 0 + 0 0 0 0 0 0 0 0 0 0 0 0 0 0 0 0	• • • • • • • • • • • • • • • • • • •	709.16 1,295.00 61.66 0.00 200.00 0.00 1,449.17 740.00 185.00 0.00 0.00 0.00 0.00 5,194.99 1,110.00 0.00 0.00 0.00 0.00 0.00 0.00	00000000000000000000000000000000000000	709.16 1,295.00 61.66 0.00 0.00 1,449.17 740.00 0.00 0.00 0.00 0.00 555.00 0.00 0.00 1,110.00 0.00	00000000000000000000000000000000000000	00000000000000000000000000000000000000	709.16 61.66 0.00 200.00 0.00 1,449.17 740.00 185.00 0.00 0.00 0.00 0.00 0.00 0.00 0.00	246.68 0.00 0.00 0.00 0.00 0.00 0.00 0.00

# 22-23 Bottom Line Report - Detail



Activity	Description	Year	Max Count	Enrolled	W'List	Total Fees	Discount	Amount Paid	Misc Amt	Inst Pay	<b>Profit/Loss</b>	Refunds
520951 05-1	Pre-Beginner Dog Tra	2022	10	က	0	555.00	0.00	555.00	0.00	0.00	555.00	0.00
520951 05-1	Pre-Beginner Dog Tra	2023	9	0	0	0.00	0.00	0.00	0.00	00.00	0.00	00.0
520951 06-1	Beginner Dog Trainin	2022	10	က	0	555.00	0.00	555.00	0.00	00.00	555.00	0.00
520951 06-1	Beginner Dog Trainin	2023	10	0	0	0.00	0.00	0.00	0.00	0.00	0.00	0.00
520951 06-1	Beginner Dog Trainin	2024	10	0	0	0.00	0.00	00.00	0.00	00.00	0.00	0.00
520951_07	Advanced Dog Traini	2022	9	-	0	200.00	0.00	200.00	0.00	00.0	200.00	00.0
	Advanced Dog Traini	2023	9	0	0	0.00	0.00	0.00	0.00	00.0	0.00	0.00
	Advanced Dog Traini	2024	9	0	0	0.00	0.00	0.00	0.00	00.00	0.00	00.00
	Pre-Beginner Dog Tra	2022	10	-	0	185.00	0.00	185.00	0.00	00.00	185.00	00.00
	Pre-Beginner Dog Tra	2023	10	0	0	0.00	0.00	0.00	0.00	00.00	0.00	00.00
	Beginner Dog Trainin	2022	10	τ-	0	215.83	0.00	215.83	0.00	00.00	215.83	308.34
520951_09	Beginner Dog Trainin	2023	10	0	0	0.00	0.00	0.00	0.00	00.00	0.00	0.00
520951_10	Advanced Dog Traini	2022	9	-	0	200.00	00.00	200.00	0.00	0.00	200.00	0.00
520951_10	Advanced Dog Traini	2023	9	0	0	0.00	0.00	0.00	0.00	0.00	0.00	0.00
520951_10	Advanced Dog Traini	2024	9	0	0	0.00	0.00	0.00	00:00	0.00	0.00	0.00
			184	16	0	3,020.83	0.00	3,020.83	0.00	0.00	3,020.83	678.34
520952_02	Dog Therapy Class	2022	8	2	0	675.00	0.00	675.00	0.00	0.00	675.00	00.0
520952 03	Dog Therapy Class	2023	∞	က	0	675.00	0.00	675.00	0.00	0.00	675.00	0.00
520952 04	Dog Therapy Class	2023	80	0	0	0.00	0.00	00.00	0.00	00.00	0.00	00.0
			24	2	0	1,350.00	0.00	1,350.00	0.00	00'0	1,350.00	0.00
520961 01	Extended Time-Wood	2022	က	4	0	5.700.00	0.00	5,700,00	0.00	0.00	5.700.00	540.00
1	Extended Time-Wood	2022	o 0	12	0	30,961.25	1,008,00	29,953.25	0.00	00.00	29,953.25	00.0
520961_03	Extended Time-Wood	2022	15	15	2	32,273.55	1,240.40	30,903.90	0.00	00.00	30,903.90	1,443.80
	Extended Time-Wood	2022	7	8	0	27,871.00	585.00	27,286.00	0.00	0.00	27,286.00	325.00
		2022	က	4	3	12,612.00	0.00	12,612.00	0.00	0.00	12,612.00	0.00
	Extended Time-Wood	2022	24	24	0 0	98,148.00	6,372.00	91,776.00	0.00	0.00	91,776.00	7,803.90
	Extended lime-Wood	7077	۰ د	o •	0	0.00	0.00	0.00	0.00	0.00	0.00	0.00
520961_08	Extended Time-Wood	2022	- 5	- %	<b>)</b>	4,478.00	0.00	4,478.00	0.00	0.00	4,478.00	0.00
		7707	83	06	7	212,043.80	9,205.40	202,709.15	0.00	0.00	202,709.15	10,112.70
520962_01	Extended Time-Cante	2022	4	6	0	14,715.00	1,224.00	13,491.00	0.00	0.00	13,491.00	1,258.00
520962_02		2022	9	7	0	29,080.00	1,881.60	27,198.40	0.00	0.00	27,198.40	1,090.60
520962_03		2022	10	10	0	20,301.00	390.60	19,910.40	0.00	0.00	19,910.40	0.00
520962_04		2022	10	14	7	39,274.00	1,755.00	37,519.00	0.00	0.00	37,519.00	433.00
520962_05	Extended Time-Cante	2022	4 5	w <i>‡</i>	<b>&gt;</b> C	6,281.00	615.60	5,665.40	0.00	0.00	5,665.40	392.00
520962_07	Extended Time-Canter	2022	20	<u>†</u> C	t C	0.00	0.00	0.00	00.0	00.0	00.0	0000
520962 08	Extended Time Cante	2022	0	· <del>-</del>	0	332.90	0.00	332.90	00.0	0.00	332.90	0.00
520962_09	Extended Time Cante	2022	7	7	2	0.00	0.00	0.00	0.00	0.00	0.00	0.00
			55	69	<b>∞</b>	154,597.40	6,838.80	147,758.60	0.00	0.00	147,758.60	4,303.60



# 22-23 Bottom Line Report - Detail

Activity	Description	Year	Max Count	Enrolled	W'List	Total Fees	Discount	Amount Paid	Misc Amt	Inet Day	Drofit/I occ	Dofinade
								5		(n	201010	Colonia
520963 01	Extended Time-West/	2022	10	2	0	10.802.20	324.00	10 478 20	000	00 0	10 478 20	0
520963_02	Extended TimeWest/	2022	σ	α	· C	172	1 008 00	17 164 00			17 464 00	00.00
		2000	, 7	ρ	0 0	24,044,75	00.000,	0.40.40	0.00	0.00	17,104.00	100.00
520903		2022	= 0	2 0	<b>&gt;</b> (	51,944.73	932.50	31,012.15	0.00	0.00	31,012.15	0.00
		7077	×	x	0	14,726.25	292.50	14,433.75	0.00	0.00	14,433.75	1,234.90
		2022	∞	2	0	15,285.00	0.00	15,285.00	00.0	0.00	15,285.00	342.00
520963_06	Extended Time-West/	2022	1		0	33,547.25	881.20	32,666,05	00.00	0.00	32,666,05	764 00
520963 07	Extended Time West/	2022	4	0	0	00.00	0.00	00.0	000	0000	00.00	00.0
520963_08		2022	4	τ-	· C	4 478 00	000	7 478 DO	00.0		4 4 7 0 00	00.0
520963_09	Extended Time West/	2022	10	- 0	0 C	00.0	00.0	00.0	90.0	0.0	7,4,	0.0
		7707		7 2		77.000	Ę	0.00	0.00	0.00	00.00	0.00
			c/	CC	>	128,955.45	3,438.30	125,517.15	0.00	0.00	125,517.15	2,440.90
520964 01	Extended Time Indian	2022	4	2	0	8.330.00	0.00	8 330 00	000	000	8 330 00	1 350 00
520964 02	Extended Time Indian	2022	7	o.	0	20,825,00	1 008 00	19 817 00		00.0	10,000,00	00.00
		2022	12	100	ı c	24 380 75	00.000,	24 172 25	900	0.0	13,017.00	0.00
		2022	1 5	1 5	· ~	25,306,73	130.00	25,172.53	00.0	00.0	24,112.23	079.00
		2022	2 0	์ ผ	- c	47.06E.00	20.00	47,240,40	0.00	0.00	23,200.00	406.50
		2022	1 7	o ţ	0 0	17,903.00		04.040,71	0.00	0.00	17,349.40	684.00
		7000	<u>†</u> (	_ (	<b>O</b> (	36,941.23	2,619.00	20,322.25	0.00	0.00	56,322.25	1,233.00
	Extended Time Inglan	2022	<b>o</b>	<b>O</b>	0		0.00	0.00	0.00	0.00	0.00	158.00
520964_08	Extended Time Indian	2022	-	2	0	8,956.00	0.00	8,956.00	0.00	0.00	8,956.00	0.00
520964_09	Extended Time Indian	2022	7	7	0	0.00	00.0	00.0	0.00	0.00	0.00	0.00
			22	20	က	164,794.00	4,372.60	160,212.90	0.00	0.00	160,212.90	4,713.10
520065 01	Extended Time Hiem	2000	1	o	c	0	0000	000	0	(		,
520065 02	Extended Time Line	2022	~ 5	0 0	<b>&gt;</b> (	9,165.00	1 252 00	8,373.00	0.00	0.00	8,373.00	295.00
	Exterioed Time-nusill	2022	<u>ა</u> გ	υ <b>(</b>	<b>)</b>	20,843.00	1,008.00	19,835.00	0.00	0.00	19,835.00	0.00
		7707	<u>o</u> c	0 0	<b>)</b>	31,585.00	2,411.75	28,820.40	0.00	0.00	28,820.40	186.80
520905 04		7077	∞ α	∞ (	<b>)</b>	24,591.50	585.00	24,006.50	0.00	0.00	24,006.50	847.05
270362 02		7077	∞ !	: œ	0	18,918.00		18,302.40	0.00	0.00	18,302.40	125.00
		7077	15	Ξ,	0	47,474.00	8,603.60		0.00	0.00		181.20
220965_07		2022	m (	-	0	4,550.00	0.00	4,550.00	0.00	0.00	4,550.00	0.00
520965_08	Extended Ime-Husm	2022	က	0	0	0.00	0.00	0.00	0.00	0.00	0.00	0.00
520965_09	Extended Time-Husm	2022	10	9	0	00.00	0.00	0.00	0.00	0.00	00.0	0.00
			82	65	0	157,126.50	14,015.95	142,757.70	0.00	0.00	142,757.70	1,635.05
520966_01	Extended Time-North-	2022	2	က	_	3,890.00	0.00	3,890.00	0.00	0.00	3.890.00	00.066
520966_02	Extended Time-North-	2022	14	12	0	27,555.75	1,512.00	26.043.75	0.00	000	26 043 75	448 00
520966_03	Extended Time-North-	2022	12	6	0	16,829.00	705.25	16,123,75	00.0	000	16 123 75	1 091 00
520966 04	Extended Time-North-	2022	9	22	0	13,625,00	1 170 00	12 455 00	000	000	12,455,00	00.100,
520966 05		2022	4	7	0	22 129 00	1 231 20	20,897,80	00:0	0000	20.897.80	302.00
520966 06	Extended Time-North-	2022	4	4	C	10 736 75	00.0	10 736 75			10,736,76	356.40
520966 07		2022	C	C	) C	000	00:0	00.00	0000	000	2.00	330.40
520966 08	Extended Time-North-	2022	0	0 0	) C	8 981 00	00.0	8 98 1 00	9 6	00.0	00.00	00.1
520966 09	Extended Time-North-	2022	1 6	1 =	ο α		00.0	00.100,0	900	00.0	0,301.00	0.00
1			24	53	0	103 746 50	A 640 AE	420 05		00.0	00.00	0.00
			5	3	•	100,140,00	4,010,4	33, 120.03	0.00	0.00	39,128.05	4,562.80

# 22-23 Bottom Line Report - Detail

CRYSTAL LAKE PARK DISTRICT

Profit/Loss	Inst Pay P	Misc Amt	Discount Amount Paid Misc Amt Inst Pay Profit/Loss	Discount	inrolled W'List Total Fees	W'List	Enrolled	Max Count	Year	Description	vity

Activity	Description	Year	Max Count	Enrolled	W'List	Total Fees	Discount	Amount Paid	Misc Amt	Inst Pay	Profit/Loss	Refunds
520967 01	Extended Time-Glaci	2002	10	ıc	c	8 168 00	388 80	06 927 7	000	000	06 077 7	000
	Extended Time-Glaci	2022	2 =	ט עמ	0 0	12 455 00	504.00	11 951 00	90.0	00.0	11,951,00	280.00
520967_03		2022	14	14	o c	26,853,27	1 649 20	25,204,07	00.0	000	25,204,07	317.00
	Extended Time-Glaci	2022	<u> </u>	ַ ע	0 0	14 950 00	585.00	14.365.00	9 6	8 6	14 265 00	200.00
7067		2022	- 5	י כ	0 0	6,520.00	00.00	6,523.00	0.0	9.0	4,303.00	00.00
520967 06	Extended Time Class	2022	2 5	7 1	0 0	20,000,50	0.00	10,073.00	8.0	0.00	10,075,00	9.0
00 7060	Extended Time-Glaci	2022	2 5	~ 0	0	20,300.30	00.446.0	00.000	00.0	0.0	00.000	0.00
70_700	Extended Ilme-Glaci	7077	4 (	0 0	0	0.00	0.00	0.00	0.00	0.00	0.00	0.00
52096/_08	Extended Time-Glaci	7077	ω <b>(</b>	7 1	0	8,981.00	0.00	8,981.00	0.00	0.00	8,981.00	0.00
60-/960	Extended Time-Glaci	7077	2	2		0.00	0.00	0.00	0.00	0.00	0.00	0.00
			6/	22	0	98,980.77	5,071.00	93,909.77	0.00	0.00	93,909.77	705.00
520968 01	Extended Time-Jr. Le	2022	80	က	0	2,025.00	0.00	2,025.00	0.00	0.00	2,025.00	80.00
l			∞	က	0	2,025.00	0.00	2,025.00	0.00	0.00	2,025.00	80.00
RC Permanent C	Alex Stezskal PCT In	2022	20	4	0	1,584.00	0.00	1,584.00	0.00	0.00	1.584.00	0.00
	Alice Fellers PCT Ind	2022	20	4	0	360.00	00.00	360.00	00.0	000	360.00	000
	Amy Morgan PCT Ind	2021	20	. rc	o	1,008,00	000	1,008,00	000	000	1 008 00	000
	Andi Klein Balls Sum	2022	20	13.0	0	134.53	0000	134.53	0.00	00.00	134.53	11.21
	Andi Klein PCT Sum	2022	20	13	0	576.00	00.00	576.00	00.00	00.0	576.00	48.00
	Anna Meyers PCT Ind	2021	20	4	0	1,188.00	0.00	1,188.00	0.00	0.00	1,188.00	0.00
	Anna Meyers PCT Ind	2022	20	2	0	1,260.00	0.00	1,260.00	0.00	0.00	1,260.00	0.00
RC Permanent C	Anne MacArthur PCT	2022	20	9	0	144.00	0.00	144.00	0.00	00.0	144.00	0.00
	Anne Zanella Balls In	2021	20	8	0	140.16	0.00	140.16	0.00	00.00	140.16	0.00
	Anne Zanella Balls In	2022	20	œ	0	142.08	0.00	142.08	0.00	0.00	142.08	0.00
	Anne Zanella PCT Ind	2021	20	8	0	1,404.00	0.00	1,404.00	0.00	0.00	1,404.00	0.00
	Anne Zanella PCT Ind	2022	20	∞	0	1,368.00	0.00	1,368.00	0.00	0.00	1,368.00	0.00
	Barry Warzak PCT In	2022	20	9	0	1,224.02	0.00	1,224.02	0.00	0.00	1,224.02	308.24
	Barry Warzak PCT In	2021	20	_	0	1,440.00	0.00	1,440.00	0.00	0.00	1,440.00	80.00
	Barry Warzak PCT In	2022	20	7	0	1,440.00	0.00	1,440.00	0.00	0.00	1,440.00	50.00
RC Permanent C	Barry Warzak PCT Su	2022	20	ဖွ	0 (	288.00	0.00	288.00	0.00	0.00	288.00	0.00
	Becky Cortina PC1 In	2022	20	7	0	00.009	0.00	00.009	0.00	0.00	00.009	0.00
	Bill Hawes PCT Indoo	2022	20	<del>.</del> (	0	1,632.00	0.00	1,632.00	0.00	0.00	1,632.00	0.00
	Bill Hawes PC1 Indoo	2021	25	<b>o</b>	0	0.00	0.00	0.00	0.00	0.00	0.00	0.00
	Bill Hawes PCT Indoo	2022	20	τ-	0	1,584.00	0.00	1,584.00	0.00	0.00	1,584.00	0.00
	Bill Hawes PCT Indoo	2021	20	0	0	0.00	0.00	00.00	0.00	0.00	0.00	0.00
	Bob Harney PCT Indo	2022	20	7	0	1,404.06	0.00	1,404.06	0.00	0.00	1,404.06	0.00
RC Permanent C	Bob Harney PCT Su	2022	20	14	0	1,152.00	0.00	1,152.00	0.00	0.00	1,152.00	204.80
	Bob Rosulek Balls Ind	2021	20	æ	0	136.71	0.00	136.71	0.00	0.00	136.71	0.00
RC Permanent C	Bob Rosulek Balls Ind	2022	20	6	0	145.80	0.00	145.80	0.00	0.00	145.80	0.00
RC Permanent C	Bob Rosulek PCT Ind	2021	20	80	0	1,404.00	0.00	1,404.00	0.00	0.00	1,404.00	0.00
RC Permanent C	Bob Rosulek PCT Ind	2022	20	6	0	1,404.12	0.00	1,404.12	0.00	00.00	1,404.12	0.00
RC Permanent C	Bob Scherer Balls Ind	2021	20	10	0	243.15	0.00	243.15	0.00	0.00	243.15	16.21
RC Permanent C	Bob Scherer Balls Ind	2022	20	10	0	277.57	00.0	277.57	0.00	0.00	277.57	0.00
	Bob Scherer Balls Su	2022	20	10	0	74.78	0.00	74.78	0.00	0.00	74.78	00.00

# 22-23 Bottom Line Report - Detail

Activity Bottom Line Report

Activity	Description	Year	Max Count	Enrolled	W'List	Total Fees	Discount	Amount Paid	Misc Amt	Inst Pay	Profit/Loss	Refunds
D bornsont O	O Clica sostoto do do	000	Č	3	(							
	Scheler Dalls	2022	20	=	0	89.71	0.00	89.71	0.00	0.00	89.71	00.00
	Bob Scherer PCT Ind	2021	20		0	3.552.00	000	3 552 00	000	000	3 552 00	110.00
RC Permanent C	Bob Scherer PCT Ind	2022	20	10	C	3,552,00	000	3 552 00	000	00.0	0,225.00	0.40
RC Permanent C	Bob Scherer PCT Su	2022	05	10	) C	640.00	0000	0,000.00	00.0	00.0	3,332.00	0.00
RC Permanent C	Rob Scherer PCT Su	2022	25		0 0	200.057	9 6	20000	0.00	0.00	040.00	0.00
	Boris Jasovic PCT Ind	2027	8 6	_ <	0 0	700.00	0.00	750.00	0.00	0.00	/68.00	24.00
	Policy Country Con Tier	202	3 6	<b>o</b> (	<b>)</b> (	00.007	0.00	756.00	0.00	0.00	756.00	264.00
	Borls Jasovic PCT Ind	2022	20	7.	0	936.00	0.00	936.00	0.00	0.00	936.00	0.00
	Boris Jasovic PC1 Ind	2023	20	0	0	0.00	0.00	0.00	00.00	00.00	00.0	000
	Brendan Stafford Ball	2022	20	17	0	441.38	0.00	441.38	000	000	441 38	48.07
	Brendan Stafford PCT	2022	20	17	0	5.760.15	000	5 760 15	00.0		750 15	10.07
	Bud Lachel Balls Indo	2021	20	4	· C	11916	000	110 16	9.0	9.0	3,700.13	00.751
	Bud Lachel PCT Indo	2021	20	• <	o c	1 623 00	00.00	1.8.10	0.00	0.00	119.16	0.00
	Carol Kapa-Mashhur	202	3 4	† 4	<b>&gt;</b> 0	1,032.00	204.00	1,428.00	0.00	0.00	1,428.00	00.89
	Carol Kopp Washbur	2020	8 5	0 0	<b>&gt;</b> (	133.10	0.00	133.16	0.00	0.00	133.16	0.00
	Carol Napp-washbur	2022	25	9	0	138.31	0.00	138.31	0.00	00.0	138.31	29.02
	Carol Kapp-Washbur	2021	20	9	0	1,368.00	0.00	1,368.00	00.00	00.00	1.368 00	000
RC Permanent C	Carol Kapp-Washbur	2022	20	9	0	1,332.06	0.00	1,332.06	000	000	1 332 06	48.00
	Charles Donlea PCT I	2022	20	4	0	792.00	00.0	792 00	000	00.0	792.00	00.0
	Charlie Johnson PCT	2021	20	2	C	1 440 00	000	1 440 00	0000	9 6	1 4 4 0 00	9.0
RC Permanent C	Cheryl Carper Balls In	2021	20	4	) C	115.68		115.00	00.0	0.00	1,440.00	0.00
RC Permanent C	Cheryl Carper Balls In	2022	05	. 4	o c	137 56	900	124 56	0.00	0.00	115.68	21.00
	Cheryl Carner PCT In	2021	20 29	- <	0 0	00.40	0.0	06.40	0.00	0.00	134.56	0.00
	Chery Carpor DCT In	202	3 5	1 -	<b>O</b>	1,188.00		1,188.00	00.00	0.00	1,188.00	00.0
	Cheir Celealle PCT III	2022	ဂ္ဂ င်	4	0	1,296.00	0.00	1,296.00	0.00	00.0	1,296.00	0.00
	Chris Golonka PC I In	2022	20	4	0	1,440.00	0.00	1,440.00	0.00	0.00	1.440.00	0.00
	Chris Hindley Balls In	2021	20	10	0	129.65	0.00	129.65	0.00	0.00	129.65	5.50
	Chris Hindley Balls In	2022	20	80	0	123.36	0.00	123.36	0.00	00.00	123.36	000
	Chris Hindley PCT In	2021	20	10	0	1,332.00	0.00	1.332.00	0.00	000	133200	0000
	Chris Hindley PCT In	2022	20	<b>∞</b>	0	1,188.00	0.00	1 188 00	000	00.0	1 188 00	00.0
	Chris Thome PCT Ind	2021	20	7	0	94.62	0.00	94 62	00.0	00.0	04.62	00.0
RC Permanent C	Chuck Valle Balls Ind	2021	20	9	0	140.20	000	140.20	00.0	9.0	34.02	00.0
RC Permanent C	Chuck Valle Balls Ind	2022	20	7	0	155.51	0.00	155.51	00.0	8 6	155.20	00.0
RC Permanent C	Chuck Valle PCT Indo	2021	20	7	C	1 920 00	00.0	1 020 00		00.0	10000	0.00
RC Permanent C	Chuck Valle PCT Indo	2022	20	· œ	0 0	1 920 00	00.0	1 920 00	0.0	8.0	1,920.00	90.00
RC Permanent C	Craig Steagall Balls In	2021	202	^	o c	126.64	0.0	1,320.00	0.00	0.00	1,920.00	0.00
	Craig Steagall PCT In	2021	20	- 1	o c	100.04	0.0	130.04	0.00	0.00	136.64	0.00
	Cirt Volial PCT Indoo	2022	9 9	٠,	> 0	1,404.00	0.00	1,404.06	0.00	0.00	1,404.06	0.00
	Dalo Hoake Balla lad	2022	200	- (	0 (	/92.00	0.00	792.00	0.00	00.0	792.00	0.00
	Dale nerike balls ind	2021	200	Ω.	0	126.20	0.00	126.20	0.00	0.00	126.20	51.63
	Dale Henke Balls Ind	2022	20	9	0	121.03	00.0	121.03	0.00	0.00	121.03	34.58
	Dale Henke PCT Indo	2021	20	9	0	1,728.00	00.0	1,728.00	00.00	0.00	1 728 00	000
	Dale Henke PCT Indo	2022	20	9	0	1,776.00	0.00	1.776.00	00.00	000	1 776 00	6.25
	Dan Do PCT Indoor S	2021	20	-	0	1.008.00	000	1 008 00	000	00.0	00.000	0.50
	Dan Do PCT Indoor S	2022	20	•	0	1 044 00	000	1 044 00	00.0	9 6	1,006.00	0.00
RC Permanent C	Dan Do PCT Indoor S	2021	20	•	) C	1 044 00	00.0	00.44.00	00.0	00.0	1,044.00	0.00
RC Permanent C	Dan Do PCT Indoor S	2022	20		o c	00.440	0.0	044.00	0.00	0.00	1,044.00	0.00
	Dave Birr PCT Indoor	2022	8 6	- u	<b>&gt;</b> C	972.00	0.00	972.00	0.00	0.00	972.00	0.00
		707	00	D	>	1,920.00	0.00	1,920.00	0.00	0.00	1,920.00	0.00

User: kreckamp Run Date/Time: 01/12/2024 @ 12:32 pm

# 22-23 Bottom Line Report - Detail

FAL LAKE C DISTRICT				
L LAKE DISTRICT				
L LA	Щ		5/	
	RYSTALIA	SISTRIC		

Activity	Description	Year	Max Count	Enrolled	W'List	Total Fees	Discount	Amount Paid	Misc Amt	Inst Pay	Profit/Loss	Refunds
	FOO		ç	ı	c	7	0	040	d	d	0.00	,
	Dave Birr PC Indoor	7077	2	C	0	1,919.98	0.00	1,919.98	0.00	0.00	1,919.98	44.12
RC Permanent C	Dave Carey Balls Ind	2021	20	17	0	357.59	0.00	357.59	0.00	0.00	357.59	0.00
RC Permanent C	Dave Carey Balls Ind	2022	20	18	0	371.64	24.00	347.64	00.00	0.00	347.64	0.00
RC Permanent C	Dave Carey Balls Ind	2022	20	g	C	116.54	000	116.54	000	000	116.54	000
Permanent	Dave Carey PCT Indo	2021	02	. 85	· C	4 896 10	527 24	4 368 86	000	000	4 368 86	000
Permanent	Dave Carey PCT Indo	2022	25	5 6	o C	4 752 25	279 60	4 472 65	000	00.0	4 472 65	00.0
Dermonent	Dave Caley I Of Indo	2027	8 6	2 1	0 0	4 4 5 5 0 0	64.33	4,707.60	00.0	900	4,700,60	00.0
Leillanen	Dave Caley PC1 IIIdo	2020	8 8	~ (	0 0	1,132.00	04.32	00.700,1	0.00	0.00	1,007.00	0.00
	Dave Carey PCI Indo	2022	2	٥	0	1,632.00	0.00	1,632.00	0.00	0.00	1,632.00	0.00
	Dawn Heil PCT Indoo	2021	20	1	0	1,296.00	00.0	1,296.00	0.00	0.00	1,296.00	157.84
RC Permanent C	Dawn Heil PCT Indoo	2022	20	7	0	1,295.93	0.00	1,295.93	0.00	0.00	1,295.93	18.42
RC Permanent C	Debbie Burgess PCT	2021	20	2	0	1,440.00	0.00	1,440.00	0.00	0.00	1,440.00	0.00
	Debbie Burgess PCT	2022	20	9	0	1,440.00	0.00	1,440.00	0.00	0.00	1,440.00	0.00
	Dennis Eaulds PCT In	2022	25.05	, <del>(</del> ,	· C	3 839 95	000	3 839 95	000	000	3 839 95	000
Permanent	Dennis Faulds DCT In	2021	8 6	2 4	o c	3 658 74	00.0	3,658,74		00.0	3,658,74	12.06
Dermonont	Dennis Ladida LOLIII	202	8 6	2 <	0	1,000.1	9.0	4,000.14	00.0	00.0	4,000.1	10.30
	Donna McGarry PCI	1202	2 5	<b>4</b> r	> 0	1,332.00	0.00	1,552.00	0.00	0.00	1,332.00	9.14
	Donna McGarry PCI	2022	20	Ç,	0	1,332.00	0.00	1,332.00	0.00	0.00	1,332.00	0.00
	Fred Matthias Balls In	2022	20	œ	0	292.87	19.50	273.37	0.00	0.00	273.37	0.00
RC Permanent C	Fred Matthias Balls In	2022	20	8	0	299.04	00.0	299.04	0.00	0.00	299.04	0.00
	Fred Matthias Balls S	2022	20	ĸ	0	39.43	2.80	36.63	0.00	0.00	36.63	00.00
	Fred Matthias Balls S	2022	25	α	) C	127.30	3 62	123 68	000	000	123 68	23.21
	Fred Matthias Dalls C	2000	8 4	7 0	0 0	00.77	20.0	144.00	000	0000	144.00	2.07
	Matthias Balls	2022	2 2	~ 0	0 0	2711.60	0.00	111.23	0.00	0.00	2710.00	0.00
	Matthias PCI	2022	2	00	0	3,744.00	234.00	3,510.00	0.00	0.00	3,510.00	0.00
		2022	20	œ	0	3,840.00	0.00	3,840.00	0.00	0.00	3,840.00	0.00
RC Permanent C	Fred Matthias PCT S	2022	20	က	0	147.00	24.50	122.50	0.00	0.00	122.50	0.00
RC Permanent C	Fred Matthias PCT S	2022	20	80	0	1,088.02	72.54	1,015.48	0.00	0.00	1,015.48	192.00
	Fred Matthias PCT S	2022	20	7	0	952.00	0.00	952.00	0.00	0.00	952.00	0.00
	_	2022	20	2	0	1.332.00	0.00	1.332.00	0.00	0.00	1.332.00	00.00
	Gail Majewski PCT In	2021	20	4	0	1,188.00	0.00	1,188,00	0.00	0.00	1.188.00	0.00
	Gerry Guilbeault PCT	2022	20	· c	0	880 48	000	880.48	00.00	00.00	880.48	00.0
	Grant Nyhammer PC	2022	25	· <del>-</del>	· C	192 00	000	192 00	000	000	192 00	000
	Hank Reinke Balle Ind	2027	2 2	- σ	0 0	259.35	000	259.35	00.0	000	259.35	000
	Hank Lointo Balle Ind	2022	20	α	0 0	22.52		276.64	00.0	00.0	276.64	00.0
	Look Deinke Dalls IIId	2022	9 9	o c	0 0	2 456 00	8 6	2 456 00	9.0	90.0	3 456 00	8 6
	Halik Reliike Pot IIId	202	2 2	n (	0	0,430.03	00.0	0,400.03	8.0	8.6	0,400.00	20.00
	Hank Keinke PCT Ind	2022	200	י מ	0 0	3,011.23	0.00	3,011.23	0.00	0.00	3,011.23	00.47
	Holly Hawes PCT Ind	2022	20	9	<b>o</b> (	92.52	0.00	92.52	0.00	0.00	92.52	0.00
	Holly Hawes PCT Ind	2021	20	7	0	143.85	0.00	143.85	0.00	0.00	143.85	0.00
RC Permanent C	Holly Sorensen Balls I	2021	20	8	0	126.22	0.00	126.22	0.00	0.00	126.22	0.00
RC Permanent C	Holly Sorensen Balls I	2022	20	6	0	149.85	2.00	144.85	0.00	0.00	144.85	0.00
RC Permanent C	Holly Sorensen PCT I	2021	20	8	0	1,260.00	0.00	1,260.00	0.00	0.00	1,260.00	0.00
RC Permanent C	Holly Sorensen PCT I	2022	20	თ	0	1,350.00	45.00	1,305.00	0.00	0.00	1,305.00	0.00
RC Permanent C	Ildi Magyar PCT Indo	2021	20	7	0	69.72	0.00	69.72	0.00	0.00	69.72	0.00
RC Permanent C	Ildi Magyar PCT Indo	2022	20	7	0	144.00	0.00	144.00	00.0	0.00	144.00	0.00
RC Permanent C	Jack Schoenholtz PC	2021	20	4	0	1,224.00	0.00	1,224.00	0.00	0.00	1,224.00	0.00
	Jack Schoenholtz PC	2022	20	4	0	1,224.00	0.00	1,224.00	00.0	00.0	1,224.00	0.00

## 22-23 Bottom Line Report - Detail

Activity Bottom Line Report

Activity	Description	Year	Max Count	Enrolled	W'List	Total Fees	Discount	Amount Paid	Misc Amt	Inst Pav	Profit/Loss	Refunds
O +000000000000000000000000000000000000		2000	i	1								
	Jack Wall Balls Indoor	707	20	_	0	202.44	0.00	202.44	00.0	000	202 44	5 25
RC Permanent C	Jack Wall Balls Indoor	2021	20	4	C	11916		11016		9 6	440.44	0.60
RC Permanent C	Jack Wall PCT Indoor	2021	2	. 0	0 0	0.10.0	0.00	0.10.10	0.00	0.00	119.16	0.00
	TOOP III TOO NOT YOU	1000	8 8	o <del>-</del>	<b>o</b> (	5,027.34	0.00	3,027.34	0.00	0.00	3,027.34	281.32
	Jack Wall FOI III UOU	202	00	4	0	1,496.13	0.00	1,496.13	0.00	0.00	1,496,13	27174
Permanent	Jackie Crospy PCI In	7077	20	9	0	1,044.00	00.0	1.044.00	00.00	00.0	1 044 00	000
Permanent	Jan Sarbaugh Balls S	2022	20	0	0	0.00	0.00	000	000	00.0	00.1	9 6
	Jan Sarbaugh PCT S	2022	20	9	0	126.01	000	126.01	0000	9 6	100.00	00.0
RC Permanent C	Jeff Davenport PCT I	2021	50	10		3 7 4 3 0 8	0000	2742.00	00.0	0.00	170.01	0.00
RC Permanent C	leff Dayennort DCT I	2022	9 6	2 7	o c	0,000	0.00	0,740.90	0.00	0.00	3,743.98	0.00
	loff Front DOT 1-4-1	7000	2 2	= ,	<b>O</b>	3,840.03	74.67	3,765.36	0.00	0.00	3,765.36	7.13
	Jeli Frank PC I Indoo	1707	20	4	0	1,296.00	0.00	1,296.00	0.00	00.00	1.296.00	000
	Jeff Frantz PCT Indoo	2022	20	4	0	1.152.00	00.00	1 152 00	000	00.0	1 150.00	9 6
	Joan Ryckman PCT I	2021	20	2	0	1 296 00	000	1 296 00		9 0	1,025.00	0.0
RC Permanent C	Joan Ryckman PCT I	2022	02	4	o C	1 440.00	00.0	1,230.00	0.0	0.00	1,296.00	0.00
RC Permanent C	John Cidulka Balls In	2022	202	+ *	0 0	7,000	0.00	1,440.00	0.00	0.00	1,440.00	0.00
	John Cidulko DCT La	2022	3 5	- ,	<b>)</b>	108.41	0.00	108.41	0.00	0.00	108.41	0.00
	John Cidulka POL Ind	2022	20	_	0	1,392.00	0.00	1,392.00	0.00	0.00	1.392.00	00.0
	John Kavalunas PCI	2021	20	9	0	1,701.88	0.00	1,701.88	0.00	000	1 701 88	00.0
	John Kavalunas PCT	2022	20	7	0	1.680.00	105.00	1 575 00	000	00.0	1 575 00	0.0
	John Kavalunas PCT	2022	20	7	С	288 00	18.00	22.0.00	9 6	0.00	00.070	0.00
RC Permanent C	Jon Olsen Balls Indoo	2022	020	1	o C	220.00	500	270.00	0.00	0.00	270.00	0.00
	Ochul TO nolon	2022	8 6	- 7	<b>o</b> c	60.622	0.00	69.677	0.00	0.00	229.69	23.18
	Light Verba Balla Lada	2000	2 (	= (	<b>&gt;</b> (	7,232.20	0.00	2,232.20	0.00	0.00	2,232.20	0.00
	Judy Krollii Balls Indo	7707	ဂ္ဂ	9	0	142.05	0.00	142.05	0.00	0.00	142.05	000
	Judy Krohn PCI Indo	2022	20	9	0	1,368.00	00.00	1.368.00	000	000	1 368 00	000
	Julie Gibson PCT Ind	2021	20	4	0	480.00	000	480.00		9 6	700.00	0.0
RC Permanent C	Julie Laquet Balls Ind	2021	20	0	0	000	000	00.00	00.0	9.0	400.00	0.00
RC Permanent C	Julie Laguet PCT Ind	2021	20	C	· C	000	000	90.0	900	0.00	0.00	0.00
RC Permanent C	Julie Laguet PCT Ind	2021	2 2	. 4	o c	0.007	00.0	0.00	0.00	0.00	0.00	0.00
	Inlie Lagract DCT Ind	2022	8 4	5 4	<b>&gt;</b> 0	2,709.20	0.00	2,709.20	0.00	0.00	2,709.20	44.13
	Thomson DCT	2022	2 5	<u>o</u> (	<b>)</b> (	2,736.02	0.00	2,736.02	0.00	0.00	2,736.02	0.00
	Julie Hollipson PCI	2021	<u>۱</u>	∞ .	0	672.00	0.00	672.00	0.00	0.00	672.00	00.0
	Julie I nompson PCI	2022	20	∞	0	1,440.00	0.00	1,440.00	0.00	0.00	1 440 00	60.09
	Karen Altemoos-Kast	2022	20	∞	0	1,248.00	0.00	1.248.00	000	000	1 248 00	00.00
	Karen Seeger PCT In	2021	20	9	0	108.00	0.00	108 00	000	00.0	108.00	00.0
	Karen Seeger PCT In	2022	20	2	0	108.00	000	108 00	00.0	00.0	00.00	0.0
	Kathy Martinez PCT I	2022	20	7	0	108 00	000	108.00		00.0	700.00	0.00
	Kris Reichert PCT Ind	2021	20	24	0	3 672 00	00.0	3 672 00	0.0	000	100.00	0.00
RC Permanent C	Kris Reichert PCT Ind	2022	05	26	o C	3 456 00	9 6	0,077,00	0.00	0.00	3,672.00	0.00
RC Permanent C	Leah Trader Balls Ind	2021	20	2 6	o c	0,400.00	0.00	3,436.00	0.00	0.00	3,456.00	0.00
	Leah Trader Balls Ind	2022	8 4	0 7 6	<b>&gt;</b> (	243.12	1.14	535.38	0.00	0.00	535.38	36.16
	Leall Hadel Dalls IIId	2022	00.5	77	0	298.08	0.00	598.08	0.00	0.00	598.08	0.00
	Lean Trader PC1 Ind	2021	20	22	0	5,760.02	187.88	5,572.14	00.00	00.00	5 572 14	156 71
	Lean Trader PCT Ind	2022	20	24	0	5,760.00	180.00	5,580.00	0.00	000	5 580 00	
		2021	20	2	0	552.00	0.00	552.00	000	000	552.00	00.0
	Linda Dschida PCT In	2022	20	2	0	00.009	000	600 00	00.0	900	800.00	0.0
	Linda Kost Bremseth	2021	20	9	0	108 00	3.42	104 58	900	00.0	000.00	0.00
RC Permanent C	Linda Kost Bremseth	2022	20	œ	) C	108.00	27.0	24.50	0.00	0.00	104.38	0.00
RC Permanent C	Linda Kost Bremseth	2021	50	<u>ب</u>	) C	288 00	0 0 0 0	25.101	0.00	0.00	101.22	0.00
		 	3	o	o	700.00	74.00		0.00	0.00	264.00	0.00

User: kreckamp Run Date/Time: 01/12/2024 @ 12:32 pm

# 22-23 Bottom Line Report - Detail

CRYSTAL LAKE PARK DISTRICT		
S	RICT	
PA	S	
0	PA	

Activity	Description	Year	Max Count	Enrolled	W'List	Total Fees	Discount	<b>Amount Paid</b>	Misc Amt	Inst Pay	Profit/Loss	Refunds
RC Permanent C	Linda Kost Bremseth	2022	50	ĸ	C	240 00	24 00	216 00	000	000	216.00	32 00
RC Permanent C	Linda Langhorst PCT	2022	25	α	· C	936.00	000	936.00	000	000	936.00	000
Permanent	Linda Waco PCT indo	2021	2 2	7	o c	108.00	00.0	108.00		0000	108.00	900
Dormanent	Linda Waco I Or Hido	202	3 6	- 1	0 0	00.00	00.0	00.00	9.0	9 6	100.00	9.5
Leillialleill	LINION WACO FOLLINO	2022	00.5	, ,	0 (	00.001	0.00	100.00	0.00	0.00	108.00	0.5
Permanent	Lisa Dalton PCI Indo	2021	20	4	0	108.00	0.00	108.00	0.00	0.00	108.00	0.00
	Lisa Dalton PCT Indo	2022	20	2	0	72.00	00.0	72.00	0.00	0.00	72.00	0.00
RC Permanent C	Liz Smith PCT Indoor	2021	20	6	0	72.00	00.00	72.00	0.00	0.00	72.00	0.00
RC Permanent C	Liz Smith PCT Indoor	2022	20	6	0	144.00	0.00	144.00	0.00	00.00	144.00	00.9
RC Permanent C.	Mariann Zimmerman	2021	05	4	C	1 440 00	000	1 440 00	000	000	1 440 00	000
	Marily a Managand	2000	8 6	- <del>1</del>	0 0	90.00		00.00		00.0	90.044,	9 6
	Marilyn McDermand	2022	00.5	פ י	<b>&gt;</b> (	03.70	0.00	03.70	0.00	0.00	03.70	0.00
$\mathbf{c}$	Marilyn McDermand	2022	20	15	0	575.99	0.00	575.99	0.00	0.00	575.99	0.00
RC Permanent C	Mark Leitner Balls Ind	2022	20	2	0	112.15	0.00	112.15	0.00	0.00	112.15	16.83
RC Permanent C	Mark Leitner PCT Ind	2022	20	2	0	1,440.00	144.00	1,296.00	0.00	0.00	1.296.00	13.20
RC Permanent C	Marti Kahn PCT Sum	2022	20	4	C	141 00	000	141 00	000	000	141 00	000
	Mary Louise Blancy D	2007	200	- u	o c	108.00		100.00			00.00	
	Maly Louise Blailey F	202	S (	ט נ	> 0	100.00	0.00	100.00	0.00	0.00	100.00	0.00
	Mary Louise Blaney P	7077	2	ဂ	>	108.00	0.00	108.00	0.00	0.00	108.00	0.00
	Meg Lane PCT Indoor	2022	20	œ	0	2,496.00	0.00	2,496.00	0.00	0.00	2,496.00	0.00
RC Permanent C	Meg Lane PCT Indoor	2021	20	4	0	124.50	0.00	124.50	0.00	0.00	124.50	4.50
	Nancy Bengtson PCT	2021	20	5	С	1 260 04	000	1 260 04	000	000	1 260 04	00 0
0	Nancy Beneficon DCT	2022	20	o c			00:0	000			0.001	000
	Namey Deligison For	2000	3 2	·	0	0.00	0.00	0.00	00.0	0.0	0.00	0.0
	Nicole ODea PCT Ind	7077	20	4	>	84.00	0.00	84.00	0.00	0.00	84.00	0.00
	Nicole ODea PCT Ind	2022	20	4	0	144.00	0.00	144.00	0.00	0.00	144.00	0.00
RC Permanent C	Pam Johnson Balls In	2021	20	9	0	119.19	00.0	119.19	0.00	0.00	119.19	0.00
RC Permanent C	Pam Johnson Balls In	2022	20	9	0	130.82	00.00	130.82	0.00	0.00	130.82	0.00
	Pam Johnson PCT In	2021	ני	ω.	· C	1 224 00	000	1 224 00	000	000	1 224 00	000
	Dom Johnson DOT In	202	9 4	9 (4	0 0	7 750 00	9 6	725.00	9 9	9 6	1 250 00	9 6
	Paril Jornison PCI III	2022	200	0 (	<b>o</b> (	00.662,1	0.00	00.667,1	0.00	0.00	00.662,1	0.00
	Pat Notzinger PC1 In	2021	20	ກ	0	141.00	0.00	141.00	0.00	0.00	141.00	0.00
	Pat Nofzinger PCT In	2022	20	∞	0	126.00	0.00	126.00	0.00	0.00	126.00	3.00
RC Permanent C	Pat Urban Balls Indoo	2021	20	20	0	401.31	0.00	401.31	0.00	0.00	401.31	0.00
RC Permanent C	Pat Urban Balls Indoo	2022	20	20	0	426.22	0.00	426.22	0.00	0.00	426.22	0.00
RC Permanent C	Pat Urban PCT Indoo	2021	20	20	0	4,103.94	0.00	4,103.94	0.00	0.00	4,103.94	0.00
RC Permanent C	Pat Urban PCT Indoo	2022	20	20	0	4,104.01	0.00	4,104.01	0.00	0.00	4,104.01	0.00
	Patti Binklev Balls Ind	2021	20	12	0	249.68	0.00	249.68	0.00	0.00	249.68	16.64
	Patti Binkley Balls Ind	2022	200	1	c	265 79	000	265 79	000	000	265 79	48.30
	Patti Rinkley Balls Su	2022	20	. α	· C	44 88	000	44.88	000	000	44 88	000
	Patti Binkley PCT Ind	202	2 6	13.0	o c	2 736 00	00.0	2 736 00	00.0	00.0	2 736 00	182.40
	Dotti Dinklov DCT Ind	2022	86	5 7	o c	2 550 54	8 6	2,500.00	900	0000	2,500.00	161.04
	Dotti Diakley POT III	2000	8	- °	o c	2000.04	0.0	200.04	0.00	00.0	200.04	10.0
RC Permanent C	Pattl Binkley PC   Su	7077	ဂ င	jo	<b>o</b> (	288.00	0.00	288.00	0.00	0.00	288.00	0.00
	Priten Patel Balls Indo	2021	200	<u>-</u> [	<b>-</b>	393.48	0.00	393.48	0.00	0.00	393.48	116.36
	Priten Patel PC1 Indo	2021	2 2	۲,	<b>O</b> (	5,759.88	0.00	5,759.88	0.00	0.00	5,759.88	2/4.28
	Ralph Stengel Balls In	7077	200	4 ı	<b>o</b> (	108.40	0.00	108.40	0.00	0.00	108.40	0.00
	Ralph Stengel PC1 In	2022	20	٠ ٢	0	955.20	0.00	955.20	0.00	0.00	955.20	55.74
RC Permanent C	Rik Kantor PCT Indoo	2021	20	ω	0	1,776.00	0.00	1,776.00	0.00	0.00	1,776.00	0.00
RC Permanent C	Rik Kantor PCT Indoo	2022	20	8	0	1,680.00	0.00	1,680.00	00.00	0.00	1,680.00	0.00

#### CRYSTAL LAKE PARK DISTRICT

# 22-23 Bottom Line Report - Detail

Activity	Description	Year	Max Count	Enrolled	W'List	Total Fees	Discount	Amount Paid	Misc Amt	Inst Pay	Profit/Loss	Refunds
RC Permanent C	Rob Revak PCT Indo Rob Revak PCT Indo Robert Harney PCT I Robin Reid PCT Indo Robin Reid PCT Indo Robin Shechtman Bal Robin Shechtman Bal Robin Shechtman PC Robin Sh	2022 2022 2022 2022 2022 2022 2022 202	222222222222222222222222222222222222222	9 9 9 9 9 9 9 9 9 9 9 9 9 9	000000000000000000000000000000000000000	1,331.94 1,440.00 1,440.00 1,440.00 1,440.00 1,260.00 1,260.00 1,152.00 1,152.00 1,260.00 1,152.00 1,260.00 1,260.00 1,152.00 1,296.00 1,296.00 1,296.00 1,296.00 1,233.93 1,332.00 1,332.00 1,332.00 1,332.00 64.50 67.28 1,332.00 67.28 1,332.00 64.50 67.28		1,331.94 1,331.94 1,404.06 108.00 144.00 357.60 381.31 126.24 149.53 3,600.00 1,400.00 1,260.00 1,260.00 1,260.00 1,260.00 1,296.00 1,152.00 396.00 1,152.00 396.00 1,152.00 1,271.12 231.30 1,233.93 1,233.93 1,332.00 67.28 67.28 67.28 1,332.00 67.28 67.28		000000000000000000000000000000000000000	1,331.94 1,331.94 1,440.00 1,260.00 1,296.00 1,296.00 1,296.00 1,296.00 1,296.00 1,232.00 1,233.93 1,332.00 1,233.93 1,332.00 1,233.93 1,332.00 1,3	27.34 10.00 0.00 0.00 0.00 0.00 0.00 0.00 0.00 0.00 180.00 180.00 0.00
RC Permanent C RC Permanent Gr RC Permanent Gr PC Permanent Gr	Wayne Davis PCT Ind Amy Morgan Lesson I Andi Klein Lesson Su	2022 2021 2022	12250 - 12250 - 50 50 50 50 50 50 50 50 50 50 50 50 50	1933   5	• • • • •	972.00 <b>255,799.43</b> 2,879.94 2,880.00	2,281.61 0.00 0.00 0.00	972.00 253,517.82 2,879.94 2,880.00	00.0 00.0 00.0	8.00 8.00 8.00 8.00 8.00 8.00 8.00 8.00	972.00 <b>253,517.82</b> 2,879.94 2,880.00	145.60 5,387.07 0.00 240.00
AC Permanent Gr		7707	Oc.	4	>	00.000,1	0.00	00.060,1	0.00	0.00	1,050.00	300.00

Activity Bottom Line Report

- Detail	
Report	١
ine R	
tom L	:
22-23 Botton	
22-2	

CRYSTAL LAKE PARK DISTRICT

Activity D	Description	Year	Max Count	Enrolled	W'List	Total Fees	Discount	Amount Paid	Misc Amt	Inst Pav	Profit/Loss	Refunds
										-		
Permanent Gr A	Anne MacArthur Less	2022	20	9	0	4.200.00	0.00	4 200 00	000	00 0	4 200 00	000
Ü	Chris Thome Lesson I	2021	20	0 00	o C	4 320 00	000	4 320 00	000	00.0	4 320 00	360.00
ر ان ر	Chris Thoma Lesson	2022	2 2	o	0 0	2,020.00	90.0	2,020.02	00.0	9 6	2,520.00	00.00
5 6		7707	8 8	n (	0	2,040.00	0.0	2,040.00	0.00	0.00	2,040.00	0.00
פ	Holly Hawes Lesson I	7077	ဂ	וס	0 (	3,702.90	0.00	3,702.90	0.00	0.00	3,702.96	0.00
5	Holly Hawes Lesson I	2021	20	,	0	4,320.05	0.00	4,320.05	0.00	0.00	4,320.05	0.00
_ ნ	ldi Magyar Lesson In	2021	20	∞	0	4,079.88	0.00	4,079.88	0.00	0.00	4,079.88	0.00
Permanent Gr Ilc	ldi Magyar Lesson In	2022	20	7	0	4,200.00	0.00	4,200.00	0.00	0.00	4,200.00	0.00
Permanent Gr Ja	Jackie Crosby Lesson	2022	20	7	0	2.790.00	00.00	2.790.00	0.00	0.00	2.790.00	180.00
ċ	Karen Seeder Lesson	2021	05	· ·	· C	4 320 00	000	4 320 00	000	000	4 320 00	000
. d	Karan Seeder Lesson	2022	200	ט ע	0 0	00.020,7	90.0	00.000, 1	0000	9 6	4 200 00	900
5 d	alell deegel Lessoll	2000	3 5	1 0	0	4,400.00	0.0	4,400.00	0.00	0.0	4,200.00	0.00
<u>_</u>	Aatny Martinez Lesso	7077	ევ <u>:</u>	- !	<b>o</b> (	4,440.00	0.00	4,440.00	0.00	0.00	4,440.00	0.00
Permanent Gr Le	eah Trader Lesson	2022	20	10	0	2,400.00	120.00	2,250.00	0.00	0.00	2,250.00	0.00
Permanent Gr Li	inda Dschida Lesson	2021	20	2	0	2,960.10	00.00	2,960.10	0.00	0.00	2,960,10	0.00
Ğ	inda Dschida Lesson	2022	20	5	0	2,800,10	00.00	2,800,10	00.0	00.0	2,800,10	98.00
- ن ن	inda Kost Bremseth	2021	2.02	<u>ب</u>	· C	4 440 00	141 60	4 298 40	00.0	00.0	4 298 40	00.0
ָ קַּי	inda Koet Bromeoth	202	8 6	o u	0 0	440.00	277 50	4 162 50	9 6	900	1 162 50	900
5 6	inde Kost Dremoeth	2000	8 6	<b>0</b>	0 0	00.044,0	220.00	4,102.30	0000	9 6	4,102.30	0.00
5 0	inda kost bremsetn	707	2 2	ס נ	<b>o</b> (	0,040.00	00.027	0.026,7	0.00	0.00	0.026,7	0.00
5	Inda Kost Bremseth	2022	25	ဂ	0	4,319.98	392.73	3,927.25	0.00	0.00	3,927.25	1,828.27
Permanent Gr Li	inda Waco Lesson I	2021	20	7	0	4,320.00	0.00	4,320.00	0.00	0.00	4,320.00	0.00
Permanent Gr Li	inda Waco Lesson I	2022	20	7	0	4,320.00	00.0	4,320.00	0.00	0.00	4,320.00	00.09
Ö	isa Dalton Lesson In	2021	20	4	0	2,800,00	00.00	2.800.00	0.00	0.00	2,800.00	1,400.00
Ü	isa Dalton Lesson In	2022	20	5	C	2,800,00	00.0	2,800,00	000	00.0	2,800,00	00.0
	iz Smith Lesson Indo	2021	2 6	ο σ	o c	4 320 00	00.0	4 320 00	00.0	00.0	7 320 00	0000
5 č	it Cmith Losson Indo	202	8 6	. <del>.</del>	0 0	4,020.00	0.0	4,320.00	9 6	0.0	4,320.00	0.00
5 0	A + Kelen Lesson IIIdo	7707	3 6	2 •	0 0	4,519.90	0.00	4,019.90	9.0	0.00	4,019.90	0.00
5	Marti Kann Lesson Su	7077	2	4	0	940.00	0.00	940.00	0.00	0.00	940.00	0.00
<del>ნ</del>	Mary Louise Blaney L	2021	20	2	0	4,080.00	0.00	4,080.00	0.00	0.00	4,080.00	0.00
Permanent Gr N	Mary Louise Blaney L	2022	20	2	0	4,080.00	0.00	4,080.00	0.00	0.00	4,080.00	96.00
_ ნ	Meg Lane Lesson Ind	2021	20	7	0	4,079.99	00.0	4,079.99	00.0	00.0	4,079.99	105.00
Permanent Gr N	Nicole ODea Lesson I	2022	20	4	0	3,200.00	0.00	3,200.00	0.00	0.00	3,200.00	0.00
Ö	Nicole ODea Lesson I	2022	20	4	0	3,120.00	0.00	3,120.00	0.00	0.00	3,120.00	0.00
Ğ	Pat Nofzinger Lesson	2021	20	10	0	4.320.00	00.00	4,320.00	00.00	00.00	4.320.00	180.00
Ö	Pat Nofzinger Lesson	2022	20	œ	0	4,320.00	00.0	4,320.00	00.00	00.0	4 320 00	36.00
Ğ	Pat Urban Lesson Su	2022	20	6	0	1,395,00	00.00	1,395.00	0.00	00.00	1,395.00	45.00
Ö	Robin Reid Lesson In	2021	20	2	0	4,440.00	00.00	4,440.00	00.0	00.0	4 440 00	0.00
Č	Robin Reid Lesson S	2022	50	4	c	1 200 00	000	1 200 00	000	000	1 200 00	000
	Robin Reid Lesson S	2022	20	4	0	1 440 00	00.0	1,440.00	000	00.0	1 440 00	000
,	Spady Kirkly Locas	2022	2 2	. (		2 880 00		2 880 00			00 088 6	
ָּהָ ל	Modinos I oco	2022	8 6	7 (	<b>&gt;</b> C	2,000.00	00.0	2,980.00	0000	00.0	2,000.00	00.0
5 0	Sriaron Marinez Less	7707	00.00	- 1	<b>&gt;</b> 0	7,000.00	0.00	7,000.00	0.00	0.00	7,000.00	0.0
5	Sue I hompson-Krpan	2021	2 5	_ (	<b>o</b> (	4,320.00	0.00	4,320.00	0.00	0.00	4,320.00	0.00
დ	Sue Thompson-Krpan	2022	20	9 .	0	4,320.00	0.00	4,320.00	0.00	0.00	4,320.00	30.00
Permanent Gr T	Ferri Lake Lesson ind	2022	20	4	0	4,440.00	0.00	4,440.00	00.00	0.00	4,440.00	0.00
			2200	286	0	158,357.98	1,681.83	156,676.15	0.00	0.00	156,676.15	5,003.27
RC Travel Team N	NITTL Div 2 Central	2022	20	6	0	7,650.00	433.50	7,216.50	00.00	0.00	7,216.50	35.25

Refunds

418.50 0.00 0.00 0.00 0.00 453.75

0.00 586.00 0.00 **586.00** 

0.00

0.00

### Admin Users

## 22-23 Bottom Line Report - Detail

CRYSTAL LAKE PARK DISTRICT

Activity Bottom Line Report

Profit/Loss	6,304.80 6,512.16 6,327.84 7,398.84 6,936.00 <b>40,696.14</b>	0.00 1,053.00 0.00 1,053.00	1,690.00	0.00	2,323,00 2,535,00 1,462.50 3,136.50 <b>9,457.00</b>	4,600.00 3,887.00 2,632.50 4,212.75 15,332.25	0.00	0.00	405.00 495.00 285.00 1,185.00
Inst Pav	0.00 0.00 0.00 0.00 0.00	0.00 0.00 0.00 0.00	0.00	0.00	0.00	0.00	0.00	0.00	0.00
Misc Amt	0.00	0.00	0.00	0.00	0.00	0.00	0.00	0.00	0.00
Amount Paid	6,304.80 6,512.16 6,327.84 7,398.84 6,936.00 40,696.14	0.00 1,053.00 0.00 1,053.00	1,690.00	0.00	2,323.00 2,535.00 1,462.50 3,136.50 <b>9,457.00</b>	4,600.00 3,887.00 2,632.50 4,212.75 15,332.25	0.00	0.00	405.00 495.00 285.00 1,185.00
Discount	395.52 0.00 0.00 0.00 0.00 829.02	0.00	0.00	0.00	200.00 169.00 175.50 184.50 <b>729.00</b>	200.00 169.00 175.50 184.50 <b>729.00</b>	0.00	0.00	0.00
Total Fees	6,700.32 6,512.16 6,327.84 7,398.84 6,936.00 41,525.16	0.00 1,053.00 0.00 <b>1,053.00</b>	1,690.00	0.00	2,523.00 2,704.00 1,638.00 3,321.00	4,800.00 4,056.00 2,808.00 4,397.25 16,061.25	0.00	0.00	405.00 495.00 285.00 1,185.00
W'List	00000	0000	0 0	0	0 - 0 0 %	m ~ m ~ m	0	0	υ σ 4 <mark>4</mark>
Enrolled	o α α α α α ο ο ο ο ο ο ο ο ο ο ο ο ο ο	0 m 0 m	<b>9</b>	0	<b>9</b>	27 8 27 4	0	0	6 7 7
Max Count	300 50 50 50 300	0 4 4 8	∞ ∞	4 4	8 8 2 2 8 8 8 8 8 8 8 8 8 8 8 8 8 8 8 8	2 2 2 <b>4</b>	4 4	4 4	6 8 <b>7</b>
Year	2021 2021 2021 2022 2022	2022 2021 2022	2022	2022	2022 2022 2021 2021	2022 2022 2021 2021	2022	2022	2022 2022 2022
Description	NITTL Div 2 Liberty NITTL Div 2 National NITTL Div 3 Central NITTL Div 2 National NITTL Div 3 Central	Adult Advanced Adult Advanced Adult Advanced	Adult Advanced	Adult Beginner	Adult Intermediate Adult Intermediate Adult Intermediate Adult Intermediate	Adult Intermediate II Adult Intermediate II Adult Intermediate II Adult Intermediate II	Adult Intermediate	Adult Intermediate II	Adult Beginner Adult Beginner Adult Beginner
Activity	RC Travel Team RC Travel Team RC Travel Team RC Travel Team RC Travel Team	RCAF16_01 RCAF16_03 RCAF16_03	RCAFS043_04	RCAFS050_04	RCAH13_01 RCAH13_02 RCAH13_03 RCAH13_03	RCAH15_01 RCAH15_02 RCAH15_03 RCAH15_03	RCAHS033_04	RCAHS042_04	RCAHSPB_01 RCAHSPB_02 RCAHSPB_03

400.00 0.00 117.00 0.00 **517.00** 

0.00 0.00 0.00 0.00 0.00

0.00

61.00 **61.00** 

0.00 0.00 240.00 **240.00** 

120.00 150.00 0.00

255.00 330.00 260.00

0.00

0.00

255.00 330.00 260.00

0.00

255.00 330.00 260.00

000

404

999

2022 2022 2022 2022


Adult Intermediate Adult Intermediate Adult Intermediate

RCAHSPI\_01 RCAHSPI\_02 RCAHSPI\_03

User: kreckamp Run Date/Time: 01/12/2024 @ 12:32 pm

### 22-23 Bottom Line Report - Detail

CRYSTAL LAKE PARK DISTRICT Activity Bottom Line Report



0.00

0.00

000

0000

0.00

0000

0.00

000

000

000

2021

Ladies Intermediate D Ladies Intermediate D

RCAMWDL\_03 RCAMWDL\_03

0.00

606.50 0.00

4,419.50 4,056.00

0.00

0.00

4,419.50 4,056.00

0.00

4,419.50 4,056.00

0 -

27

52

2022

Adult Intermediate II Adult Intermediate II

RCAS17\_01 RCAS17\_02

0.0

1,108.00

0.00

0.0

1,108.00

0.0

1,108.00 1,108.00

00

4 4

2022

Adult Advanced Begin

RCAMS005 04

277.00 **277.00** 

1,434.00

0.0

0.00

1,434.00

0.00

1,434.00

2 2

**∞** | **∞** 

2022

Adult Advanced Begin

RCAMS025 04

# 22-23 Bottom Line Report - Detail

Activity	Description	Year	Max Count	Enrolled	W'List	Total Fees	Discount	Amount Paid	Misc Amt	Inst Pav	Profit/Loss	Refunds
RCAS17_03 RCAS17_03	Adult Intermediate II Adult Intermediate II	2021	12 12 <b>48</b>	12 12 <b>48</b>	00	3,369.75 3,696.00 <b>15,541.25</b>	0.00	3,369.75 3,696.00 15,541.25	0.00 0.00 0.00	0.00	3,369.75 3,696.00 <b>15,541.25</b>	146.25 0.00 752.75
RCAS18_01 RCAS18_03 RCAS18_03	Adult Intermediate II Adult Intermediate II Adult Intermediate II	2022 2021 2022	4 4 4 2	0000	0000	0.00	0.00	0.00	0.00	0.00	0.00	0.00
RCASA045_04	Adult Intermediate II	2022	13	12	00	3,698.50 3,698.50	299.00	3,399.50 3,399.50	0.00	0.00	3,399.50 <b>3,399.50</b>	0.00
RCAT06_01 RCAT06_02 RCAT06_03 RCAT06_03	Adult Start ReStart Be Adult Start ReStart Be Adult Start ReStart Be Adult Start ReStart Be	2022 2022 2021 2021	4 4 4 4 4 6	21-40 K	0000	862.00 338.00 1,404.00 0.00 2,604.00	0.00	862.00 338.00 1,404.00 0.00 <b>2,604.00</b>	0.00	0.00	862.00 338.00 1,404.00 0.00 <b>2,604.00</b>	0.00 0.00 0.00 738.00 <b>738.00</b>
RCAT07_01 RCAT07_02 RCAT07_03 RCAT07_03	Adult Advanced Begin Adult Advanced Begin Adult Advanced Begin Adult Advanced Begin	2022 2022 2021 2021	4 4 4 4 9	2 2 2	0000	1,293.00 1,352.00 0.00 1,845.00 4,490.00	0.00	1,293.00 1,352.00 0.00 1,845.00 4,490.00	0.00 0.00 0.00 0.00 0.00	0.00	1,293.00 1,352.00 0.00 1,845.00 <b>4,490.00</b>	0.00
RCAT08_03 RCAT08_03	Adult Intermediate Adult Intermediate	2021	4 4 00	000	000	00.00	0.00	0.00	0.00	0.00	0.00	0.00
RCAT10_03 RCAT10_03	Adult Intermediate II Adult Intermediate II	2021	4 4 8	000	000	0.00	0.00	0.00	0.00	0.00	0.00	0.00
RCATRMDL_04	Men's Doubles Leagu	2022	16	0	0	00.00	0.00	0.00	00.00	0.00	0.00	165.00 <b>165.00</b>
RCATS024_04	Adult Intermediate	2022	12	12	2 2	4,056.00 <b>4,056.00</b>	0.00	4,056.00 <b>4,056.00</b>	00.00	0.00	4,056.00 <b>4,056.00</b>	0.00
RCATS046_04	Adult Intermediate	2022	4 4	00	0	0.00	0.00	0.00	0.00	0.00	0.00	61.00
RCATSPB_01 RCATSPB_02 RCATSPB_03	Adult Beginner Adult Beginner Adult Beginner	2022 2022 2022	999	200	450	385.00 435.00 325.00	0.00	385.00 435.00 325.00	0.00	0.00	385.00 435.00 325.00	50.00 30.00 150.00

# 22-23 Bottom Line Report - Detail



Activity	Description	Year	Max Count	Enrolled	W'List	Total Fees	Discount	Amount Paid	Misc Amt	Inst Pay	Profit/Loss	Refunds
			18	17	6	1,145.00	0.00	1,145.00	0.00	0.00	1,145.00	230.00
RCATSPI_01 RCATSPI_02 RCATSPI_03	Adult Intermediate Adult Intermediate Adult Intermediate	2022 2022 2022	0 0 0 <b>8</b> 2	ლ დ დ	0000	210.00 345.00 330.00 <b>885.00</b>	0.00	210.00 345.00 330.00 <b>885.00</b>	0.00	0.00	210.00 345.00 330.00 <b>885.00</b>	0.00 120.00 0.00 <b>120.00</b>
RCATWRDL_01 RCATWRDL_01 RCATWRDL_03 RCATWRDL_03 RCATWRDL_03	Ladies Intermediate D Ladies Intermediate D Ladies Intermediate D Ladies Intermediate D Ladies Intermediate D	2022 2023 2024 2021 2022	000000	00000	00000	00.0 00.0 00.0 00.0 00.0	00.00	00.00	00000000000000000000000000000000000000	0000	00.00 00.00 00.00 00.00	0.00 0.00 0.00 0.00
RCAUMRSL_03 RCAUMRSL_03	Men Intermediate Sin Men Intermediate Sin	2021	10 20 20	000	000	0.00	0.00	0.00	0.00	0.00	0.00	0.00
RCAW11_01 RCAW11_03 RCAW11_03	Adult Advanced Begin Adult Advanced Begin Adult Advanced Begin	2022 2021 2022	4 4 4 2	0000	000	0.00	00.00	0.00	0.00	0.00	0.00	0.00
RCAW14_01 RCAW14_03 RCAW14_03	Adult Intermediate II Adult Intermediate II Adult Intermediate II	2022 2021 2022	4 4 4 2	0000	000	0.00	00.00	0.00	0.00	0.00	0.00	0.00
RCAW15_01	Adult Intermediate	2022	4 4	0	0	0.00	0.00	0.00	0.00	0.00	0.00	0.00
RCAW99_01 RCAW99_02 RCAW99_03	Adult Advanced Adult Advanced Adult Advanced	2022 2022 2022	8 4 4 4	4 4 4 2	000	1,631.00 1,352.00 1,476.00 <b>4,459.00</b>	00.00	1,631.00 1,352.00 1,476.00 <b>4,459.00</b>	0.00	0.00	1,631.00 1,352.00 1,476.00 4,459.00	369.00 0.00 0.00 3 <b>69.00</b>
RCAWCA_03 RCAWCA_03	Cardio Tennis Mini-S Cardio Tennis Mini-S	2021	8 8 1	000	000	0.00	0.00	0.00	0.00	0.00	0.00	0.00
RCAWS044_04	Adult Intermediate II	2022	∞ ∞	∞ ο	- -	2,704.00 2,704.00	169.00 1 <b>69.00</b>	2,535.00 <b>2,535.00</b>	0.00	0.00	2,535.00 2,535.00	0.00
RCCLPFC35M_0	Crystal Lake Picklebal	2022	12	0	0	0.00	0.00	0.00	0.00	0.00	0.00	240.00

CRYSTAL LAKE PARK DISTRICT

# 22-23 Bottom Line Report - Detail

Activity	Description	Year	Max Count	Enrolled	W'l ist	Total Fees	Discount	Amount Daid	Mine Amt			
						2	III	AIIIOUIII LAIG	MISC AIM	Inst Pay	ProtityLoss	Ketnnds
			12	0	0	0.00	0.00	0.00	0.00	0.00	0.00	240.00
RCCLPFC35W_(	RCCLPFC35W_0 Crystal Lake Picklebal	2022	12	0	0	00.00	0.00	0.00	0.00	0.00	0.00	200.00
RCCLPO35_04	Crystal Lake Picklebal	2022	12	ග <b>ග</b>	0	360.00	00.00	360.00 360.00	0.00	0.00	360.00	0.00
RCCLP04_04	Crystal Lake Picklebal	2022	12	2 2	00	200.00	00.00	200.00	0.00	0.00	200.00	80.00
RCDJDP_01 RCDJDP_03 RCDJDP_03 RCDJDP_04	Developmental Junior Developmental Junior Developmental Junior Developmental Junior	2022 2021 2022 2022	30 30 30 30 30	0000	0000	00.00	0.000	0.00	0.00	0.00	0.00	00.00 00.00 00.00 00.00
RCFAM_02	Family Tennis Night	2022	7	7	0	140.00	0.00	140.00	0.00	0.00	140.00	0.00
RCFOTC_03 RCFOTC_03	Forts on the Courts at Forts on the Courts at	2021	20 20 40	82 <b>8</b>	000	360.00 0.00 <b>360.00</b>	0.00	360.00	0.00	0.00	360.00 0.00 360.00	40.00 0.00 <b>40.00</b>
RCHSBGSL_04	High School Boys and	2022	10	<b>10</b>	0	1,650.00	00.0	1,650.00	0.00	0.00	1,650.00	0.00
RCHSBSL_01 RCHSBSL_02 RCHSBSL_03 RCHSBSL_03	High School Boys Sin High School Boys Sin High School Boys Sin High School Boys Sin	2022 2022 2021 2021 2022	32 8 8 8 8	V 4 0 0 F	00000	1,728.00 828.00 0.00 0.00 2,556.00	216.00 198.00 0.00 0.00 414.00	1,512.00 630.00 0.00 0.00 2,142.00	0.00	0.00	1,512.00 630.00 0.00 0.00 2,142.00	0.00 276.00 153.00 0.00
RCHSC_02	High School Boys Cli	2022	15	13	0	1,900.00	0.00	1,900.00	0.00	0.00	1,900.00	0.00
RCHSGSL_01 RCHSGSL_02 RCHSGSL_03 RCHSGSL_03	High School Girls Sin High School Girls Sin High School Girls Sin High School Girls Sin	2022 2022 2021 2021	01 01 <b>8</b> <b>8</b>	4 8 9 9 4 4 4 4 4 4 4 4 4 4 4 4 4 4 4 4	0000	432.00 1,584.00 952.00 972.00 3,940.00	0.00	432.00 1,584.00 952.00 972.00 3,940.00	0.00	0.00	432.00 1,584.00 952.00 972.00 3,940.00	216.00 792.00 409.00 0.00
RCJC5000_04	9-13 All Levels Junior	2022	15 15	0	0	0.00	0.00	0.00	0.00	0.00	0.00	0.00

# 22-23 Bottom Line Report - Detail

CRYSTAL LAKE PARK DISTRICT Activity Bottom Line Report

Refunds	0.00 0.00 0.00 403.20	1,015.25 123.00 409.50 0.00 756.00 <b>2,303.75</b>	61.00 903.50 0.00 269.25 1,368.00 2,601.75	1,644.00 492.00 356.10 526.75 0.00 3,018.85	0.00	0.00
Profit/Loss	5,576.30 7,858.90 0.00 3,326.90 5,720.40 22,482.50	6,243.75 9,568.75 8,313.25 4,858.50 10,181.40	6,425.25 5,338.27 4,587.00 5,111.44 9,678.00	4,519.25 6,278.00 5,785.45 7,160.75 6,190.50	0.00	328.00 1,690.00 1,476.00 3,494.00
Inst Pay	0.00	0.00	0.00	0.00	0.00	0.00
Misc Amt	00000	00.00	0.00	0.00	0.00	0.00
Amount Paid	5,576.30 7,858.90 0.00 3,326.90 5,720.40 22,482.50	6,243.75 9,568.75 8,313.25 4,858.50 10,181.40 39,165.65	6,425.25 5,338.27 4,587.00 5,111.44 9,678.00 31,139.96	4,519.25 6,278.00 5,785.45 7,160.75 6,190.50	0.00	328.00 1,690.00 1,476.00 3,494.00
Discount	636.90 1,144.70 0.00 147.60 201.60 <b>2,130.80</b>	0.00	0.00 169.13 351.00 399.74 504.00	0.00 0.00 0.00 250.00 0.00 250.00	0.00	0.00
Total Fees	6,213.20 9,003.60 0.00 3,474.50 5,922.00 <b>24,613.30</b>	6,243.75 9,568.75 8,313.25 4,858.50 10,181.40 39,165.65	6,425.25 5,507.40 4,938.00 5,511.18 10,182.00 32,563.83	4,519.25 6,278.00 5,785.45 7,410.75 6,190.50	0.00	328.00 1,690.00 1,476.00 3,494.00
W'List	00000	00000	00000	00000	0000	0000
Enrolled	13 15 17 17 18 19 19 19 19 19 19 19 19 19 19 19 19 19	13 15 17 7 7 60	10 10 10 14 14 15 15 15 16 17 17 18 18 18 18 18 18 18 18 18 18 18 18 18	10 9 11 9	0000	2 2 4 1
Max Count	30 30 30 30 150	30 30 30 30 30 <b>150</b>	30 30 30 30 30 150	30 30 30 30 30 <b>150</b>	<b>96</b>	ა ი ი <b>ი</b>
Year	2022 2022 2021 2021 2022 2022	2022 2022 2021 2022 2022	2022 2022 2021 2022 2022	2022 2022 2021 2022 2022	2022 2021 2022	2022 2022 2022
Description	Junior Development P Junior Development P Junior Development P Junior Development P	Junior Development P Junior Development P Junior Development P Junior Development P Junior Development P	Junior Development P Junior Development P Junior Development P Junior Development P	Junior Development P Junior Development P Junior Development P Junior Development P	Junior Development P Junior Development P Junior Development P	High School Girls Juni High School Girls Juni High School Girls Juni
Activity	RCJDP1_01 RCJDP1_02 RCJDP1_03 RCJDP1_03 RCJDP1_04	RCJDP2_01 RCJDP2_02 RCJDP2_03 RCJDP2_03 RCJDP2_04	RCJDP3_01 RCJDP3_02 RCJDP3_03 RCJDP3_03 RCJDP3_04	RCJDP4_01 RCJDP4_02 RCJDP4_03 RCJDP4_03 RCJDP4_04	RCJDP5_01 RCJDP5_03 RCJDP5_03	RCJF70_01 RCJF70_02 RCJF70_03

0.00 0.00 198.00 198.00 396.00

1,188.00 1,188.00 1,168.20 1,188.00 4,732.20

00000

00000

1,188.00 1,188.00 1,168.20 1,188.00 4,732.20

0.00 0.00 19.80 0.00

1,188.00 1,188.00 1,188.00 4,752.00

0-0-10

5 5 5 5 **8** 

5 5 5 5 **8** 

2022 2022 2021 2021

5-7 Pee Wee 5-7 Pee Wee 5-7 Pee Wee 5-7 Pee Wee

RCJH43\_01 RCJH43\_02 RCJH43\_03 RCJH43\_03

# 22-23 Bottom Line Report - Detail

CRYSTAL LAKE PARK DISTRICT

Inst Pay	
Misc Amt	
Discount Amount Paid Misc Amt	
Discount	
Total Fees	
W'List	
Enrolled	
Max Count Enrolled W'List Total Fees	
Year	0.000
Description	
Activity	The control of the co

Activity	Description	Year	Max Count	Enrolled	W'List	Total Fees	Discount	Amount Paid	Misc Amt	Inst Pay	Profit/Loss	Refunds
RCJH44_01 RCJH44_02 RCJH44_03 RCJH44_03	5-7 Advanced Pee W 5-7 Advanced Pee W 5-7 Advanced Pee W 5-7 Advanced Pee W	2022 2022 2021 2021	2 2 2 2 8	44 13 13 14 14 15	0000	1,084.00 1,188.00 1,089.00 1,262.25 4,623.25	19.80 0.00 49.50 0.00	1,064.20 1,188.00 1,039.50 1,262.25 4,553.95	00.0	00.0	1,064.20 1,188.00 1,039.50 1,262.25	0.00 198.00 0.00 0.00
RCJH46_01 RCJH46_02 RCJH46_03 RCJH46_03	11-13 Advanced 11-13 Advanced 11-13 Advanced	2022 2022 2021 2021 2022	10 10 <b>8</b>	10 10 5 9 9 9 9 9 9 9 9 9 9 9 9 9 9 9 9 9 9	00-0	1,869.00 2,260.00 1,170.00 2,214.00 <b>7,513.00</b>	0.00 0.00 135.00 135.00	1,869.00 2,260.00 1,035.00 2,214.00 <b>7,378.00</b>	00000	0.00	1,869.00 2,260.00 1,035.00 2,214.00 7,378.00	267.00 0.00 0.00 0.00 267.00
RCJH48_01 RCJH48_02 RCJH48_03 RCJH48_03	High School Girls Var High School Girls Var High School Girls Var High School Girls Var	2022 2022 2021 2021	0000 <b>6</b>	10 10 30 30	0 7 7 0 0	1,721.00 3,429.20 3,159.00 3,690.00 11,999.20	24.60 0.00 0.00 0.00 24.60	1,696.40 3,429.20 3,159.00 3,690.00 11,974.60	0.00	0.00	1,696.40 3,429.20 3,159.00 3,690.00	683.00 1,102.40 351.00 0.00 <b>2,136.40</b>
RCJH49_01 RCJH49_02	High School Boys Var High School Boys Var	2022	5 10	4 \( \mathcal{Q} \)	000	1,292.25 1,598.00 <b>2,890.25</b>	0.00	1,292.25 1,598.00 <b>2,890.25</b>	0.00	0.00	1,292.25 1,598.00 <b>2,890.25</b>	0.00
RCJH50_01 RCJH50_02	High School Boys Jun High School Boys Jun	2022	5 5 10	5 2	000	1,414.75 1,444.50 <b>2,859.25</b>	0.00	1,414.75 1,444.50 <b>2,859.25</b>	0.00	0.00	1,414.75 1,444.50 2,859.25	123.75 0.00 <b>123.75</b>
RCJH61_01 RCJH61_02 RCJH61_03 RCJH61_03	High School Girls Fro High School Girls Fro High School Girls Fro High School Girls Fro	2022 2022 2021 2021	5 5 5 5	4 5 5 6 7	<b>7</b> 0000	553.50 1,130.00 1,170.00 0.00 2,853.50	00.00	553.50 1,130.00 1,170.00 2,853.50	0.00	0.00	553.50 1,130.00 1,170.00 0.00 2,853.50	61.50 0.00 0.00 0.00 <b>61.50</b>
RCJHGBSL_01 RCJHGBSL_01 RCJHGBSL_01 RCJHGBSL_03 RCJHGBSL_03	Junior High Mixed Sin Junior High Mixed Sin Junior High Mixed Sin Junior High Mixed Sin	2022 2023 2024 2021 2021	5 5 5 8 8 8 8 8 8 8 8 8 8 8 8 8 8 8 8 8	00000	00000	0.00	0.00	0.00	0.00	000000000000000000000000000000000000000	00000	0.00
RCJHS017_04	9-11 Advanced	2022	<b>വ</b>	0	0	39.00	0.00	39.00	0.00	0.00	39.00	0.00
RCJHS034_04	9-11 Beginner	2022	<b>က</b>	7 0	0	452.00 <b>452.00</b>	0.00	452.00 <b>452.00</b>	0.00	0.00	452.00 452.00	41.00

# 22-23 Bottom Line Report - Detail



Activity	Description	Year	Max Count	Enrolled	W'List	Total Fees	Discount	Amount Paid	Misc Amt	Inst Pay	<b>Profit/Loss</b>	Refunds
RCJHS036_04	9-11 Intermediate	2022	<b>5</b>	<b>એ</b>		1,130.00	0.00	1,130.00	0.00	0.00	1,130.00	0.00
RCJHS037_04	9-11 Intermediate	2022	5 5	ღ <b>ო</b>	0	678.00 <b>678.00</b>	226.00 <b>226.00</b>	452.00 <b>452.00</b>	0.00	0.00	452.00 <b>452.00</b>	0.00
RCJHS039_04	5-7 Pee Wee	2022	<b>ာ</b>	ღ <b>ო</b>	0	297.00 <b>297.00</b>	0.00	297.00	0.00	0.00	297.00	396.00 <b>396.00</b>
RCJHS040_04	5-7 Advanced Pee W	2022	<b>ာ</b>	ღ <b>ო</b>	0	297.00 <b>297.00</b>	0.00	297.00 <b>297.00</b>	0.00	0.00	297.00 <b>297.00</b>	0.00
RCJHS051_04	9-11 Advanced	2022	<b>ာ</b>	2	0	491.00 <b>491.00</b>	0.00	491.00 <b>491.00</b>	0.00	0.00	491.00 <b>491.00</b>	21.50 <b>21.50</b>
RCJHS053_04	11-13 Intermediate	2022	<b>ာ</b>	0	0	0.00	0.00	0.00	0.00	0.00	0.00	0.00
RCJM01_03 RCJM01_03	3-5 Parent Tot 3-5 Parent Tot	2021 2022	20 20 <b>40</b>	000	000	0.00	0.00	0.00	0.00	0.00	0.00	0.00
RCJM15_01 RCJM15_03 RCJM15_03	11-13 Intermediate 11-13 Intermediate 11-13 Intermediate	2022 2021 2022	ი ი ი <mark>ი</mark>	0000	0000	0.00	0.00	0.00	0.00	0.00 0.00 0.00 0.00	0.00	0.00 0.00 0.00
RCJM19_01 RCJM19_03 RCJM19_03	11-13 Advanced 11-13 Advanced 11-13 Advanced	2022 2021 2022	ი ი ი <mark>ი</mark>	0000	0000	0.00	0.00	0.00	0.00	0.00 0.00 0.00 0.00	0.00	0.00
RCJM20_01 RCJM20_02 RCJM20_03 RCJM20_03	High School Boys & High School Boys & High School Boys & High School Boys &	2022 2022 2021 2021	5 20 -	20 0 20 20 20 20 20 20 20 20 20 20 20 20	0000	902.00 1,130.00 0.00 1,189.00 3,221.00	0.00	902.00 1,130.00 0.00 1,189.00 3,221.00	0.00	0.00	902.00 1,130.00 0.00 1,189.00 3,221.00	353.00 0.00 0.00 0.00 353.00
RCJM21_01 RCJM21_02 RCJM21_03 RCJM21_03	7-9 Beginner 7-9 Beginner 7-9 Beginner 7-9 Beginner	2022 2022 2021 2021	202	5 5 5	<b>4</b> 000 <b>0</b>	1,230.00 1,130.00 1,170.00 1,230.00 4,760.00	0.00	1,230.00 1,130.00 1,170.00 1,230.00 4,760.00	00.0	0.00	1,230.00 1,130.00 1,170.00 1,230.00 <b>4,760.00</b>	0.00 0.00 0.00 0.00 0.00

CRYSTAL LAKE PARK DISTRICT

# **22-23 Bottom Line Report - Detail**Activity Bottom Line Report

Activity	Description	Year	Max Count	Enrolled	W'List	Total Fees	Discount	Amount Paid	Misc Amt	Inst Pay	Profit/Loss	Refunds
RCJM22_01 RCJM22_02 RCJM22_03 RCJM22_03	7-9 Intermediate 7-9 Intermediate 7-9 Intermediate 7-9 Intermediate	2022 2022 2021 2021	5 5 5	ი ი ი 4 <mark>დ</mark>	<b>n</b> 0 5 0 3	1,230.00 1,130.00 1,170.00 984.00 <b>4,514.00</b>	0.00	1,230.00 1,130.00 1,170.00 984.00 <b>4,514.00</b>	0.00 0.00 0.00 0.00	0.00	1,230.00 1,130.00 1,170.00 984.00 <b>4,514.00</b>	0.00 0.00 234.00 0.00 234.00
RCJM23_01 RCJM23_02 RCJM23_03 RCJM23_03	7-9 Advanced 7-9 Advanced 7-9 Advanced 7-9 Advanced	2022 2022 2021 2021	ა გ	<b>20</b>	00-0	1,230.00 1,130.00 1,170.00 1,230.00 4,760.00	0.00	1,230.00 1,130.00 1,170.00 1,230.00 <b>4,760.00</b>	0.00	0.00 0.00 0.00 0.00	1,230.00 1,130.00 1,170.00 1,230.00 <b>4,760.00</b>	0.00 0.00 0.00 460.00
RCJMS006_04	5-7 Pee Wee	2022	<b>9</b>	т п	0	319.00 319.00	0.00	319.00 319.00	0.00	0.00	319.00 <b>319.00</b>	154.00 154.00
RCJMS007_04	5-7 Advanced Pee W	2022	<b>0</b>	0	0	0.00	0.00	0.00	0.00	0.00	0.00	0.00
RCJMS008_04	9-11 Beginner	2022	<b>9</b>	5 <b>9</b>	0	888.00 888.00	0.00	888.00	0.00	0.00	888.00 <b>888.00</b>	185.00 <b>185.00</b>
RCJMS009_04	11-13 Intermediate	2022	<b>ט</b>	5	0	827.50 <b>827.50</b>	0.00	827.50 <b>827.50</b>	0.00	0.00	827.50 <b>827.50</b>	0.00
RCJMS010_04	High School Junior V	2022	<b>5</b>	5	0	1,385.00	0.00	1,385.00	0.00	0.00	1,385.00	0.00
RCJMS011_04	7-9 Beginner	2022	<b>9</b>	4 4	0	740.00	0.00	740.00	0.00	00.00	740.00	0.00
RCJMS018_04	7-9 Intermediate	2022	<b>9</b>	4 4	0	728.00	0.00	728.00 <b>728.00</b>	0.00	00.00	728.00 <b>728.00</b>	0.00
RCJMWS02_04	High School Girls Var	2022	10	= = =	0	6,499.50 <b>6,499.50</b>	0.00	6,499.50 <b>6,499.50</b>	0.00	00.00	6,499.50 <b>6,499.50</b>	30.75 <b>30.75</b>
RCJMWS13_04	High School Frosh/So	2022	<b>ာ</b>	<b>ည</b>	2 2	3,045.75	0.00	3,045.75	0.00	00.00	3,045.75	29.25
RCJS01_03 RCJS01_03	3-5 Parent Tot 3-5 Parent Tot	2021	20 20 <b>40</b>	000	000	0.00	0.00	0.00	0.00	0.00	0.00	0.00
RCJS51_01	5-7 Pee Wee	2022	S	S	0	495.00	0.00	495.00	0.00	0.00	495.00	0.00

### rt - Detail

Activity Bottom Line Report

ピ
8
9
ď
O
.⊑
$\mathbf{L}$
Ε
5
¥
8
ш
23
1
22

CRYSTAL LAKE PARK DISTRICT

Activity	Description	Year	Max Count	Enrolled	W'List	Total Fees	Discount	<b>Amount Paid</b>	Misc Amt	Inst Pay	Profit/Loss	Refunds
RCJS51_02 RCJS51_03 RCJS51_03	5-7 Pee Wee 5-7 Pee Wee 5-7 Pee Wee	2022 2021 2022	6 6 23	22 0 0 2	0000	486.75 594.00 594.00 <b>2,169.75</b>	24.75 0.00 0.00 24.75	462.00 594.00 594.00 <b>2,145.00</b>	0.00	0.00 0.00 0.00 0.00	462.00 594.00 594.00 <b>2,145.00</b>	0.00 0.00 0.00
RCJS52_01 RCJS52_02 RCJS52_03 RCJS52_03	5-7 Advanced Pee W 5-7 Advanced Pee W 5-7 Advanced Pee W 5-7 Advanced Pee W	2022 2022 2021 2021	5 6 6 <b>23</b>	20 0 10	7000	495.00 429.00 0.00 594.00	0.00	495.00 429.00 0.00 594.00	0.000	0.00	495.00 429.00 0.00 594.00 1,518.00	198.00 0.00 0.00 0.00
RCJS53_01 RCJS53_02 RCJS53_03 RCJS53_03	7-9 Beginner 7-9 Beginner 7-9 Beginner 7-9 Beginner	2022 2022 2021 2021	5 5 5	0020	0000	0.00 0.00 975.00 0.00	0.00	0.00 0.00 975.00 0.00 975.00	00.00	0.00	0.00 0.00 975.00 0.00 975.00	0.00
RCJS54_01 RCJS54_02 RCJS54_03 RCJS54_03	7-9 Intermediate 7-9 Intermediate 7-9 Intermediate 7-9 Intermediate	2022 2022 2021 2021	20 20	5 0 5 <b>7</b>	7-000	1,230.00 1,130.00 0.00 1,025.00 3,385.00	0.00	1,230.00 1,130.00 0.00 1,025.00 3,385.00	0.00	0.00	1,230.00 1,130.00 0.00 1,025.00 3,385.00	0.00
RCJS55_01 RCJS55_02 RCJS55_03 RCJS55_03	9-11 Beginner 9-11 Beginner 9-11 Beginner	2022 2022 2021 2021	20 20	4 c c c c 6	00	1,004.50 1,130.00 975.00 1,025.00 4,134.50	0.00	1,004.50 1,130.00 975.00 1,025.00 4,134.50	0.00	0.00	1,004.50 1,130.00 975.00 1,025.00 4,134.50	159.00 0.00 0.00 0.00 159.00
RCJS56_01 RCJS56_02 RCJS56_03 RCJS56_03	9-11 Intermediate 9-11 Intermediate 9-11 Intermediate 9-11 Intermediate	2022 2022 2021 2021	50 -	20	00-0	1,230.00 1,130.00 975.00 1,025.00 <b>4,360.00</b>	0.00	1,230.00 1,130.00 975.00 1,025.00 <b>4,360.00</b>	0.00	0.00	1,230.00 1,130.00 975.00 1,025.00 4,360.00	0.00
RCJS57_01 RCJS57_02 RCJS57_03 RCJS57_03	9-11 Advanced 9-11 Advanced 9-11 Advanced 9-11 Advanced	2022 2022 2021 2021	20 20	4 4 0 0 0 0 0 0 0 0 0 0 0 0 0 0 0 0 0 0	0000	1,168.50 801.00 0.00 1,025.00 2,994.50	0.00	1,168.50 801.00 0.00 1,025.00 2,994.50	0.00	0.00	1,168.50 801.00 0.00 1,025.00 2,994.50	0.00
RCJS60_01 RCJS60_02 RCJS60_03	11-13 Advanced 11-13 Advanced 11-13 Advanced	2022 2022 2021	ນ	660	000	799.50 1,130.00 0.00	246.00 20.00 0.00	553.50 1,110.00 0.00	0.00	0.00	553.50 1,110.00 0.00	0.00

# 22-23 Bottom Line Report - Detail

Activity	Description	Year	Max Count	Enrolled	W'List	Total Fees	Discount	Amount Paid	Misc Amt	Inst Pay	Profit/Loss	Refunds
RCJS60_03	11-13 Advanced	2022	20	13	0	1,025.00	0.00	1,025.00 <b>2,688.50</b>	0.00	0.00	1,025.00 <b>2,688.50</b>	0.00
RCJS63_01 RCJS63_02 RCJS63_03 RCJS63_03	High School Girls Fro High School Girls Fro High School Girls Fro High School Girls Fro	2022 2022 2021 2021 2022	202	<b>50</b>	<b>N</b> 0007	615.00 1,130.00 975.00 1,025.00 3,745.00	0.00	615.00 1,130.00 975.00 1,025.00 3,745.00	0.00	0.00	615.00 1,130.00 975.00 1,025.00 3,745.00	0.00 0.00 0.00 0.00
RCJS69_01 RCJS69_02 RCJS69_03 RCJS69_03	11-13 Intermediate 11-13 Intermediate 11-13 Intermediate	2022 2022 2021 2021 2022	202	<b>50</b>	008-4	1,230.00 1,027.00 975.00 1,025.00 <b>4,257.00</b>	0.00 0.00 195.00 0.00 195.00	1,230.00 1,027.00 780.00 1,025.00 <b>4,062.00</b>	0.00	0.00	1,230.00 1,027.00 780.00 1,025.00 4,062.00	0.00 0.00 0.00 0.00
RCJSS014_04	High School Beginner	2022	<b>က</b>	4 4	-	904.00	0.00	904.00	0.00	0.00	904.00	610.00
RCJSS027_04	9-11 Intermediate	2022	<b>က</b>	<b>9</b>	0	1,130.00	0.00	1,130.00	0.00	0.00	1,130.00	0.00
RCJSS052_04	7-9 Intermediate	2022	<b>က</b>	4 <b>4</b>	0	904.00	0.00	904.00	0.00	0.00	904.00	0.00
RCJT01_03 RCJT01_03	3-5 Parent Tot 3-5 Parent Tot	2021	20 20 40	000	000	0.00	0.00	0.00	0.00	0.00	0.00	0.00
RCJT18_01 RCJT18_02 RCJT18_03 RCJT18_03	11-13 Beginner 11-13 Beginner 11-13 Beginner 11-13 Beginner	2022 2022 2021 2021 2022	20	<b>50</b> 20 20 20 20 20 20 20 20 20 20 20 20 20	0000	1,435.00 1,130.00 1,170.00 1,230.00 <b>4,965.00</b>	0.00	1,435.00 1,130.00 1,170.00 1,230.00 4,965.00	0.00	0.00	1,435.00 1,130.00 1,170.00 1,230.00 <b>4,965.00</b>	0.00 227.00 84.00 122.00 <b>433.00</b>
RCJT24_01 RCJT24_02 RCJT24_03 RCJT24_03	5-7 Pee Wee 5-7 Pee Wee 5-7 Pee Wee 5-7 Pee Wee	2022 2022 2021 2021 2022	6 6 20 20 <b>52</b>	0000	0000	0.00	0.00	0.00	0.00	0.00	0.00	0.00 0.00 0.00 0.00
RCJT25_01 RCJT25_02 RCJT25_03 RCJT25_03	5-7 Advanced Pee W 5-7 Advanced Pee W 5-7 Advanced Pee W 5-7 Advanced Pee W	2022 2022 2021 2021	0 O O O	מטטמ	0000	495.00 594.00 594.00 495.00	00.00	495.00 594.00 594.00 495.00	0.00	00.00	495.00 594.00 594.00 495.00	99.00 0.00 198.00 0.00

Admin Users	22-23 Bottom Line Report - Detail	Activity Bottom Line Report
A LATANACA	PARK DISTRICT	

Activity	Description	Year	Max Count	Enrolled	W'List	Total Fees	Discount	Amount Paid	Misc Amt	Inst Pay	<b>Profit/Loss</b>	Refunds
			23	22	0	2,178.00	0.00	2,178.00	0.00	0.00	2,178.00	297.00
RCJT26_01 RCJT26_03 RCJT26_03	High School Boys & High School Boys & High School Boys &	2022 2021 2022	ა ა ა <mark>ა</mark>	0000	0000	0.00	0.00	0.00	0.00	0.00	0.00	0.00 0.00 0.00 0.00
RCJT27_01 RCJT27_02 RCJT27_03 RCJT27_03	9-11 Beginner 9-11 Beginner 9-11 Beginner	2022 2022 2021 2021	5 20	4 & & & <b>©</b>	00 m 0 <b>m</b>	1,168.50 1,130.00 1,170.00 1,230.00 4,698.50	0.00	1,168.50 1,130.00 1,170.00 1,230.00 4,698.50	00.0	0.00	1,168.50 1,130.00 1,170.00 1,230.00 4,698.50	41.00 0.00 468.00 0.00
RCJT28_01 RCJT28_02 RCJT28_03 RCJT28_03	9-11 Intermediate 9-11 Intermediate 9-11 Intermediate 9-11 Intermediate	2022 2022 2021 2021	202	<b>50</b>	0 - <b>r</b>	1,332.50 1,130.00 1,170.00 1,230.00 4,862.50	0.00	1,332.50 1,130.00 1,170.00 1,230.00 4,862.50	00.0	0.00 0.00 0.00 0.00	1,332.50 1,130.00 1,170.00 1,230.00 4,862.50	102.50 0.00 0.00 246.00 348.50
RCJT29_01 RCJT29_02 RCJT29_03 RCJT29_03	9-11 Advanced 9-11 Advanced 9-11 Advanced 9-11 Advanced	2022 2022 2021 2021	202	e e e e e e	0000	799.50 1,130.00 1,150.50 984.00 <b>4,064.00</b>	0.00	799.50 1,130.00 1,150.50 984.00 <b>4,064.00</b>	0.00	0.00	799.50 1,130.00 1,150.50 984.00 <b>4,064.00</b>	0.00 0.00 214.50 0.00 <b>214.50</b>
RCJT30_01 RCJT30_02 RCJT30_03 RCJT30_03	11-13 Intermediate 11-13 Intermediate 11-13 Intermediate	2022 2022 2021 2021	202	2 <mark>7</mark> 22 0 0	0- <del>-</del> w	1,435.00 1,356.00 1,170.00 1,230.00 5,191.00	0.00 41.00 0.00 0.00 41.00	1,435.00 1,315.00 1,170.00 1,230.00 5,150.00	0.00	0.00	1,435.00 1,315.00 1,170.00 1,230.00 5,150.00	0.00 0.00 0.00 0.00
RCJT31_01 RCJT31_02 RCJT31_03 RCJT31_03	11-13 Advanced 11-13 Advanced 11-13 Advanced 11-13 Advanced	2022 2022 2021 2021	20 20 20	v 4 4 4 <b>[</b>	0000	1,435.00 965.50 1,053.00 1,045.50 <b>4,499.00</b>	143.50 30.75 58.50 0.00 232.75	1,291.50 934.75 994.50 1,045.50 <b>4,266.25</b>	0.00	0.00	1,291.50 934.75 994.50 1,045.50 <b>4,266.25</b>	0.00 0.00 58.50 369.00 <b>427.50</b>
RCJT32_01 RCJT32_02 RCJT32_03 RCJT32_03	High School Girls Juni High School Girls Juni High School Girls Juni High School Girls Juni	2022 2022 2021 2021	20	<b>28</b> 3 2 2 2	0000	720.00 1,130.00 1,170.00 738.00 3,758.00	0.00	720.00 1,130.00 1,170.00 738.00 3,758.00	0.00	0.00	720.00 1,130.00 1,170.00 738.00 3,758.00	21.00 0.00 17.00 492.00 <b>530.00</b>
RCJT33_01	High School Girls Var	2022	10	10	0	2,150.00	0.00	2,150.00	0.00	0.00	2,150.00	0.00

Refunds

676.00 276.50 0.00 **952.50** 

### Admin Users

# 22-23 Bottom Line Report - Detail

Activity Bottom Line Report

Activity	Description	Year	Max Count	Enrolled	W'List	Total Fees	Discount	Amount Paid	Misc Amt	Inst Pay	Profit/Loss
RCJT33_02 RCJT33_03 RCJT33_03	High School Girls Var High School Girls Var High School Girls Var	2022 2021 2022	0 0 0 <b>4</b>	10 9 39	-00 <b>m</b>	3,257.25 3,012.75 3,690.00 <b>12,110.00</b>	0.00	3,257,25 3,012.75 3,690.00 <b>12,110.00</b>	0.00	0.00	3,257.25 3,012.75 3,690.00 <b>12,110.00</b>
RCJTHS01_04	High School Boys Var	2022	<b>က</b>	4 4	00	2,591.00	0.00	2,591.00	0.00	0.00	2,591.00
RCJTHS21_04	High School Girls Juni	2022	<b>ص</b>	က <b>က</b>	0	1,972.50 1,972.50	0.00	1,972.50 1,972.50	0.00	0.00	1,972.50 1,972.50
RCJTHS22_04	High School Boys Jun	2022	<b>က</b>	<b>က</b>	0	3,385.00	0.00	3,385.00 3,385.00	0.00	0.00	3,385.00 3,385.00
RCJTS015_04	11-13 Advanced	2022	<b>က</b>	2 2	0	705.25 <b>705.25</b>	0.00	705.25 <b>705.25</b>	0.00	0.00	705.25 <b>705.25</b>
RCJTS016_04	11-13 Beginner	2022	<b>က</b> ြည	m	0	658.50 <b>658.50</b>	0.00	658.50 <b>658.50</b>	0.00	0.00	658.50 <b>658.50</b>
RCJTS020_04	7-9 Advanced	2022	<b>က</b>	0	0	0.00	0.00	0.00	0.00	0.00	0.00
RCJTS023_04	High School Beginner	2022	<b>n</b>	<b>9</b>	2 2	1,130.00	0.00	1,130.00	0.00	0.00	1,130.00
RCJTS041_04	11-13 Intermediate	2022	10	10	0	2,260.00	0.00	2,260.00	0.00	0.00	2,260.00
RCJTS055_04	High School Girls Fro	2022	<b>ာ</b>	4 4	0	1,352.00	0.00	1,352.00	0.00	0.00	1,352.00 1,352.00
RCJU64_01 RCJU64_02 RCJU64_03 RCJU64_03	High School Boys Fro High School Boys Fro High School Boys Fro High School Boys Fro	2022 2022 2021 2021 2022	10 10 5	00 00 00 00 00 00 00 00 00 00 00 00 00	00 <b>0</b>	2,460.00 2,260.00 880.00 925.00 <b>6,525.00</b>	0.00	2,460.00 2,260.00 880.00 925.00 <b>6,525.00</b>	0.00	0.00	2,460.00 2,260.00 880.00 925.00 <b>6,525.00</b>
RCJU65_01 RCJU65_02 RCJU65_03 RCJU65_03	11-13 Intermediate 11-13 Intermediate 11-13 Intermediate 11-13 Intermediate	2022 2022 2021 2021	5 5 50	4 0 0 0 <b>4</b>	0000	984.00 1,130.00 0.00 925.00 3,039.00	20.00 0.00 0.00 0.00	964.00 1,130.00 0.00 925.00 3,019.00	0.00	0.00 0.00 0.00 0.00 0.00	964.00 1,130.00 0.00 925.00 3,019.00

308.75

0.00

44.00 44.00 0.00

0.00

338.00 338.00

0.00

0.00

58.50 **58.50** 

0.00

24.00 0.00 0.00 0.00 **24.00** 

# 22-23 Bottom Line Report - Detail

CRYSTAL LAKE PARK DISTRICT Activity Bottom Line Report

Refunds	0.00 0.00 0.00 0.00	0.00 0.00 0.00 0.00	0.00 338.00 0.00 0.00 338.00	185.50 0.00 0.00 <b>185.50</b>	0.00 0.00 0.00 0.00	0.00	0.00 0.00 195.00 0.00
Profit/Loss	615.00 1,047.50 880.00 925.00 3,467.50	1,496.50 2,260.00 0.00 185.00 3,941.50	1,505.00 1,690.00 0.00 800.25 3,995.25	317.75 1,690.00 2,770.00 <b>4,777.75</b>	1,335.00 1,130.00 1,170.00 1,230.00 <b>4,865.00</b>	0.00	1,006.50 1,130.00 975.00 1,205.00 <b>4,316.50</b>
Inst Pay	0.00 0.00 0.00 0.00	0.00 0.00 0.00 0.00	0.00	0.00	0.00	0.00	0.00
Misc Amt	0.00	0.00	0.00	0.00	0.000	0.00	0.00
Amount Paid	615.00 1,047.50 880.00 925.00 3,467.50	1,496.50 2,260.00 0.00 185.00 3,941.50	1,505.00 1,690.00 0.00 800.25 3,995.25	317.75 1,690.00 2,770.00 <b>4,777.75</b>	1,335.00 1,130.00 1,170.00 1,230.00 4,865.00	0.00	1,006.50 1,130.00 975.00 1,205.00 4,316.50
Discount	0.00	102.50 0.00 0.00 185.00 287.50	0.00	0.00	0.00	0.00	0.00 0.00 0.00 0.00
Total Fees	615.00 1,047.50 880.00 925.00 3,467.50	1,599.00 2,260.00 0.00 370.00 4,229.00	1,505.00 1,690.00 0.00 800.25 3,995.25	317.75 1,690.00 2,770.00 <b>4,777.75</b>	1,335.00 1,130.00 1,170.00 1,230.00 <b>4,865.00</b>	0.00	1,006.50 1,130.00 975.00 1,205.00 <b>4,316.50</b>
W'List	-0-0 <mark>0</mark>	0000	0000	0-0	0000	0000	0000
Enrolled	20 20	20 20 20 20 20	₩ ₩ ₩ ₩ ₩ ₩ ₩ ₩ ₩ ₩ ₩ ₩ ₩ ₩ ₩ ₩ ₩ ₩ ₩	4 5 10 <b>6</b>	<b>50</b>	0000	e e e e e e e e e e e e e e e e e e e
Max Count	ა ა	01 0 10 10 <b>38</b>	20 20	5 10 <b>20</b>	20 20	ა ა	20 20
Year	2022 2022 2021 2022	2022 2022 2021 2021	2022 2022 2021 2021	2022 2022 2022	2022 2022 2021 2022	2022 2021 2022	2022 2022 2021 2021
Description	High School Girls Juni High School Girls Juni High School Girls Juni High School Girls Juni	High School Boys Jun High School Boys Jun High School Boys Jun High School Boys Jun	High School Boys Var High School Boys Var High School Boys Var High School Boys Var	High School Girls Juni High School Girls Juni High School Girls Juni	9-11 Beginner 9-11 Beginner 9-11 Beginner	9-11 Intermediate 9-11 Intermediate 9-11 Intermediate	9-11 Advanced 9-11 Advanced 9-11 Advanced 9-11 Advanced
Activity	RCJU66_01 RCJU66_02 RCJU66_03 RCJU66_03	RCJU67_01 RCJU67_02 RCJU67_03 RCJU67_03	RCJU68_01 RCJU68_02 RCJU68_03 RCJU68_03	RCJU71_01 RCJU71_02 RCJU71_03	RCJW34_01 RCJW34_02 RCJW34_03 RCJW34_03	RCJW35_01 RCJW35_03 RCJW35_03	RCJW36_01 RCJW36_02 RCJW36_03 RCJW36_03

0.00 0.00 39.00 0.00

1,335.00 1,130.00 1,170.00 1,230.00

0.00

0.00

1,335.00 1,130.00 1,170.00 1,230.00

0.00

1,335.00 1,130.00 1,170.00 1,230.00

0-00

2222

222

2022 2022 2021 2021 2022

11-13 Beginner 11-13 Beginner 11-13 Beginner 11-13 Beginner

RCJW37\_01 RCJW37\_02 RCJW37\_03 RCJW37\_03

CRYSTAL LAKE PARK DISTRICT

# 22-23 Bottom Line Report - Detail

Activity	Description	Vear	May Count	Farollod	1A/"! i.c.t	Total Face						
6		3	may comit	Pall Olled	W LIST	lotal rees	Discoult	Amount Faid	MISC AIM	Inst Pay	Protit/Loss	Ketnuds
			20	20	-	4,865.00	0.00	4,865.00	0.00	0.00	4,865.00	39.00
RCJW38_01 RCJW38_02 RCJW38_03 RCJW38_03	11-13 Intermediate 11-13 Intermediate 11-13 Intermediate 11-13 Intermediate	2022 2022 2021 2021	5 20	ი ი ი 4 <mark>ლ</mark>	00-0	1,294.00 1,130.00 1,170.00 984.00 4578.00	00000	1,294.00 1,130.00 1,170.00 984.00	00.00	00.00	1,294.00 1,130.00 1,170.00 984.00	0.00 0.00 0.00 412.00
RCJW39_01 RCJW39_02 RCJW39_03 RCJW39_03	High School Girls Fro High School Girls Fro High School Girls Fro High School Girls Fro	2022 2022 2021 2021		, v v o v n	0000	615.00 1,130.00 0.00 1,230.00	16.40 0.00 0.00 0.00	598.60 1,130.00 0.00 1,230.00	00:00	00:0	598.60 1,130.00 0.00 1,230.00	82.00 0.00 0.00 0.00
RCJW40_01 RCJW40_02 RCJW40_03	High School Girls Juni High School Girls Juni High School Girls Juni	2022 2022 2021	សសស ទ	വവവ ഇ	000	925.00 1,567.25 1,696.50	0.00	925.00 1,567.25 1,696.50	00.0	00:00	2,938.60 925.00 1,567.25 1,696.50	92.00 338.00 292.50
RCJW40_03	High School Girls Juni	2022	20	18	0	953.25	00.00	953.25	0.00	0.00	953.25 5,142.00	369.00 <b>999.50</b>
RCJW41_01	High School Boys Fro	2022	<b>0</b>	0	0	0.00	0.00	0.00	0.00	0.00	0.00	0.00
RCJW42_01 RCJW42_03 RCJW42_03	High School Girls Var High School Girls Var High School Girls Var	2022 2021 2022	5 5 <b>7</b>	0000	0000	0.00	0.00	0.00	0.00	0.00	0.00	0.00
RCJWS026_04	High School Boys Fro	2022	<b>0</b>	<b>ာ</b>	0	1,594.50	0.00	1,594.50 1,594.50	0.00	0.00	1,594.50	112.00 112.00
RCJWS028_04	11-13 Beginner	2022	<b>က</b>	2 2	0	530.00	0.00	530.00	0.00	0.00	530.00	247.50 <b>247.50</b>
RCJWS029_04	11-13 Beginner	2022	<b>ာ</b>	0	0	0.00	0.00	0.00	0.00	0.00	0.00	0.00
RCJWS030_04	7-9 Beginner	2022	<b>2</b>	0	0	19.50	0.00	19.50 <b>19.50</b>	0.00	0.00	19.50	21.50 <b>21.50</b>
RCJWS057_04	High School Girls Var	2022	<b>9</b>	က <b>က</b>	0	717.00	0.00	717.00	0.00	0.00	717.00	0.00
RCMPB1_01	Adult Beginner / Adv	2022	10	0	0	0.00	0.00	0.00	0.00	0.00	0.00	0.00

# 22-23 Bottom Line Report - Detail

s Refu	205
Inst Pay Profit/Loss	00.669
Inst Pay	0.00
Misc Amt	0.00
Discount Amount Paid Misc Amt	00.669
Discount	0.00
W'List Total Fees	00.669
W'List	0
Enrolled	3
Max Count	5
Year	2022
Description	Adult Beginner / Adv
Activity	RCMPB1 02

Activity	Description	Year	Max Count	Enrolled	W'List	Total Fees	Discount	Amount Paid	Misc Amt	Inst Pay	Profit/Loss	Refunds
RCMPB1_02 RCMPB1_03	Adult Beginner / Adv Adult Beginner / Adv	2022	200	က လ လ	000	699.00 1,209.50 <b>1,908.50</b>	0.00	699.00 1,209.50 <b>1,908.50</b>	0.00	0.00	699.00 1,209.50 <b>1,908.50</b>	205.00 0.00 <b>205.00</b>
RCMPB2_01 RCMPB2_02 RCMPB2_03	Adult Intermediate Pic Adult Intermediate Pic Adult Intermediate Pic	2022 2022 2022	30 10	0 m 0 m	0000	0.00 952.50 0.00 <b>952.50</b>	0.00	0.00 952.50 0.00 <b>952.50</b>	0.00	0.00	0.00 952.50 0.00 <b>952.50</b>	0.00
RCPBC_01	Fall Pickleball Clinic	2022	24 <b>24</b>	22 <b>23</b>	<b>ω</b>	330.00 330.00	15.00	315.00 <b>315.00</b>	0.00	0.00	315.00 <b>315.00</b>	75.00 <b>75.00</b>
RCPUZZIE_01 RCPUZZIE_02 RCPUZZIE_03 RCPUZZIE_04 RCPUZZIE_05 RCPUZZIE_06	2 person team 4 person team 2 person team 4 person team 2 person team 4 person team	2023 2023 2022 2022 2023 2023	10 32 32 32 42	10 28 10 32 11 123	<b>8</b> %070%0	300.00 840.00 300.00 330.00 900.00 3,630.00	00.00	300.00 840.00 300.00 960.00 330.00 900.00	00000000	000000000000000000000000000000000000000	300.00 840.00 300.00 330.00 3,630.00	60.00 120.00 60.00 0.00 60.00 300.00
RCTPB_01 RCTPB_02 RCTPB_03	Adult Beginner / Adv Adult Beginner / Adv Adult Beginner / Adv	2022 2022 2022	ი ი ი <mark>ი</mark>	ი ი ი <mark>ი</mark>	0 - 0 6	1,107.00 1,130.00 1,230.00 3,467.00	0.00	1,107.00 1,130.00 1,230.00 3,467.00	0.00	0.00	1,107.00 1,130.00 1,230.00 3,467.00	0.00
RCUPDL_01 RCUPDL_02 RCUPDL_03 RCUPDL_03	Pickleball Doubles Le Pickleball Doubles Le Pickleball Doubles Le Pickleball Doubles Le	2022 2022 2021 2021	8 1 1 2 2 4 4 4 4 4 4 4 4 4 4 4 4 4 4 4 4	28 88 88 88	<b>1</b> 0022	1,296.00 1,788.00 0.00 976.00 <b>4,060.00</b>	00.00 00.00 00.00	1,296.00 1,783.00 0.00 976.00 4,055.00	0.00	0.00	1,296.00 1,783.00 0.00 976.00 <b>4,055.00</b>	0.00 0.00 419.00 0.00
RCVS01_01 RCVS01_02 RCVS01_03 RCVS01_03	5-7 Pee Wee Value 5-7 Pee Wee Value 5-7 Pee Wee Value 5-7 Pee Wee Value	2022 2022 2021 2021	6 6 7	0 0 0 <b>2</b>	0 - 0 6 4	594.00 594.00 594.00 594.00 <b>2,376.00</b>	0.00	594.00 594.00 594.00 594.00 594.00	00.00	0.00	594.00 594.00 594.00 594.00 2,376.00	0.00
RCVS02_01 RCVS02_02 RCVS02_03 RCVS02_03	7-9 Beginner Value 7-9 Beginner Value 7-9 Beginner Value 7-9 Beginner Value	2022 2022 2021 2021	12 12 12 48	12 12 13 <b>49</b>	<b>0</b> 0 - 10 <b>0</b>	1,800.00 1,800.00 1,800.00 1,950.00 7,350.00	0.00	1,800.00 1,800.00 1,800.00 1,950.00 7,350.00	0.00	0.00	1,800.00 1,800.00 1,800.00 1,950.00 7,350.00	300.00 0.00 0.00 0.00
RCVS03_01	9-11 Beginner Value	2022	12	7	0	1,500.00	0.00	1,500.00	0.00	0.00	1,500.00	0.00

# 22-23 Bottom Line Report - Detail

CRYSTAL LAKE PARK DISTRICT Activity Bottom Line Report

2022 12	•								
	12	2	1,800.00	0.00	1,800.00	0.00	0.00	1,800.00	0.00
	12	2	1,800.00	0.00	1,800.00	0.00	00.0	1,800.00	0.00
2 12	11	0	1,650.00	00.00	1,650.00	0.00	0.00	1,650.00	300.00
48	46	4	6,750.00	00.0	6,750.00	0.00	0.00	6,750.00	300.00
	6	0	1,350.00	150.00	1,200.00	0.00	0.00	1,200.00	0.00
2 12	12	<b>-</b>	1,800.00	00.00	1,800.00	0.00	0.00	1,800.00	0.00
2021 12	13	0	1,933.00	00.00	1,933.00	0.00	0.00	1,933.00	0.00
2 12	12	2	1,800.00	00.00	1,800.00	0.00	0.00	1,800.00	0.00
48	46	က	6,883.00	150.00	6,733.00	0.00	0.00	6,733.00	0.00
	7	0	1,012.50	0.00	1,012.50	0.00	0.00	1,012.50	0.00
2022 12	4	0	456.82	0.00	456.82	0.00	0.00	456.82	00.009
	2	0	750.00	12.00	738.00	0.00	0.00	738.00	0.00
2 6	9	-	900.00	00.00	900.00	0.00	0.00	900.00	0.00
36	22	-	3,119.32	12.00	3,107.32	0.00	0.00	3,107.32	00'009
	10	0	1,375.00	0.00	1,375.00	0.00	0.00	1,375.00	0.00
	11	0	1,587.50	00.00	1,587.50	0.00	0.00	1,587.50	00.009
	18	თ	2,700.00	0.00	2,700.00	0.00	0.00	2,700.00	0.00
2 12	12	2	1,800.00	00.00	1,800.00	0.00	0.00	1,800.00	0.00
54	51	14	7,462.50	0.00	7,462.50	0.00	0.00	7,462.50	00.009
42601	16290	637 4,70	08,386.64	122,934.04	4,582,353.53	0.00	0.00 4,	- 1	379,345.10
2022 2022 2021 2022	36 12 12 12 12 54 74 601	162	10 0 11 0 18 9 12 5 51 14	10 0 1 1 1 1 1 1 1 1 1 1 1 1 1 1 1 1 1	10 0 1,375.00 0.00 11 0 1,875.00 0.00 18 9 2,700.00 0.00 12 5 1,800.00 0.00 51 14 7,462.50 0.00	10 0 1,375.00 0.00 11 0 1,587.50 0.00 18 9 2,700.00 0.00 12 5 1,800.00 0.00 51 14 7,462.50 0.00	10     0     1,375.00     0.00     1,375.00       11     0     1,587.50     0.00     1,587.50       12     5     1,800.00     0.00     2,700.00       16290     637     4,708,386.64     122,934.04     4,582,353.53	22         1         3,119.32         12.00         3,107.32         0.00           10         0         1,375.00         0.00         1,375.00         0.00           11         0         1,587.50         0.00         1,587.50         0.00           12         5         1,800.00         0.00         1,800.00         0.00           16290         637         4,708,386.64         122,934.04         4,582,353.53         0.00	10         1,375.00         0.00         0.00         1,375.00         0.00         0.00         1,375.00         0.00         0.00         0.00         1,375.00         0.00         0.00         0.00         1,375.00         0.00         0.00         0.00         1,3762.50         0.00         0.00         1,3762.50         0.00         0.00         0.00         1,3762.353.53         0.00         0.00         0.00         0.00         0.00

### Report Summary Totals

Total Sections:	Total Amount Still Due In These Sections:	Average Per Enrollee Income Per Section:	Average Per Enrollee Expense Per Section:

2651 3,099.07 216.53 0.00



Page: 95 of 96



# 22-23 Bottom Line Report - Detail

Activity Bottom Line Report

Report Summary Totals Continued...

CRYSTAL LAKE PARK DISTRICT User: kreckamp Run Date/Time: 01/12/2024 @ 12:32 pm



# 22-23 Bottom Line Report - Detail

Activity Bottom Line Report

### SELECTION CRITERIA

GENERIC REPORT CRITERIA

22-23 Bottom Line Report - Detail VSI - Activity Bottom Line Report Detail

Custom Title:
Output Template:
Output Type:
Preview Report:
PDF:
Print Selection Criteria:
CSV Summary Option:

yes Yes Yes Raw Data

REPORT SPECIFIC CRITERIA
Begin Section Date:
Begin Activity Section:
End Activity Section:
End Section Date:

05/01/2022 - Actual Date|05/01/2022

77777777 04/30/2023 - Actual Date|04/30/2023